

DEPARTMENT OF HEALTH & FAMILY WELFARE

NOVEL CORONA VIRUS (COVID-19)

MEDIA BULLETIN

DATE: 22-02-2021

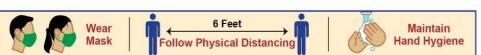
The first case of Novel Corona Virus infection, which has caused a pandemic resulting in catastrophic health implications and human miseries throughout the globe, was detected in state on 08.03.2020. It was a case of international traveler returning to Bengaluru Urban. Since then, the state has relied on 5Ts of tracing, testing, tracking, treatment and technology to tackle COVID-19. A robust surveillance system with elaborate contingency plan is in place for limiting the spread of the disease.

In the fight against COVID-19 pandemic an effective intervention in the form of COVID vaccination has been implemented in Karnataka since January 16th 2021 as per Government of India operational guidelines.

1	Today's Discharges	287
2	Total Discharges	930087
3	New Cases Reported (21.02.2021, 00:00 to 23:59)	317
4	Total Active Cases	6061
5	New Covid Deaths	5
6	Total Covid Deaths	12299
7	Total Positive Cases	948466
8	Admitted in ICU (among total active cases)	128
9	Positivity rate for the day (21.02.2021, 00:00 to 23:59)	0.69%
10	Case fatality rate (CFR) for the day (21.02.2021, 00:00 to 23:59)	1.57%

	Particulars	Today's	Cumulative
Α	Total Passengers screened at Air ports	1878*	312020
В	UK passengers arrived from 25-11- 2020 to till date	269	11933

^{*}Date: From 20-02-2021 to 21-02-2021.



COVID-19 Vaccination coverage report as on 22.02.2021 (5:30 PM)

	Day 38 (till 5:30 PM)	Cumulative (16.01.2021 to 22.02.2021)
Sessions Planned	1877	19363
Sessions held	1867	19178
Total target (HCW + FLW)	65229	1106889
Total Achieved (HCW+FLW)	27645	686311
% Coverage	42	62
Severe AEFIs	0	2
Serious AEFIs	0	20

Note:

1. Cumulative target includes number of HCWs 1st dose, 2nd dose and FLWs 1st dose

LABORATORY DATA

Test done details				
Date	Rapid Antigen Detection Test	RT PCR & Other methods	Total Test	
Today	1855	44013	45868	
Cumulative Total (For 2021- till today)	275594	3908836	4184430	
Cumulative Total (for year 2020)	3726803	10469262	14196065	
Cumulative Total (Tilldate)	4002397	14378098	18380495	

UK Passengers Test done details till today							
UK returnees positive for RT-PCR	63						
Primary contacts positive for RT-PCR	26						
UK strain positive	25						

^{*}Data received from SSU.

Programmatic Updates

Mental Health Counselling Data (held on 21.02.2021)

No of patients counselled	Cumulative No of patients counselled					
179	968422					

01	Additional Chief Secretary, Health & Family Welfare Department, GOK, has issued circular, regarding,
	conducting RT-PCR for International returnees to Karnataka in order to minimize the risk of importation of
	mutant strains of COVID-19 as recommended by State COVID-19 Technical Advisory Committee (TAC).
	No.HFW 41 CGM 2021, Dated: 20-02-2021.
02	Additional Chief Secretary to Govt., Department of Health & Family Welfare has issued circular, directed by
	Govt. of India regarding, revised guidelines for International returnees to Karnataka along with certain
	additional measures to be enforced in the State as per the State COVID-19 Technical Advisory Committee
	(TAC) recommendation.
	No.HFW 59 ACS 2021, Dated: 20-02-2021.
03	Commissioner Health & Family Welfare Services, Bengaluru has issued a circular, regarding Covid-19,
	Guidelines on preventive measures for catering services & food handlers in Hotels, Restaurants, Resorts &
	Dabhas to contain spread of Covid-19.
	No.NVBDCP/EST 7C/COVID 19/2020-21, Date: 19-02-2021.
04	Karnataka has operationalised State Control Room & District Control Room for real time monitoring, address
	COWIN portal issues, AEFI queries and media scanning.
05	"Corona Watch" Mobile AP-P- can be downloaded from https://covid19.karnataka.gov. in In this app you can see
	the spots visited by Positive Patients up to 14 days Prior to testing Positive. Also, it shows the nearest First
	Respondent Hospitals and Helpline numbers.
06	During the COVID-19 lockdown period, for assisting public on fever, cold, cough & respiratory
	Problems a unique helpline Number 14410 called "Apthamitra" has been started by Government of
	Karnataka. 210 lines have been reserved for receiving calls of COVID-19. On 21.02.2021, 4425 calls have
	been received.
07	To know the Result of the Covid test using SRF ID, please log-on to the following link-
	https://www.covidwar.karnataka.gov.in/service1

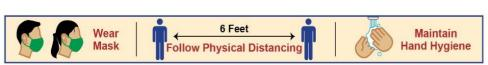
Appeal to Public: Any person who has returned from COVID-19 affected Country or has been in personal contact with such person must remain in Home Isolation for 14 days from arrival in India irrespective of having any symptoms or not. Also, should self-notify to nearest Government Hospital or free call "Aptamitra" Helpline 14410. Maintain Personal hygiene, use tissue Paper/handkerchief while coughing or sneezing, frequently wash hands with soap and water or use hand sanitizer and avoid attending mass social gatherings.

All the Guidelines and Advisories are available at State Health and Family Welfare Department Website:

https://karunadu.karnataka.gov.in/hfw/kannada/Pages/covid-19.aspx

Govt. of Karnataka Official COVID-19 Information Website:

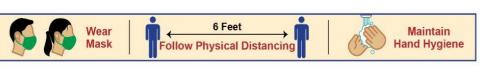
http://covid19.karnataka.gov.in



COVID-19 Vaccination Program Information:

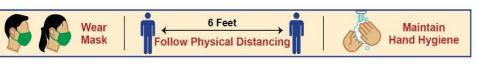
	[District	wise HC	Ws an	d FLWs co	verage					
		Cumulative as on 22.02.2021 5:30 PM									
S.No.	District	Total HCWs target	Cumulative Achieveme nt HCWs 1st dose	% coverage of 1st dose	Cumulative Achievement HCWs 2nd dose	Total FLWs target	Cumulative Achievement FLWs 1st dose	% coverage			
1	Bagalkot	19419	9058	47	2712	6,994	1,857	27			
2	Ballari	20446	12961	63	4942	9,248	5,107	55			
3	Belagavi	46982	29323	62	11380	16,540	8,653	52			
4	Bengaluru Rural	9485	6152	65	2266	8,510	3,836	45			
5	Bengaluru Urban	282681	102416	36	13026	71,846	18,990	26			
6	Bidar	10180	6604	65	2112	5,272	3,095	59			
7	Chamarajanagar	6409	4498	70	1167	3,775	1248	33			
8	Chikballapur	9058	7133	79	4163	5,236	2,930	56			
9	Chikkamagaluru	10609	7471	70	2622	5,446	4,118	76			
10	Chitradurga	16265	10158	62	6360	6,197	3,231	52			
11	Dakshin Kannad	56632	29026	51	5304	8,571	4,219	49			
12	Davangere	22162	10087	46	4005	7,133	2,557	36			
13	Dharwad	28750	14217	49	4695	7,102	4,024	57			
14	Gadag	8935	6355	71	2188	4,508	3,832	85			
15	Hassan	18705	11750	63	3433	9,276	3,595	39			
16	Haveri	8702	5450	63	2196	5,948	2,164	36			
17	Kalaburagi	24120	12571	52	3703	8,812	3,006	34			
18	Kodagu	6974	4578	66	2682	3,108	1,435	46			
19	Kolar	15647	9199	59	3794	6,183	3,612	58			
20	Koppal	11794	6655	56	1426	7,530	2,972	39			
21	Mandya	15507	11130	72	4929	8,067	3,754	47			
22	Mysuru	40086	23806	59	6185	17,135	6,097	36			
23	Raichur	15786	10217	65	4235	5,898	2,527	43			
24	Ramanagara	8737	6243	71	3471	4,423	2,697	61			
25	Shivamogga	23300	13717	59	4098	8,053	4,007	50			
26	Tumakuru	21084	16398	78	11409	11,129	8,036	72			
27	Udupi	25789	16014	62	3368	4,237	3,105	73			
28	Uttara Kannada	15380	11447	74	5322	5,684	4,009	71			
29	Vijayapura	16101	9553	59	3231	8,795	5,768	66			
30	Yadgir	6214	4011	65	1615	4,294	1,593	37			
	Total	821939	428198	52	132039	2,84,950	1,26,074	44			

Note: No severe/serious AEFI reported across the state



	Districtwise Abstract of COVID-19**											
SI. No	District Name	Today's Positives	Total Positives	Today's Discharges	Total Discharges	Total Active Cases	Today's Reported Covid Deaths	Total Covid Deaths	Death due to Non-Covid reasons			
1	Bagalakote	1	13775	0	13628	11	0	136	0			
2	Ballari	4	39221	2	38594	30	0	597	0			
3	Belagavi	0	26860	6	26442	76	0	342	0			
4	Bengaluru Rural	1	18794	5	18572	62	0	160	0			
5	Bengaluru Urban	181	403943	109	395104	4384	3	4454	1			
6	Bidar	4	7510	6	7306	28	0	172	4			
7	Chamarajanagara	0	6961	2	6821	9	0	120	11			
8	Chikkaballapura	7	13715	5	13577	20	0	117	1			
9	Chikkamagaluru	1	14012	4	13845	28	0	139	0			
10	Chitradurga	9	14884	2	14736	79	0	69	0			
11	Dakshina Kannada	10	34324	20	33374	210	0	738	2			
12	Davanagere	2	22428	5	22125	39	0	264	0			
13	Dharwada	7	22309	6	21651	41	1	617	0			
14	Gadag	0	11011	1	10862	8	0	141	0			
15	Hassana	4	28686	10	28215	76	0	395	0			
16	Haveri	1	11016	1	10817	9	0	190	0			
17	Kalaburagi	4	21916	12	21446	141	0	329	0			
18	Kodagu	3	6129	2	6017	39	0	73	0			
19	Kolara	4	10096	4	9875	44	0	177	0			
20	Koppala	0	13939	0	13656	4	0	279	0			
21	Mandya	4	19772	12	19590	31	0	151	0			
22	Mysuru	29	53941	34	52753	159	0	1029	0			
23	Raichuru	0	14295	1	14120	17	0	158	0			
24	Ramanagara	0	7428	1	7345	6	0	77	0			
25	Shivamogga	5	22457	2	22040	68	0	349	0			
26	Tumakuru	17	25590	15	24898	303	1	389	0			
27	Udupi	14	23538	12	23297	52	0	189	0			
28	Uttara Kannada	0	14689	3	14472	39	0	178	0			
29	Vijayapura	5	14508	5	14262	40	0	206	0			
30	Yadagiri	0	10683	0	10614	8	0	61	0			
31	Others*	0	36	0	33	0	0	3	0			
	Total	317	948466	287	930087	6061	5	12299	19			

^{*}Others include Cases of other States and International Quarantined Passengers.



Annexure – I

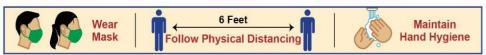
To	day's Dischar	'ges										
SI.	District Name	Total	Patient	Numbe	r*							
No		. • • • •										
1	Bagalakote	0	0									
2	Ballari	2	954380	958755								
3	Belagavi	6	958814	958902	958903	959033	959034	959035				
4	Bengaluru Rural	5	958009	958010	958344	958511	958512					
								055007	055040	05.60.40	057077	057000
5	Bengaluru Urban	109	948677							956049		
										958157		
										958402		
										958617		
										958792		
										958828		
										958920		
										958973		
										959043		
										959115		
										959174		
	D'.l.	-	057550						960363	960364	961914	962294
6	Bidar	6	95/559	958897	958899	960583	962315	962316				
7	Chamarajanagara	2	960166	960151								
8	Chikkaballapura	5	960986	961060	961062	961061	961782					
9	Chikkamagaluru	4	959557	959946	959947	959948						
10	Chitradurga	2	961675	962065								
11	Dakshina Kannada	20	956394							958804 958924		
				958761	330047	330073	330074	330073	336630	330324	330323	939020
12	Davanagere	5	959135		959391	959489	959490					
13	Dharwada	6	958700	958851	959392	959448	960129	960133				
14	Gadag	1	960049									
15	Hassana	10	958891	958892	958893	959070	959071	959072	959073	959074	959099	959220
16	Haveri	1	959394									
17	Kalaburagi	12	955131	956888 958978		958541	958542	958462	958810	958877	958927	958928
18	Kodagu	2	960795									
19	Kolara	4	961567		961946	961617						
20		0	0	301377	331340	301017						
	Koppala	-	-	050133	050200	050503	050504	OFOCOL	OFOCOC	050507	050500	050500
21	Mandya	12		960085	960086					959587		
22	Mysuru	34	958131							959024		
										959564		
										959868	959869	959870
				959871	959958	959959	959960	959964	959993			
23	Raichuru	1	958390									
24	Ramanagara	1	959456									
25	Shivamogga	2	958982	959107								
	23											





26	Tumakuru	15	955267 955290 955292 955331 955370 955625 955626 955778 955814 955850
			955851 955852 955904 955905 955293
27	Udupi	12	960461 960580 960661 960662 960663 960664 960665 960666 960667 960729
			960730 960759
28	Uttara Kannada	3	958338 960467 961619
29	Vijayapura	5	957595 958471 958505 959527 960000
30	Yadagiri	0	0
Tota	Total		
10141		287	

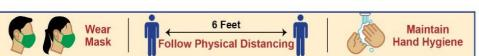
^{*} Patient numbers are State P Code.



Annexure - 2

	Today's Reported COVID-19 Deaths: 05													
SI. No	District	State P No.	Age in Years	Sex	Descr iption	Symptoms	Co- Morbidit ies	DOA	DOD	Place of Death				
1	Bengaluru Urban*	949570	73	М	ILI	Fever	DM, HTN	25-01-2021	01-02-2021	Private Hospital				
2	Tumakuru*	955291	49	М	SARI	Fever, Cough, Breathlessness	DM	05-02-2021	07-02-2021	Designated Hospital				
3	Bengaluru Urban*	957841	65	М	SARI	Breathlessness	DM, HTN	08-02-2021	11-02-2021	Private Hospital				
4	Bengaluru Urban	958651	67	М	ILI	Fever	DM, HTN	10-02-2021	18-02-2021	Private Hospital				
5	Dharwada	959811	65	М	SARI	Fever, Cough, Breathlessness	AKI, Hepatitis	12-02-2021	13-02-2021	Private Hospital				

^{*}Data reconciled with Districts.



Annexure – 3

ICU Details		
Sl.No.	Districts	Total
1	Bagalakote	1
2	Ballari	0
3	Belagavi	6
4	Bengaluru Rural	3
5	Bengaluru Urban	60
6	Bidar	4
7	Chamarajanagara	0
8	Chikkaballapura	0
9	Chikkamagaluru	0
10	Chitradurga	0
11	Dakshina Kannada	1
12	Davanagere	4
13	Dharwada	4
14	Gadag	3
15	Hassana	5
16	Haveri	0
17	Kalaburagi	9
18	Kodagu	2
19	Kolara	3
20	Koppala	1
21	Mandya	1
22	Mysuru	4
23	Raichuru	0
24	Ramanagara	0
25	Shivamogga	3
26	Tumakuru	7
27	Udupi	3
28	Uttara Kannada	1
29	Vijayapura	3
30	Yadagiri	0
Total		128



