

#### **DEPARTMENT OF HEALTH & FAMILY WELFARE**

# COVID-19 MEDIA BULLETIN

DATE: 12-04-2022

The first case of Corona Virus infection, which has caused a pandemic resulting in catastrophic health implications and human miseries throughout the globe, was detected in state on 08.03.2020. It was a case of international traveler returning to Bengaluru Urban.

A robust surveillance system with elaborate contingency plan is in place for limiting the spread of the disease.

In the fight against COVID-19 pandemic an effective intervention in the form of COVID vaccination has been implemented in Karnataka since January 16<sup>th</sup> 2021 as per Government of India operational guidelines.

The state is addressing the ongoing challenge of COVID 19 through the 5 pillars of Management i.e., "Test- Track- Treat- Vaccinate and Adherence to COVID Appropriate Behaviour".

1	Today's Discharges	86
2	Total Discharges	3904577
3	Today's Tests Conducted	8332
4	Total Tests Conducted	65714448
5	Today's New Cases Reported(11.04.2022, 00:00 to 23:59)	48
6	Total Active Cases	1408
7	Today's Deaths Reported	0
8	Total Covid Deaths	40057
9	Total Positive Cases	3946084
10	Positivity Rate for the day (11.04.2022, 00:00 to 23:59)	0.57%
11	*Weekly Total Positivity Rate	0.54%
12	Case Fatality Rate (CFR) for the day (11.04.2022, 00:00 to 23:59)	0.00
13	*Weekly Case Fatality Rate	0.61%

<sup>\*</sup>From 06-04-2022 to 12-04.2022

	Particulars	Today's	Cumulative
Α	Total Passengers screened at Air ports	2470*	802739

\*Date: 11-04.2022










COVID-19 Vaccination coverage report as on 12.04.2022 (4:00 PM) Source: CoWIN Portal district wise report								
	Day 451 (till 4:00 PM)	Cumulative (16.01.2021 to 12.04.2022)						
Achievement of HCW 1st dose	1	765757						
Achievement of HCW 2nd dose	26	756077						
Achievement of HCW Precaution Dose	777	353610						
Achievement of FLW 1st dose	2	944906						
Achievement of FLW 2nd dose	22	939275						
Achievement of FLW Precaution Dose	976	183813						
Achievement of 12-14 years 1st dose	16129	1438976						
Achievement of 15-17 years 1st dose	2839	2516476						
Achievement of 15-17 years 2nd dose	3940	2063689						
Achievement of 18-44 years 1st dose	997	29219899						
Achievement of 18-44 years 2nd dose	15941	27601854						
Achievement of 18-44 years Precaution Dose	423	1198						
Achievement of 45-59yrs 1st dose	113	11570588						
Achievement of 45-59yrs 2nd dose	3840	11305139						
Achievement of 45-59 years Precaution Dose	954	2970						
Achievement of above 60 years 1st dose	113	7299599						
Achievement of above 60 years 2nd dose	2554	7153377						
Achievement of 18+ years Precaution Dose	1195	2218						
Achievement of 60+ years Precaution Dose	8221	920743						
Achievement of > 45 years 1st dose	226	18870187						
Achievement of > 45 years 2nd dose	6394	18458516						
Total 1st dose administered	20194	53756201						
Total 2nd dose administered	26323	49819411						
Total Precaution Doses administered	12546	1464552						
Total Achievement	57868	105037946						
Severe AEFIs	0	2						
Serious AEFIs	0	23						

# **LABORATORY DATA**

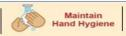
est done details			
Date	Rapid Antigen Detection Test	RT PCR & Other methods	Total Test
Today	3333	4999	8332
Cumulative Total (For 2022- till today)	2076310	7050716	9127026
Cumulative Total (For year 2021)	6954678	35436679	42391357
Cumulative Total (for year 2020)	3726803	10469262	14196065
Cumulative Total (Tilldate)	12757791	52956657	65714448

Genome Sequencing COVID -19 Variants identified									
		Report R			Percentage Contribution from 1.1.2022 till date				
SI. No.	VoC/VoI	Till 31.12.2021	From 01.01.2022 till date	Total					
1	Alpha	156	-	156					
2	Beta	8	-	8					
3	Delta & its Sublineages	4027	593	4620	13.3%				
4	Others (ETA/kappa/pango)	184	147	331	3.3%				
5	Omicron	66	3709	3775	83.4%				
5a	i. BA1.1.529	62	885	947	23.9%				
5b	ii. BA1	4	95	99	2.6%				
5c	iii. BA2	-	2729	2729	73.6%				
	Total	4441	4449	8890					

<sup>\*</sup>Data received from SSU.









### **Programmatic Updates**

#### Mental Health Counselling Data(held on11.04.2022)

No of patients counselled	Cumulative No of patients counselled
16	2750515

**Home Isolation Monitoring in Karnataka** DATE: 11-04-2022









NO. OF SMS 324 Cumulative-5,758,704



- Manual calls are made to patients in Home Isolation on the 1st day and the 8th day.
- Additional manual calls are made on the 4th day for all vulnerable patients.

  Automated IVRS calls are pushed to all patients in Home Isolation for the rest of the days.
- SMSes are pushed during onboarding and IVRS calls. 'Patients in HI' (BBMP, Bangalore Urban and 12 Districts in Karnataka)

1	Karnataka has operationalised State Control Room & District Control Room for real time monitoring, address
	COWIN portal issues, AEFI queries and media scanning.
02	"Corona Watch" Mobile AP-P- can be downloaded from <a href="https://covid19.karnataka.gov.">https://covid19.karnataka.gov.</a> inIn this app you can
	see the spots visited by Positive Patients up to 14 days Prior to testing Positive. Also, it shows the nearest
	First Respondent Hospitals and Helpline numbers.
03	During the COVID-19 lockdown period, for assisting public on fever, cold, cough & respiratory
	Problems a unique helpline Number 14410 called "Apthamitra" has been started by Government of
	Karnataka. 210 lines have been reserved for receiving calls of COVID-19.
04	To know the Result of the Covid test using SRF ID, please followthe link-
	https://www.covidwar.karnataka.gov.in/service1

Appeal to Public: Any individual who has been in personal contact with COVID-19 infected person must remain in Home Isolation irrespective of having any symptoms or not. Also, should self-notify if symptomatic to nearest Government Hospital or free call "Aptamitra" Helpline 14410. Follow COVID appropriate behavior such as maintain personal hygiene, wear mask covering both nose and mouth, use tissue paper/handkerchief while coughing or sneezing, frequently wash hands with soap and water or use hand sanitizer, maintain social distance and avoid attending mass social gatherings etc.,

> Let us fight COVID-19 together

All the Guidelines and Advisories are available at State Health and Family Welfare Department Website: https://karunadu.karnataka.gov.in/hfw/kannada/Pages/covid-19.aspx


Govt. of Karnataka Official COVID-19 Information Website:

http://covid19.karnataka.gov.in



Date: 12-04-2022





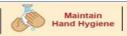


## **COVID-19 Vaccination Program Information:**

								1-0	491.4						coverage			-10						
	District	Achievement Health		are Worker	Achievement Front Line Worker			Achieveme		Achieveme			ource: Di		Achievement of more than 45 to c80 years		oWIN Port		of 45+ years	Achievement of 60+ years		Total Ach	ievement	
SI.No.		1st Dose	2nd Dose	Precontion Dose	1st Dose	2nd Dose	Pretaution Dose	1st Dose	2nd Dose	1st Dose	2nd Dose	1st Dose	2nd Dose	Precaution Dose	Precaution Dose	1st Dose	2nd Dose	1st Dose	2nd Dose	Precaution Dose	1st Dose	2nd Dose	Precaution Dose	Total Doses Administered
1	ВВМР	210269	205985	63853	381735	372041	49385	104369	0	332087	269075	5722756	5408609	1067	2613	978139	938397	2670285	2569546	242930	9421501	8825256	359848	18606605
2	Belagavi	44494	44713	27762	69029	68908	12896	125820	0	218000	175418	2085136	2063149	1	28	577871	581294	1435090	1444251	61867	3978569	3796439	102554	7877562
3	Mysore	40313	40449	18134	35971	36245	7009	60057	0	108739	82029	1381374	1290977	26	137	406438	401166	1032782	1015032	49652	2659236	2464732	74958	5198926
4	Bellary	22128	22334	11661	21473	21254	4226	76356	0	123568	97001	1292639	1221122	0	0	253567	251699	746634	738371	23222	2282798	2100082	39109	4421989
5	Tumkur	22902	22689	12304	20591	21609	5334	52016	0	94630	78857	1071452	1001341	0	1	368078	358054	912551	885385	28376	2174142	2009881	46015	4230038
6	Kalaburgi	23695	23882	9504	25937	25895	4477	49684	0	108936	92382	1152845	1120494	1	5	236548	240254	657115	662137	15528	2018212	1924790	29515	3972517
1	Vijayapura	16684	16933	8281	27526	27455	6170	88683	0	100415	86981	1032988	990363	0	0	236458	236080	639322	634710	14484	1905618	1736442	28935	3670995
8	Dakshina Kannada	50234	48010	21735	14126	14340	4901	51185	0	93428	84664	943000	878179	22	60	275799	261272	706555	673394	28780	1858528	1698587	55498	3612613
9	Dharwad	22136	22104	10952	18270	18570	4676	46907	0	80584	64997	897087	827398	0	9	226115	220690	565443	548565	28516	1630427	1481634	44153	3156214
101	Bagalkot	18101	18269	7666	26185	26081	4047	57102	0	88145	64330	838670	768937	0	0	189487	183831	537515	517524	12285	1565718	1395141	23998	2984857
11	Hassan	17477	17645	9433	18256	18658	4602	41036	0	58170	50939	729251	700611	0	0	258125	256214	608296	603264	31409	1472486	1391117	45444	2909047
12	Mandya	15326	15525	9343	14429	14922	3671	37858	0	59488	53737	690175	659592	0	0	263690	264117	632739	631960	32577	1450015	1375736	45591	2871342
13	Raichur	14911	15041	7541	11461	11698	1950	62391	0	78670	63709	867786	800877	0	0	162550	158454	463440	449295	11172	1498659	1340620	20663	2859942
14	Bangalore Urban	35021	28972	14000	28818	27803	11247	23777	0	58187	47500	940279	819537	81	85	132700	114909	386738	338751	24267	1472820	1262563	49680	2785063
15	Shimoga	23154	22696	9163	18171	17949	3573	41520	0	70654	61945	724504	652168	0	7	207531	200916	553394	534409	21154	1431397	1289167	33897	2754461
18	Bidar	13585	13803	7690	22552	22797	7103	63884	0	73229	65030	736659	701436	0	0	194638	194804	486893	482453	18084	1396802	1285519	32877	2715198
17	Chitradurga	13582	13849	9176	29888	29306	4647	41016	0	71054	54226	690596	635743	0	0	203201	198949	533829	519481	19511	1379965	1252605	33334	2665904
18	Kolar	14817	15081	9013	17412	17959	4966	40463	0	75338	60057	717959	716884	0	0	174865	179224	451170	459604	28254	1317159	1269585	42233	2628977
19	Davanagere	15924	15769	8654	15900	15973	3143	34147	0	58893	45324	694573	631653	0	0	195152	188728	518223	500764	17445	1337660	1209483	29242	2576385
20	Haveri	9733	9857	5130	9046	9347	2274	43116	0	64641	61681	724921	697874	0	0	179877	180876	459840	459222	11045	1311297	1237981	18449	2567727
21	Uttar Kannada	15447	15430	11386	11050	11231	4719	33106	0	56642	49895	573623	534716	0	0	197037	191173	472154	458959	21200	1162022	1070231	37305	2269558
22	Udupi	24288	24315	13698	7315	7553	3135	28841	0	48802	46703	509275	495231	0	14	203970	197840	462948	451713	42461	1081469	1025515	59308	2166292
23	Koppal	10208	10296	4566	12240	12495	3244	40877	0	62078	53196	820854	568693	0	0	141656	138901	354346	346910	21195	1100403	991590	29005	2120998
24	Chikkaballapur	9705	9879	6633	10754	11007	2310	28496	0	52184	42529	544167	513292	0	0	167280	165697	416832	410116	18452	1062138	986823	27395	2076356
25	Gadag	10355	10497	7044	8973	9218	3939	28353	0	58074	55142	486282	475989	0	0	120790	122241	313056	316121	22649	905093	866967	33632	1805692
26	Bangalore Rural	11335	11552	5550	17537	18354	5302	25600	0	40335	34158	508524	524908	0	0	112100	106386	296084	285800	11821	899415	874772	22673	1796860
27	Yadgir	6244	6366	3537	17741	17210	1367	27654	0	51053	31215	526257	472391	0	0	110050	106750	289560	281945	6556	918509	809127	11460	1739096
28	Ramanagara	9251	9548	5222	12871	13196	3304	23322	0	36827	30190	447934	415215	0	0	152063	149333	356929	349211	14559	887134	817360	23085	1727579
29	Chikamagalur	10123	10197	6398	7866	8162	2693	26362	0	38590	33542	421840	393828	0	9	152000	145698	378528	364053	17695	883109	809782	26795	1719686
30	Chamarajanagar	7983	8075	4292	6995	7166	1567	21979	0	31125	27032	426674	400374	0	0	145355	143643	350881	345943	9261	845637	788590	15120	1649347
31	Kodagu	6332	6316	4289	4788	4873	1936	12999	0	23910	20205	220219	220273	0	2	78469	75787	180015	179627	14336	448263	431294	20563	900120
	Total	765757	756077	353610	944906	939275	183813	1438976	0	2516476	2063689	29219899	27601854	1198	2970	7299599	7153377	18870187	18458516	920743	53756201	49819411	1462334	105037946





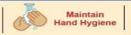




#### **Districtwise Abstract of COVID-19** Death Today's Total Total due to SI. Today's Total Today's Total Reported **District Name** Active Covid Non-No **Positives** Covid **Discharges Positives Discharges Deaths** Cases Covid Deaths reasons# **Bagalakote** Ballari Belagavi Bengaluru Rural Bengaluru Urban Bidar Chamarajanagara Chikkaballapura Chikkamagaluru Chitradurga Dakshina Kannada Davanagere Dharwada Gadag Hassana Haveri Kalaburagi Kodagu Kolara Koppala Mandya Mysuru Raichuru Ramanagara Shivamogga Tumakuru Udupi Uttara Kannada Vijayapura Yadagiri Others\* **Total**









<sup>\*</sup>Others include Cases of other States and International Quarantined Passengers. #Cumulative total of Non COVID deaths reported till today.

# Annexure - 1

	Today's Discharges								
SI.No	District Name	Total	Patient Number*						
1	Bagalakote	0	0						
2	Ballari	0	0						
3	Belagavi	1	3996316						
4	Bengaluru Rural	1	3996206						
5	Bengaluru Urban	74	3996454 3996455 3996456 3996461 3996462 3996463 3996464 3996465 3996466 3996467 3996468 3996469 3996470 3996474 3996475 3996476 3996477 3996478 3996480 3996481 3996482 3996483 3996484 3996488 3996488 3996494 3996495 3996460 3996489 3996490 3996491 3996492 3996493 3244567 3996763 3244587 3245330 3247805 3247839 3249209 3249226 3250922 3250925 3253433 3253443 3253506 3253561 3253593 3256496 3256528 3256551 3256570 3256581 3256583 3259375 3259480 3259487 3259510 3259526 3259547 3259554 3261432 3261439 3261459 3277144 3280629 3281192 3281202 3281222 3282167 3289436 3289655 3996740 3996751						
6	Bidar	0	0						
7	Chamarajanagara	0	0						
8	Chikkaballapura	0	0						
9	Chikkamagaluru	0	0						
10	Chitradurga	1	3996517						
11	Dakshina	2	3996428 3996457						
40	Kannada	2	2000204 2000424						
12	Davanagere Dharwada	2	3996204 3996434 3996522						
14	Gadag	0	0						
15	Hassana	0	0						
16	Haveri	0	0						
17	Kalaburagi	1	3995904						
18	Kodagu	0	0						
19	Kolara	0	0						
20	Koppala	0	0						
21	Mandya	0	0						
22	Mysuru	0	0						
23	Raichuru	0	0						
24	Ramanagara	0	0						
25	Shivamogga	2	3992901 3992911						
26	Tumakuru	0	0						
27	Udupi	1	3996496						
28	Uttara Kannada	0	0						
29	Vijayapura	0	0						
30	Yadagiri	0	0						
	Total	86							

<sup>\*</sup> Patient numbers are State P Code

#### Annexure - 2

Date: 12-04-2022

No COVID-19 Death reported today.





