

#### **DEPARTMENT OF HEALTH & FAMILY WELFARE**

# COVID-19 MEDIA BULLETIN

DATE: 14-04-2022

The first case of Corona Virus infection, which has caused a pandemic resulting in catastrophic health implications and human miseries throughout the globe, was detected in state on 08.03.2020. It was a case of international traveler returning to Bengaluru Urban.

A robust surveillance system with elaborate contingency plan is in place for limiting the spread of the disease.

In the fight against COVID-19 pandemic an effective intervention in the form of COVID vaccination has been implemented in Karnataka since January 16<sup>th</sup> 2021 as per Government of India operational guidelines.

The state is addressing the ongoing challenge of COVID 19 through the 5 pillars of Management i.e., "Test-Track-Treat-Vaccinate and Adherence to COVID Appropriate Behaviour".

		1					
1	Today's Discharges	54					
2	Total Discharges						
3	Today's Tests Conducted	10119					
4	Total Tests Conducted	65734990					
5	Today's New Cases Reported(13.04.2022, 00:00 to 23:59)	45					
6	Total Active Cases	1429					
7	Today's Deaths Reported	0					
8	Total Covid Deaths	40057					
9	Total Positive Cases	3946221					
10	Positivity Rate for the day (13.04.2022, 00:00 to 23:59)	0.44%					
11	*Weekly Total Positivity Rate	0.56%					
12	Case Fatality Rate (CFR) for the day (13.04.2022, 00:00 to 23:59)	0.00					
13	*Weekly Case Fatality Rate	0.18%					

**<sup>\*</sup>From** 08-04-2022 to 14-04.2022

	Particulars	Today's	Cumulative
Α	Total Passengers screened at Air ports	2984*	807613

\*Date: 13-04.2022









COVID-19 Vaccination coverage report as on 14.04.2022 (3:30 PM) Source: CoWIN Portal district wise report									
	Day 453(till 3:30 PM)	Cumulative (16.01.2021 to 14.04.2022)							
Achievement of HCW 1st dose	2	765768							
Achievement of HCW 2nd dose	5	756173							
Achievement of HCW Precaution Dose	285	355039							
Achievement of FLW 1st dose	11	944921							
Achievement of FLW 2nd dose	11	939362							
Achievement of FLW Precaution Dose	420	186445							
Achievement of 12-14 years 1st dose	4005	1471101							
Achievement of 12-14 years 2nd dose	269	302							
Achievement of 15-17 years 1st dose	427	2522132							
Achievement of 15-17 years 2nd dose	1843	2079213							
Achievement of 18-44 years 1st dose	381	29222044							
Achievement of 18-44 years 2nd dose	7100	27650959							
Achievement of 44-59yrs 1st dose	42	11570953							
Achievement of 44-59yrs 2nd dose	1503	11316733							
Achievement of above 60 years 1st dose	29	7299867							
Achievement of above 60 years 2nd dose	873	7160232							
Achievement of 18+ years Precaution Dose	1664	8041							
Achievement of 60+ years Precaution Dose	2968	941536							
Achievement of > 45 years 1st dose	71	18870820							
Achievement of > 45 years 2nd dose	2376	18476965							
Total 1st dose administered	4897	53796786							
Total 2nd dose administered	11604	49902974							
Total Precaution Doses administered	7001	1499102							
Total Achievement	21838	105190821							
Severe AEFIs	0	2							
Serious AEFIs	0	23							

# **LABORATORY DATA**

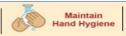
Test done details			
Date	Rapid Antigen Detection Test	RT PCR & Other methods	Total Test
Today	2580	7539	10119
Cumulative Total (For 2022- till today)	2081607	7065961	9147568
Cumulative Total (For year 2021)	6954678	35436679	42391357
Cumulative Total (for year 2020)	3726803	10469262	14196065
Cumulative Total (Tilldate)	12763088	52971902	65734990

	Genome Sequencing COVID -19 Variants identified									
		Report R	eceived		Percentage					
SI. No.	VoC/VoI	Till 31.12.2021	From 01.01.2022 till date	Total	from 1.1.2022 till date					
1	Alpha	156	-	156						
2	Beta	8	-	8						
3	Delta & its Sublineages	4027	593	4620	13.3%					
4	Others (ETA/kappa/pango)	184	147	331	3.3%					
5	Omicron	66	3709	3775	83.4%					
5a	i. BA1.1.529	62	885	947	23.9%					
5b	ii. BA1	4	95	99	2.6%					
5c	iii. BA2	-	2729	2729	73.6%					
	Total	4441	4449	8890						

<sup>\*</sup>Data received from SSU.









### **Programmatic Updates**

#### Mental Health Counselling Data (held on13.04.2022)

No of patients counselled	<b>Cumulative No of patients counselled</b>
19	2750555

**Home Isolation Monitoring in Karnataka** DATE: 13-04-2022



PATIENTS IN HI 222



NO. OF IVRS CALLS 362 Cumulative 21.911.133

NO. OF SMS 662 Cumulative-5.759.847



- Manual calls are made to patients in Home Isolation on the 1st day and the 8th day.
- Additional manual calls are made on the 4th day for all vulnerable patients.
- Automated IVRS calls are pushed to all patients in Home Isolation for the rest of the days.
- SMSes are pushed during onboarding and IVRS calls. 'Patients in HI' (BBMP, Bangalore Urban and 12 Districts in Karnataka)

1	Karnataka has operationalised State Control Room & District Control Room for real time monitoring, address
	COWIN portal issues, AEFI queries and media scanning.
02	"Corona Watch" Mobile AP-P- can be downloaded from https://covid19.karnataka.gov.inIn this app you can
	see the spots visited by Positive Patients up to 14 days Prior to testing Positive. Also, it shows the nearest
	First Respondent Hospitals and Helpline numbers.
03	During the COVID-19 lockdown period, for assisting public on fever, cold, cough & respiratory
	Problems a unique helpline Number 14410 called "Apthamitra" has been started by Government of
	Karnataka. 210 lines have been reserved for receiving calls of COVID-19.
04	To know the Result of the Covid test using SRF ID, please followthe link-
	https://www.covidwar.karnataka.gov.in/service1

Appeal to Public: Any individual who has been in personal contact with COVID-19 infected person must remain in Home Isolation irrespective of having any symptoms or not. Also, should self-notify if symptomatic to nearest Government Hospital or free call "Aptamitra" Helpline 14410. Follow COVID appropriate behavior such as maintain personal hygiene, wear mask covering both nose and mouth, use tissue paper/handkerchief while coughing or sneezing, frequently wash hands with soap and water or use hand sanitizer, maintain social distance and avoid attending mass social gatherings etc.,

> Let us fight COVID-19 together

All the Guidelines and Advisories are available at State Health and Family Welfare Department Website:

https://karunadu.karnataka.gov.in/hfw/kannada/Pages/covid-19.aspx


Govt. of Karnataka Official COVID-19 Information Website:

http://covid19.karnataka.gov.in



Date: 14-04-2022







# **COVID-19 Vaccination Program Information:**

	District wise COVID-19 vaccination coverage  Cumulative till 14.04.2022, 3:30 PM (Source: District wise coverage in CoWIN Portal)																				
					Cun	nulativ	e till 1							verage ii	1 CoWIN						
	District	District Achievement Health Care Worker Achievement		ent Front Li	ne Worker	Achieveme ye:		Achievemo ye	ent of 15-17 ars		ent of 18-44 ears	Achievement	of 45+ years	Achievement of 18+ years	Achievement of 60+ years		Total Achi	evement			
No.		1st Dose	2nd Dose	Precaution Dose	1st Dose	2nd Dose	Precaution Dose	1st Dose	2nd Dose	1st Dose	2nd Dose	1st Dose	2nd Dose	1st Dose	2nd Dose	Precaution Dose	Precaution Dose	1st Dose	2nd Dose	Precaution Dose	Total Dose Administere
1	BBMP	210273	206008	64301	381736	372055	50132	115510	17	332884	269979	5723279	5412069	2670409	2570345	6994	246841	9434091	8830473	368268	1863283
2	Belagavi	44494	44713	27785	69029	68908	12961	128176	0	218039	175793	2085235	2064414	1436122	1444887	39	63026	3981095	3798715	103811	7883621
3	Mysore	40313	40449	18160	35971	36248	7055	60740	5	108927	82124	1381448	1291863	1032824	1015461	351	50582	2660223	2466150	76148	5202521
4	Bellary	22128	22339	11719	21473	21256	4260	76898	2	123615	97371	1292712	1224573	746644	739500	0	23424	2283470	2105041	39403	4427914
5	Tumkur	22903	22713	12371	20592	21620	5426	54496	40	94751	79506	1071555	1005274	912581	887903	1	29336	2176878	2017056	47134	4241068
6	Kalaburgi	23695	23882	9558	25937	25895	4547	50314	0	108942	92570	1152895	1122278	657131	662868	11	16042	2018914	1927493	30158	3976565
7	Vijayapura	16686	16933	8353	27526	27455	6447	89274	0	103933	67667	1033189	990884	639415	634820	0	17144	1910023	1737759	31944	3679726
*	Dakshina Kannada	50234	48010	21789	14126	14344	4941	51627	0	93450	84703	943069	880307	706576	674151	188	29241	1859082	1701515	56159	3616756
9	Dharwad	22137	22104	11003	18270	18572	4798	46993	2	80602	65130	897147	828500	565472	549027	27	29023	1630621	1483335	44851	3158807
10	Bagalkot	18101	18272	7679	26185	26091	4059	61683	0	88448	72973	838722	775022	537523	518443	0	12394	1570662	1410801	24132	3005595
11	Hassan	17477	17647	9456	18256	18661	4662	41267	16	58224	50968	729283	701645	608303	603969	0	31639	1472810	1392906	45757	2911473
17	Mandya	15326	15525	9353	14429	14922	3680	38151	5	59494	53825	690193	660276	632749	632251	0	33272	1450342	1376804	46305	2873451
13	Raichur	14912	15042	7547	11462	11702	1961	62935	0	78761	63991	867940	803683	463469	450277	0	11265	1499479	1344695	20773	2864947
14	Bangalore Urban	35021	28976	14062	28818	27804	11371	25441	0	58312	47758	940404	820413	386761	338976	334	24662	1474757	1263927	50429	2789113
15	Shimoga	23154	22697	9186	18171	17949	3597	42083	0	70674	62006	724545	653196	553409	534819	15	21683	1432036	1290667	34481	2757184
18	Bidar	13585	13803	7700	22562	22799	7115	64329	0	73237	65147	736690	704215	486902	483826	0	18123	1397305	1289790	32938	2720033
17	Chitradurga	13582	13849	9196	29888	29307	4752	41575	0	71070	54266	690627	636065	533845	519651	0	19638	1380587	1253138	33586	266731
18	Kolar	14817	15108	9146	17413	17985	5355	41425	101	75360	62004	718051	724551	451198	462246	0	31668	1318264	1281995	46169	2646428
19	Davanagere	15924	15770	8678	15901	15973	3177	34850	0	58923	45443	694624	632358	518237	501023	8	17624	1338459	1210567	29487	257851
20	Haveri	9733	9858	5136	9046	9348	2278	43140	0	64644	61719	724928	698901	459843	459520	0	11112	1311334	1239346	18526	2569206
21	Uttar Kannada	15447	15431	11400	11050	11231	4732	33245	75	56691	49909	573649	534865	472163	459041	12	21529	1162245	1070552	37673	2270470
72	Udupi	24289	24315	13730	7315	7553	3243	29363	34	48832	46740	509303	495420	462954	451796	35	43909	1082056	1025858	60917	216883
23	Koppal	10208	10296	4611	12240	12495	3248	41375	0	62087	53214	620683	569915	354350	347419	0	21379	1100943	993339	29238	2123520
24	Chikkaballapur	9705	9879	6642	10754	11008	2332	28861	0	52207	42601	544200	514655	416842	410828	0	18803	1062569	988971	27777	2079317
25	Gadag	10355	10497	7111	8973	9218	4048	28843	0	58101	55307	486293	476235	313059	316177	0	22760	905624	867434	33919	180697
26	Bangalore Rural	11335	11552	5591	17537	18354	5346	25764	0	40343	34172	508550	525136	296097	285873	10	11970	899626	875087	22917	1797630
27	Yadgir	6244	6366	3545	17741	17210	1372	27709	0	51058	31216	526275	472766	289562	282236	0	6573	918589	809794	11490	173987
28	Ramanagara	9252	9550	5234	12871	13197	3315	23533	0	36839	30203	447975	415563	356941	349303	0	15082	887411	817816	23631	172885
29	Chikamagalur	10123	10198	6402	7866	8162	2702	26428	0	38638	33619	421665	394644	378536	364388	14	17926	883256	811011	27044	172131
30	Chamarajanagar	7983	8075	4298	6995	7167	1571	22030	5	31125	27068	426686	400941	350884	346287	0	9339	845703	789543	15208	165045
31	Kodagu	6332	6316	4297	4788	4873	1962	13043	0	23921	20221	220229	220332	180019	179654	2	14527	448332	431396	20788	900516
	Total	765768	756173	355039	944921	939362	186445	1471101	302	2522132	2079213	29222044	27650959	18870820	18476965	8041	941536	53796786	49902974	1491061	10519082



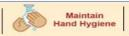




#### **Districtwise Abstract of COVID-19** Death Today's Total Total due to SI. Today's Total Today's Total Reported **District Name** Active Covid Non-**Positives** Covid Discharges **Positives** Discharges **Deaths** Cases Covid Deaths reasons# **Bagalakote** Ballari Belagavi Bengaluru Rural Bengaluru urban Bidar Chamarajanagara Chikkaballapura Chikkamagaluru Chitradurga Dakshina Kannada Davanagere Dharwada Gadag Hassana Haveri Kalaburagi Kodagu Kolara Koppala Mandya Mysuru Raichuru Ramanagara Shivamogga Tumakuru Udupi Uttara Kannada Vijayapura Yadagiri Others\* **Total**









<sup>\*</sup>Others include Cases of other States and International Quarantined Passengers. #Cumulative total of Non COVID deaths reported till today.

# Annexure - 1

	Today's Discharges								
SI.No	District Name	Total	Patient Number*						
31.140	District Name	Total	ratient Number						
1	Bagalakote	0	0						
2	Ballari	0	0						
3	Belagavi	2	3996471 3996487						
4	Bengaluru Rural	0	0						
5	Bengaluru Urban	48	3996559 3996560 3996561 3996562 3996563 3996564 3996570 3996571 3996572 3996573 3996575 3996576 3996579 3996580 3996582 3996583 3996584 3996585 3996586 3996587 3996588 3996589 3996590 3996591 3996592 3996593 3996594 3996595 3996596 3996597 3996598 3996599 3996600 3996601 3996602 3996603 3996604 3996605 3996610 3996612 3996614 3996615 3996577 3996578 3996606 3996607 3996608 3996609						
6	Bidar	0	0						
7	Chamarajanagara	0	0						
8	Chikkaballapura	0	0						
9	Chikkamagaluru	0	0						
10	Chitradurga	1	3034933						
11	Dakshina Kannada	0	0						
12	Davanagere	0	0						
13	Dharwada	2	3996633 3996634						
14	Gadag	0	0						
15	Hassana	0	0						
16	Haveri	0	0						
17	Kalaburagi	1	3996258						
18	Kodagu	0	0						
19	Kolara	0	0						
20	Koppala	0	0						
21	Mandya	0	0						
22	Mysuru	0	0						
23	Raichuru	0	0						
24	Ramanagara	0	0						
25	Shivamogga	0	0						
26	Tumakuru	0	0						
27	Udupi	0	0						
28	Uttara Kannada	0	0						
29	Vijayapura	0	0						
30	Yadagiri	0	0						
	Total	54							

<sup>\*</sup> Patient numbers are State P Code

#### Annexure - 2

No COVID-19 Death reported today.







