





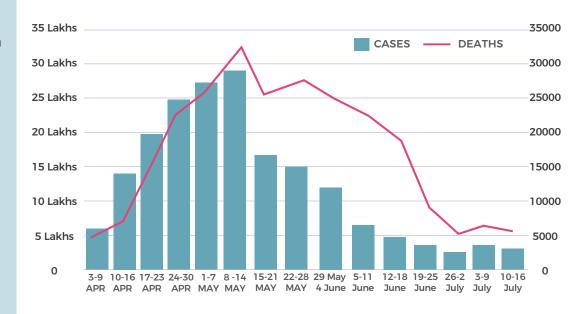
Global Epidemiological Update

All regions across the globe have reported an increase in the number of cases except the Americas. Maximum increase in deaths has been observed in the African region. Almost a quarter (24.7%) of the World's Population has received at least one dose of the Covid-19 Vaccine as per WHO situational report. However, access to vaccines remains a challenge in many countries.

Next 100-125 days Critical: NITI Aayog

There has been no noticeable decline in daily cases and deaths for the last 4 weeks in the country and NITI Aayog has raised concern for the same. 26.9 lakh cases and 5,946 deaths were reported from the past week.

Out of 41 districts with more than 10% sample positivity rate in the country, 31 are from the Northeastern states with 9 from Manipur.



As on 16 JULY 2021

Global National State								
Variables	Confirmed cases	Deaths	Death Rate	Total Covid-19 Vaccine Doses given				
World	18,86,55,968	40,67,517	2.15%	3.40 billion				
India	3,10,64,908	4,13,091	1.33%	42 crores				
Nagaland	26,476	505	1.91%	6.60 lakhs				

In the past week:

World: 33.64.438 cases and 56.683 deaths.

India: 2.69.192 cases and 5.946 deaths.

Nagaland: 689 cases and 12 deaths.

As on 16 JULY 2021

North Eastern	States	
State	Active Cases	Total Deaths
Assam	19569	4961
Manipur	9033	1350
Mizoram	5741	120
Tripura	4639	723
Arunachal Pradesh	4262	199
Meghalaya	4166	931
Sikkim	2320	319
Nagaland	1082	505
		<u> </u>

99.5% of Covid-19 deaths in Nagaland are not fully vaccinated

From March 2021 till date, only 2 out of 404 Covid-19 deaths have been found to be fully Vaccinated (2 weeks completed after second dose).

88% of deaths were not vaccinated even by a single dose and even among those who were vaccinated by a single dose, it is not determined yet if 2 weeks had passed after the vaccination. COVID-19 vaccines have targeted the most high-risk groups initially and the protection seen in real time even among the high risk groups is very significant.

With the delta variant in circulation, it is highly advisable to get the second dose for full protection and remain very cautious till the full vaccination is completed.

Preliminary evidence suggests that both doses of a COVID-19 vaccine are needed to provide adequate protection against the Delta variant.

- European Center for Disease Control

One SUPERSPREADER EVENT reported from a funeral service in Mokokchung

24 out of 46 contacts were tested positive after attending a funeral service in Mokokchung with a positivity rate of 57%. Superspreading events are the main drivers of this pandemic and maximum precautions should be taken to minimize them. Any social gathering is a high-risk event.

The community should strictly follow the following measures at funerals:

- Limit number of people as per State SOP (50 for funerals)
- Double masking, Physical distancing and handwashing to be strictly enforced.
- ► Unavoidable services should be held in an Open space or an area with adequate natural ventilation.
- Avoid any gatherings to the extent possible
- Practice staggering of timings if visits are unavoidable.
- High risk individuals should avoid any social gathering.

WEEKLY SUMMARY

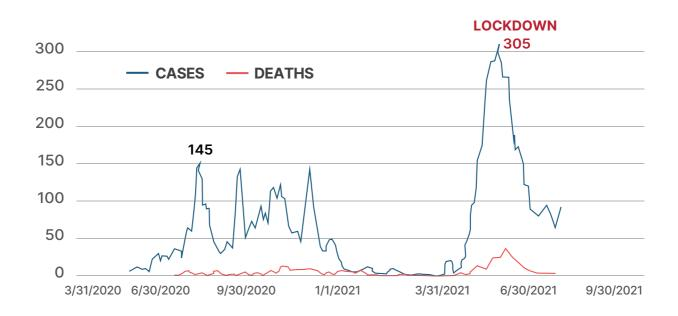


- There has been an increase in weekly new cases compared to the previous week. 689 new cases were reported compared to 405 cases the past week. Weekly new cases have increased for the first time in 7 weeks. The state remains yet again at an overly critical juncture.
- The weekly sample positivity rate also increased to 8% from 6% last week.
 Four districts have reported a weekly positivity rate of more than 10%

Kohima	22%
Mokokchung	17%
Longleng	11%
Kiphire	12%

- There were 79 admissions to COVID-19 hospitals in the past week. Hospital admissions are remaining constant for the last 5 weeks and do not show a decline.
- 6.60 lakh doses of COVID-19 vaccine have been administered across the state and 44% of eligible beneficiaries (18+ population) have received at least one dose. More than 70% of the population is still susceptible to COVID-19 infection and vaccination needs to be ramped up urgently along with strict maintenance of COVID-19 appropriate behaviors.
- 2090 people with 'student' as occupation has been tested positive in 2021.

DAILY COVID-19 CASE INCREASE WITH 7 DAY MOVING AVERAGE



COVID-19 VACCINATION

ISSUE NO.54 | 17 JULY 2021

COVID-19

WEEKLY BULLETIN

6.60 Lakh doses of Vaccines have been administered across the state over 8,285 sessions.

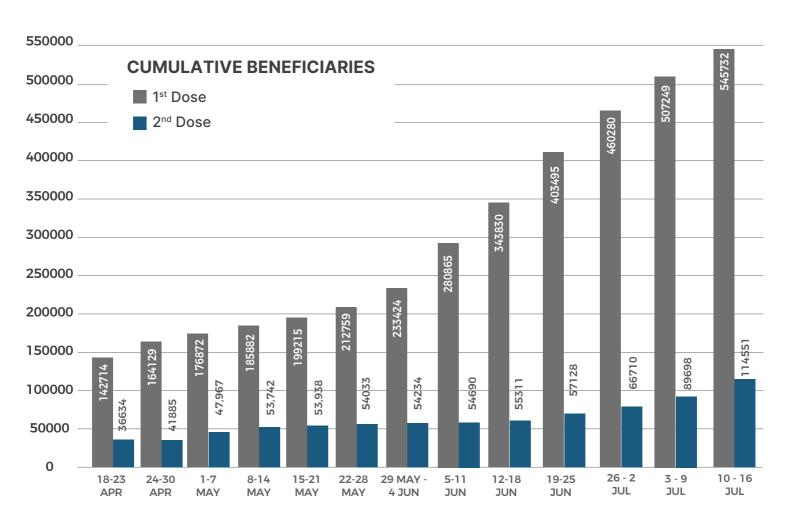
63,336 doses administered the past week.

Category	1 st Dose	2 nd Dose
45 years and above	1,70,103	68,126
18 to 44 Years	2,99,267	150
Healthcare workers	15,882	11,606
Frontline workers	60,480	34,669

Pregnant mothers are now allowed to be vaccinated in India after intensive studies as the risk of Covid-19 disease far outweighs any possible risk of vaccination.

District	Total doses administered	Total Doses administered in the last 7 days	1 st dose Coverage of 18+population
Dimapur	221492	25761	85 %
Kohima	105639	7339	55 %
Longleng	22905	1438	52 %
Mokokchung	71049	6284	41 %
Zunheboto	37841	3245	34 %
Mon	64594	9379	34 %
Wokha	37216	2696	28 %
Phek	34416	2169	26 %
Peren	19281	1148	26 %
Tuensang	33581	3141	24 %
Kiphire	12269	736	19 %
State	6,60,283	63,336	44%

*Coverage is based on census and is subject to accuracy of census population, migration and other factors. Coverage will also vary by coverage of frontline and healthcare workers.

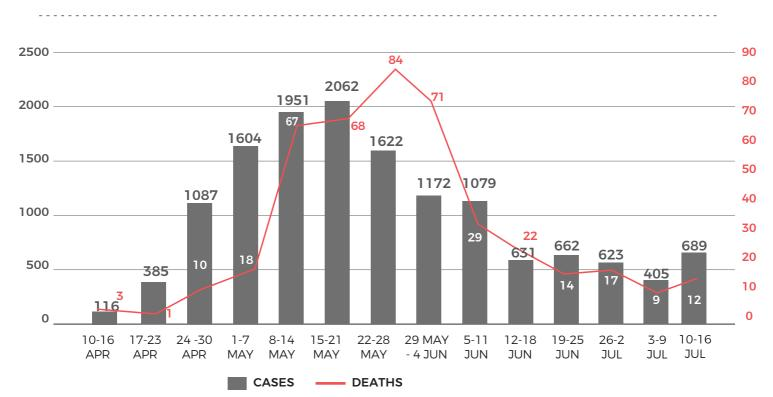


ISSUE NO.54 | 17 JULY 2021 COVID-19 WEEKLY BULLETIN

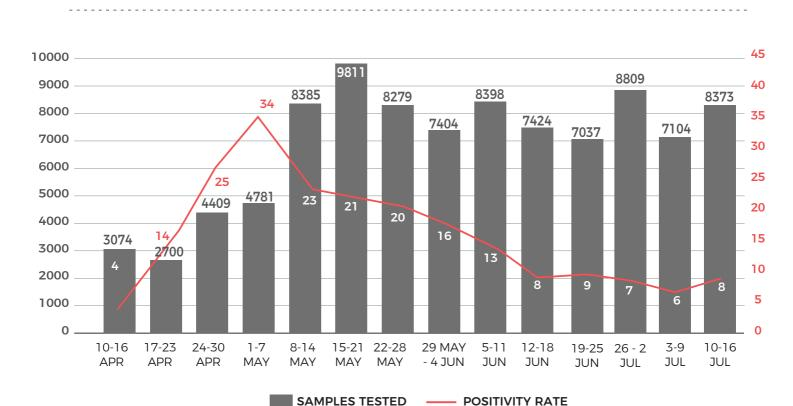
CONFIRMED CASES (weekly data)

689 confirmed cases this week

WEEKLY DATA OF CONFIRMED CASES AND DEATHS



WEEKLY DATA ON SAMPLE TESTING & SAMPLE POSITIVITY RATE



CONFIRMED CASES THIS WEEK

Category	Cases	%
Self-Test/ Random Test	328	48 %
Traced Contacts	286	42 %
Security personnel	31	4 %
Travellers	28	4 %
Frontline Workers	16	2 %
TOTAL	689	100%

8373 samples were tested the past week with a weekly positivity rate of 8%.

WEEKLY NEW CASES DISTRICT WISE

DISTRICT	22 - 28 MAY	29 MAY - 4 JUNE	5 - 11 JUNE	12-18 JUNE	19-25 JUNE	26 JUNE - 2 JULY	3 - 9 JULY	10-16 JULY
Dimapur	662	396	186	143	138	147	104	109
Kohima	460	296	187	180	180	200	101	300↑
Mokokchung	110	142	396	166	91	116	86	124↑
Tuensang	135	98	106	29	39	40	7	39↑
Phek	95	58	36	17	27	19	19	13
Zunheboto	64	49	42	22	36	23	14	20↑
Wokha	26	40	33	6	20	13	19	14
Mon	14	43	55	30	47	13	21	16
Kiphire	27	25	12	8	6	11	10	22↑
Longleng	17	14	20	9	10	0	8	23↑
Peren	12	11	6	21	68	41	16	9

DISTRIBUTION OF CASES BY AGE GROUP

A	202	20	2021	
Age Group	Cases	%	Cases	%
0.1-1	25	0.2	57	0.4
1.1 -5	146	1	203	1
6-10	189	2	360	2
11-20	1005	8	1817	12
21-30	3579	30	3904	27
31-40	4060	34	3590	25
41-50	1750	15	2212	15
51-60	849	7	1404	10
61-99	324	3	1002	7
TOTAL	11,927	100%	14,549	100%

DISTRIBUTION OF CASES BY GENDER

	2020		2021	2021		
Gender	Cases	%	Cases	%		
Male	9292	78%	8673	60%		
Female	2635	22%	5876	40%		
TOTAL	11,927	100%	14,549	100%		

Measures to ensure safety return to classrooms during the pandemic.

- Stringent adherence to universal masking for staff and students matched by hand hygiene, physical distancing, adequate ventilation.
- Vaccination of teachers, non-teaching staff and eligible students should be prioritised.
- Level of community transmission in a district should be the key parameter to guide reopening.
- High level of testing and contact tracing within schools.
- Classroom routines redesigned to limit student interaction inside and outside the rooms.

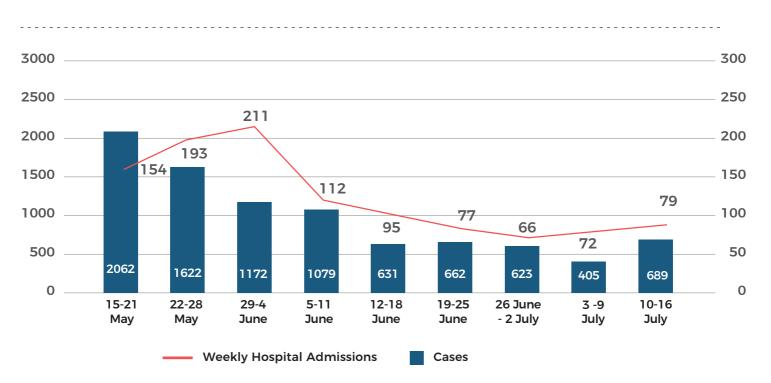
DISTRIBUTION OF CASES BY AGE GROUP AMONG STUDENTS

	202	0	2021		
Age Group	Cases	%	Cases	%	
4-10	223	24	416	20	
11-17	312	34	860	41	
18- 24	339	37	772	37	
25-32	40	4	42	2	
TOTAL	914	100%	2,090	100%	

DISTRIBUTION OF POSITIVE TRACED CONTACT BY DISTRICTS

	202	20	2021		
Age Group	Cases	%	Cases	%	
Kohima	2060	55 %	1947	40 %	
Dimapur	1393	37 %	727	15 %	
Mon	153	4 %	183	4 %	
Tuensang	61	2 %	354	7 %	
Mokokchung	29	0.7 %	888	18 %	
Peren	26	0.7 %	109	2 %	
Zunheboto	26	0.7 %	227	5 %	
Phek	8	0.2 %	175	4 %	
Kiphire	5	0.1 %	36	0.8 %	
Wokha	2	0.05 %	83	2 %	
Longleng	1	0.03 %	81	2 %	
TOTAL	3764	100%	2,090	100%	

WEEKLY COVID-19 HOSPITAL ADMISSIONS AGAINST TOTAL CONFIRMED CASES



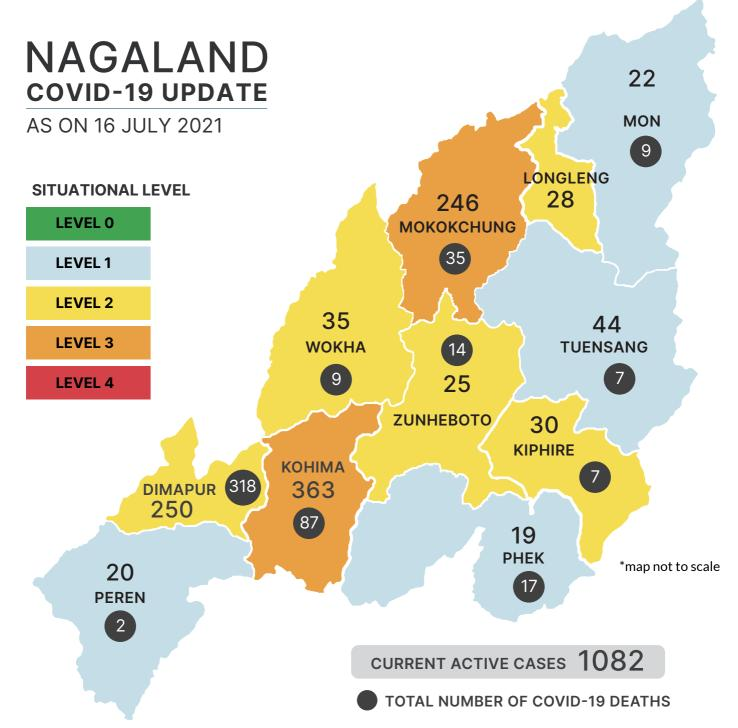
WEEK	WEEKLY SAMPLE POSITIVITY RATE CHANGE IN DISTRICTS								
District	15-21 MAY	22-28 MAY	29 MAY - 4 JUNE	5-11 JUNE	12-18 JUNE	19-25 JUNE	26 JUNE - 2 JULY	3 - 9 JULY	10-16 JULY
Dimapur	34	21	13	8	6	7	6	6	4
Kohima	33	23	19	12	12	13	15	10	22
Tuensang	7	17	21	18	7	6	5	2	4
Mokokchung	22	18	16	28	22	13	19	11	17
Phek	16	19	14	11	7	9	4	2	3
Zunheboto	13	25	32	6	3	7	2	3	8
Mon	8	4	13	8	4	9	2	3	2
Longleng	16	15	9	11	5	9	0	8	11
Wokha	8	16	20	9	4	8	7	15	7
Kiphire	6	16	14	9	10	7	3	4	12
Peren	12	9	10	7	7	12	9	4	2
State	21	20	16	13	8	9	7	6	8

DISTRICT WISE COVID 19 SITUATIONAL LEVEL (10 - 16 JULY 2021)										
District	Situational Level	Active Cases as on 16 July 2021	Weekly New Cases	Growth rate of new cases (7dma)	Total Deaths till date	Weekly Deaths	Weekly Covid-19 hospital admissions	Bed Occupancy of Oxygen supported beds % as on 16 JULY 2021	Weekly Samples Tested	Weekly Sample Positivity Rate %
Kohima	3	363	300	0.54	87	3	19	5	1356	22%
Dimapur	2	250	109	0.12	318	4	26	4	2734	4%
Mokokchung	3	246	124	1.14	35	2	14	42	740	17%
Tuensang	1	44	39	0.66	7	0	4	0	905	4%
Wokha	2	35	14	0.8	9	0	1	2	199	7%
Kiphire	2	30	22	1.67	7	0	5	55	187	12%
Longleng	2	28	23	1.96	0	0	4	20	202	11%
Zunheboto	2	25	20	0.57	14	1	1	7	262	8%
Mon	1	22	16	0.22	9	1	1	0	951	2%
Peren	1	20	9	0.18	2	1	0	0	410	2%
Phek	1	19	13	0.44	17	0	4	14	427	3%
State Total		1082	689	0.38	505	12	79	6	8373	8%





DEPARTMENT OF HEALTH AND FAMILY WELFARE INTEGRATED DISEASE SURVEILLANCE PROGRAMME KOHIMA: NAGALAND



^{*}For data reporting, Noklak is covered under Tuensang district as there is no separate surveillance unit yet for the district.

LET'S STOP COVID-19!









GET VACCINATED

WEAR MASK

WASH HANDS

WATCH DISTANCE

COVID-19 VACCINATION

for all citizens 18 years and above







VACCINATION AT GOVERNMENT FACILITIES IS FREE!

www.nagahealth.nagaland.gov.in

www.covid19.nagaland.gov.in

www.nsdma.nagaland.gov.in

@MyGovNagaland

@HealthNagaland

(Coronaga

Principal Director

mutt

Department of H&FW, Nagaland