

WEST BENGAL COVID-19 HEALTH BULLETIN – 7th OCTOBER 2020

Active COVID-19 Cases as on 7th October: 28,361

VID 19 STATUS	
COVI	

S. No	Subject	Number
1	Total COVID-19 Cases till 6th October	2,77,049
2	New COVID-19 Cases on 7 th October	3,455
3	Total COVID-19 Cases till 7th October (1+2)	2,80,504
4	Total Discharged	2,46,767 (+3,024)
5	Total Deaths as on 7th October*	5,376 (+58)
6	Active COVID-19 Cases as on 7th October	28,361 (+373)
7	Discharge Rate (4/3)	87.97%

#Daily increase/decrease with respect to previous day is shown as (+/-)

*Complete analysis can be referred from **Section X**, (Page no. **5**)

-	-		

TESTING SNAPSHOT

S. No	Subject	Number
1	Samples Tested till 6th October	34,80,510
2	Samples Tested on 7th October	42,651
3	Total Number of Samples Tested till 7th October (1+2)	35,23,161
4	Tests per Million population	39,146
5	% of Positive Cases out of Samples Tested	7.96%
6	Total Testing Laboratories*	88
7	Testing Laboratories added this week	6
8	Testing Laboratories pending approval	1

^{*}Detailed breakup of these laboratories is given on Page 4 and Page 5

п	Г	П	ī
П	ı	П	
П		П	

\sim	
ST.	S
\mathbf{Q}	2
\supset	₹
STR	2
<u></u>	Ш
2	ᆷ
\approx	_
FRAS	
Z	

S. No	Subject	Number
1	Total Number of Hospitals dedicated for treating COVID-19	92
2	Total Number of Govt. Hospitals dedicated for treating COVID-19	37
3	Total Number of Pvt. Hospitals requisitioned for treating COVID-19	55
4	Total Number of earmarked COVID-19 Beds	12,715
5	% Occupancy in COVID Beds	37.61%
6	Total ICU Beds in the COVID Hospitals	1,243
7	Total Number of Ventilators in the COVID Hospitals	790

<u></u>	3
	Ċ
<u>ц</u>	7
ц	
E	
2	
ARA	
5	3

Institutional Quarantine				
1	Total Govt. Quarantine Centres	582		
2	Total number of people in Govt. Quarantine Centres	2,410		
3	Total number of people released from Govt. Quarantine Centres	1,07,787		
	Home Quarantine			
1	Total Home Quarantined People	7,43,286		
2	Total number of people currently in Home Quarantine	80,969		
3	Total number of people released from Home Quarantine	6,62,317		
Safe Homes				
1	Total Number of Safe Homes	200		
2	Total Number of Beds in Safe Homes	11,507		
3	Total Number of Patients in Safe Homes currently	1,346		



WEST BENGAL COVID-19 HEALTH BULLETIN – 7th OCTOBER 2020

٦	7
W	/

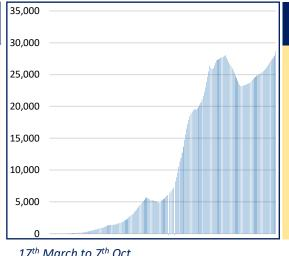
DISTRICT SNAPSHOT#

1	2	3	4	5	6 = 3-4-5	7
S. No	District	Total Cases	Total Discharged	Total Deaths	Total Active Cases	Last Reported Case
1	Alipurduar	5,127 ⁺⁷⁹	4,542 ⁺⁶⁹	63 ⁺¹	522 ⁺⁹	6- Oct
2	Coochbehar	6,408 ⁺⁸¹	5,662 ⁺⁹³	42	704 ⁻¹²	6- Oct
3	Darjeeling	8,539 ⁺⁹¹	7,688+98	115	736 ⁻⁷	6- Oct
4	Kalimpong	1,070 ⁺¹¹	932+21	7	131 ⁻¹⁰	6- Oct
5	Jalpaiguri	6,631 ⁺⁸³	5,840 ⁺⁷⁹	62 +1	729 +3	6- Oct
6	Uttar Dinajpur	3,924 ⁺⁴⁹	3,518 ⁺³⁷	41	365+12	6- Oct
7	Dakshin Dinajpur	5,713 ⁺⁶³	5,301 ⁺²⁵	40 ⁺²	372+ ³⁶	6- Oct
8	Malda	7,383 ⁺⁸²	6,603+36	56	724 ⁺⁴⁶	6- Oct
9	Murshidabad	6,547 ⁺⁹¹	5,656 ⁺⁹²	72	819 ⁻¹	6- Oct
10	Nadia	8,204 ⁺¹¹¹	7,047 ⁺¹¹⁸	100	1,057 ⁻⁷	6- Oct
11	Birbhum	4,349 ⁺⁶⁰	3,803+59	33	513 ⁺¹	6- Oct
12	Purulia	3,874 ⁺⁶⁹	3,357 ⁺⁷¹	22 +1	495 ⁻³	6- Oct
13	Bankura	5,956 ⁺⁷⁹	5,428 ⁺⁹³	63	465 ⁻¹⁴	6- Oct
14	Jhargram	976 ⁺¹⁵	765 ⁺²³	10	201-8	6- Oct
15	Paschim Medinipur	10,588+112	9,417 ⁺¹⁵⁴	155 ⁺¹	1,016 ⁻⁴³	6- Oct
16	Purba Medinipur	11,749 ⁺¹³⁵	10,394 ⁺¹⁴⁴	141	1,214 ⁻⁹	6- Oct
17	Purba Bardhaman	5,506 ⁺⁸⁸	4,715 ⁺⁶⁰	55	736 ⁺²⁸	6- Oct
18	Paschim Bardhaman	7,724 ⁺⁸⁵	6,890+74	76 +2	758+ ⁹	6- Oct
19	Howrah	19,656 ⁺²³⁰	17,746 ⁺⁵⁷	600 ⁺⁷	1,310 ⁺¹⁶⁶	6- Oct
20	Hooghly	13,925 ⁺¹³⁶	12,374+122	246 ⁺²	1,305 ⁺¹²	6- Oct
21	North 24 Parganas	56,364 ⁺⁷²⁸	48,953 ⁺⁶¹⁵	1,206 ⁺¹²	6,205 ⁺¹⁰¹	6- Oct
22	South 24 Parganas	18,859+ ²¹⁹	16,672 ⁺²⁴⁹	351 ⁺¹¹	1,836 ⁻⁴¹	6- Oct
23	Kolkata	61,366 ⁺⁷⁵⁸	53,401 ⁺⁶³⁵	1,817 ⁺¹⁸	6,148 ⁺¹⁰⁵	6- Oct
24	Other State	66	63	3	0	6-June
	TOTAL	2,80,504+ ^{3,455}	2,46,767+3,024	5,376+ ⁵⁸	28,361+ ³⁷³	

#District Wise data is subject to verification and may change #Daily increase/decrease with respect to previous day is in superscript as +/- (Eg: +4)

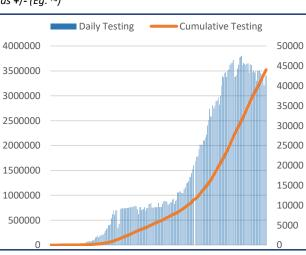
VI

DAILY CUMULATIVE ACTIVE COVID-19 CASES





VII



17th March to 7th Oct



WEST BENGAL COVID-19 HEALTH BULLETIN – 7th OCTOBER 2020

VIII

				Regular Masks				
S. No.	Unit Name	PPE			Disposable	Gloves	Sanitizer	
				Mask	Mask		(In ltr.)	
1	Alipurduar	16,300	22,250	13,400	92,400	62,700	4,242.0	
2	Bankura	35,750	35,700	25,800	1,29,550	85,200	6,348.0	
3	Birbhum	29,950	22,300	32,400	73,550	16,700	5,321.0	
4	Bishnupur HD	10,850	24,400	52,100	1,02,250	90,700	5,311.0	
5	Coochbehar	28,600	21,950	26,700	37,100	5,700	4,104.0	
6	Dakshin Dinajpur	15,900	16,650	21,500	98,100	66,200	4,821.0	
7	Darjeeling	36,750	33,650	22,900	30,200	8,700	4,298.0	
8	Diamond Harbour HD	37,750	27,300	28,000	95,550	72,500	3,434.0	
9	Hooghly	47,370	37,750	45,000	1,31,700	99,100	8,641.0	
10	Howrah	91,450	56,000	61,280	1,57,050	1,80,200	5,931.0	
11	Jalpaiguri	28,300	27,100	45,300	92,000	27,700	5,013.0	
12	Jhargram	10,250	10,100	24,890	48,050	43,700	3,693.0	
13	Kalimpong	15,650	17,900	19,000	57,550	12,200	3,670.5	
14	Malda	22,100	19,700	26,000	69,100	78,700	6,551.0	
15	Murshidabad	26,333	40,880	47,200	1,21,100	89,200	10,080.0	
16	Nadia	50,070	27,240	36,800	1,18,550	1,10,700	4,731.0	
17	North 24 Parganas	65,800	46,740	31,440	1,40,000	59,700	6,433.5	
18	Basirhat HD	38,820	35,730	32,280	1,29,550	1,40,500	4,297.0	
19	Paschim Bardhaman	31,650	28,600	17,580	89,000	94,900	1,707.0	
20	Paschim Medinipur	30,950	36,300	40,590	1,33,050	1,19,700	6,935.0	
21	Purba Bardhaman	47,150	40,700	26,800	1,11,550	1,10,200	8,243.0	
22	Purba Medinipur	41,550	27,200	32,220	42,550	54,600	1,731.0	
23	Nandigram HD	13,250	24,400	30,140	1,03,550	65,700	6,329.0	
24	Purulia	40,950	25,600	52,700	1,22,550	98,700	6,521.0	
25	Rampurhat HD	20,150	22,300	29,300	49,550	56,500	4,337.0	
26	South 24 Parganas	40,950	28,100	32,900	72,750	65,900	2,141.0	
27	Uttar Dinajpur	34,750	35,550	43,600	88,050	93,700	5,103.0	
28	Bankura S MC&H	14,000	35,150	10,200	1,41,500	1,51,400	2,660.0	
29	Coochbehar MC&H	12,300	11,900	14,600	47,000	62,000	2,692.0	
30	NB MC&H	34,350	73,000	20,000	1,74,700	1,72,000	6,290.0	
31	Diamond Harbour MC&H	12,300	15,200	10,100	1,18,500	1,19,500	2,898.0	
32	Malda MC&H	15,300	51,100	13,100	1,55,500	1,68,500	4,568.0	
33	Murshidabad MC&H	26,630	51,950	14,600	96,500	1,41,000	1,940.0	
34	Bardhaman MC&H	20,900	28,600	17,500	1,37,000	1,57,500	2,798.0	
35	Medinipur MC&H	39,800	53,200	31,100	1,95,500	1,36,000	8,498.0	
36	Purulia MC&H	11,300	16,700	51,600	85,500	92,000	4,098.0	
37	Rampurhat MC&H	17,400	17,400	17,600	29,000	47,500	8,148.0	
38	Raiganj MC&H	12,600	11,400	13,100	38,500	57,000	1,790.0	
39	JNM MC&H	17,400	20,000	24,000	45,000	38,000	2,172.0	
40	Sagar Dutta MC&H	45,020	62,330	17,600	1,21,050	1,49,000	6,578.0	
41	ID & BG Hospital	41,050	46,800	20,600	78,100	63,500	2,671.0	
42	RG Kar MCH	36,850	54,000	15,800	2,32,550	2,51,700	5,807.0	
43	NRS MCH	52,250	65,500	30,300	1,49,550	1,49,200	3,640.0	
44	IPGMER & SSKMH	89,900	88,590	61,600	3,46,550	3,45,500	11,267.0	
45	Medical College, Kolkata	1,15,450	1,09,000	20,800	2,28,050	3,07,500	6,812.0	
46	CNMCH	47,350	45,800	23,150	1,28,500	81,000	3,472.0	
47	Other Govt Dept/Institutions	3,57,376	3,17,565	1,96,588	8,34,026	8,08,452	45,408.3	
48	Stock in hand-In Transit	4,96,393	4,49,765	8,25,601	1,682	24,958	32,615.9	
.5	TOTAL	24,25,262	24,17,040		59,20,208	55,33,210	3,06,790.2	
		,==,===	,_,,,,,,	, ,555	,,	,,	J, JJ, JUIL	

^{*}In addition to State supply, local procurement is also done.



WEST BENGAL COVID-19 HEALTH BULLETIN – 7th OCTOBER 2020

IX

DETAILS OF TESTING LABS	
DETAILS OF T	

	WEST BENGAL COVID-13 HEALIN BOLL				
S. No.	Name of Testing Lab	Samples Tested	Method of Testing	Functional WEF	
1	NICED	1,26,061	RT-PCR	Since Beginning	
2	SSKM	1,50,616	RT-PCR	17-Mar	
3	Medinipur MCH	1,19,512	RT-PCR	24-Mar	
4	North Bengal MCH	1,66,215	RT-PCR	29-Mar	
5	School of Tropical Medicine	1,08,340	RT-PCR	01-Apr	
6	Apollo Hospital	19,822	RT-PCR	06-Apr	
7	Tata Medical Centre	12,560	RT-PCR	06-Apr	
8	Malda MCH	1,10,731	RT-PCR	08-Apr	
9	Dr. Lal Pathlab	1,15,313	RT-PCR	17-Apr	
10	Command Hospital	15,593	RT-PCR	17-Apr	
11	CNCI	11,211	RT-PCR	22-Apr	
12	RG Kar MCH	1,21,966	RT-PCR	24-Apr	
13	SURAKSHA	72,210	RT-PCR	24-Apr	
14	Murshidabad MCH	87,557	RT-PCR	26-Apr	
15	Peerless	25,547	RT-PCR	30-Apr	
16	Burdwan MCH	90,261	RT-PCR	06-May	
17	MCH Kolkata	53,637	RT-PCR	08-May	
18	NRS MCH	55,831	RT-PCR	12-May	
19	Sanaka Hospitals	65,393	RT-PCR	12-May	
20	Medica Hospital	62,844	RT-PCR	15-May	
21	Bankura MCH	72,483	RT-PCR	22-May	
22	Suri DH	55,780	RT-PCR	22-May	
23	Coochbehar GMCH	46,504	RT-PCR	06-Jun	
24	COMJNM Kalyani	68,703	RT-PCR	10-Jun	
25	Desun Hospital	2,451	RT-PCR	17-Jun	
26	RN Tagore Hospital	10,218	RT-PCR	24-Jun	
27	Raigunj MCH	38,139	RT-PCR	26-Jun	
28	Jagannath Gupta Institute of Medical Sciences	1,791	RT-PCR	06-Jul	
29	ESI-Postgraduate Institute of Medical Science and Research	3,461	RT-PCR	16-Jul	
30	Remedy Lifecare, Kolkata	3,500	RT-PCR	21-Jul	
31	AMRI Dhakuria	16,888	RT-PCR	19-May	
32	Rampurhat MCH	31,840	RT-PCR	19-May	
33	CNMCH	23,332	RT-PCR	20-May	
34	DH GMCH	35,568	RT-PCR	20-May	
35	COMSDH	20,684	RT-PCR	27-May	
36	Purulia Govt. MCH	34,049	RT-PCR	03-Jun	
37	SRL Lab	17,497	RT-PCR	18-Jun	
38	Probe diagnostics	2,498	RT-PCR	14-Aug	
39	Pulse Diagnostics	3,230	RT-PCR	12-Sept	
40	RB Diagnostic Kolkata	1,445	RT-PCR	20-Sept	
41	Purba Medinipur DH	1,337	RT-PCR	24-Sept	
42	Repromed Diagnostic Ltd	227	RT-PCR	24-Sept	
43	AMRI Salt Lake	6,651	CBNAAT	01-May	
44	CMRI	5,568	CBNAAT	13-May	
45	Asansol DH	1,497	TRUENAT	19-May	
Note: Average tests per CBNAAT and TRUENAT machines are 32 per day and 16 per day respectively					



WEST BENGAL COVID-19 HEALTH BULLETIN – 7th OCTOBER 2020

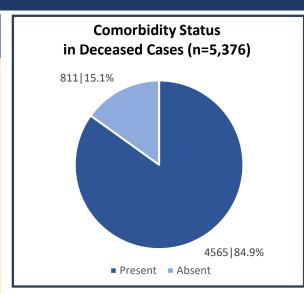
IX

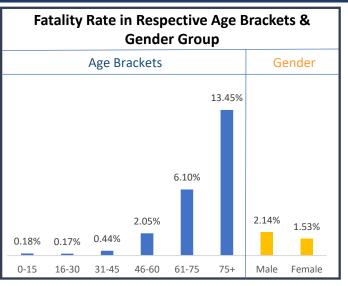
WEST BENGAL COVID-19 HEALTH BULLETIN – 7" OCTOBER 2020					
S. No.	Name of Testing Lab	Samples Tested	Method of Testing	Functional WEF	
46	Jhargram DH	1,674	TRUENAT	19-May	
47	Falakata SSH	3,146	TRUENAT	20-May	
48	Balurghat DH	1,813	TRUENAT	22-May	
49	Serampore DH	1,076	TRUENAT	25-May	
50	Uluberia SSH	1,298	TRUENAT	27-May	
51	Jangipur SDH	1,075	TRUENAT	27-May	
52	Egra SDH	336	TRUENAT	27-May	
53	MR Bangur Hospital	375	TRUENAT	28-May	
54	Chanchal SDH	365	TRUENAT	28-May	
55	Biswa Bangla Krirangan COVID Hospital	46,288	TRUENAT	31-May	
56	Woodlands	2,645	CBNAAT	11-Jun	
57	Alipurduar DH	1,541	TRUENAT	16-Jun	
58	Basirhat DH	271	TRUENAT	19-Jun	
59	Anandaloke Sonoscan, Siliguri	1,396	TRUENAT	27-Jun	
60	Gangarampur SDH	723	CBNAAT	16-Jul	
61	Contai SDH	286	TRUENAT	20-Jul	
62	ILS hospital	932	TRUENAT	25-Jul	
63	Uttar Latabari DH	76	TRUENAT	04-Aug	
64	Nandigram SSH/DH	469	TRUENAT	04-Aug	
65	Panskura Hospital	163	TRUENAT	06-Aug	
66	Chittaranjan Seva Sadan Hospital	292	TRUENAT	10-Aug	
67	Dr. PK Saha Hospital, Coochbihar	1,122	TRUENAT	11-Aug	
68	Salt Lake SDH	280	TRUENAT	13-Aug	
69	Charnock Hospital	859	TRUENAT	14-Aug	
70	Gabberia SGH	53	TRUENAT	15-Aug	
71	Spandan Disgnostic Center	2,063	TRUENAT	16-Aug	
72	Kakdwip SSH	72	TRUENAT	17-Aug	
73	Mal SSH	48	TRUENAT	18-Aug	
74	Howrah DH	79	TRUENAT	21-Aug	
75	Sagardighi SSH	2	TRUENAT	2-Sept	
76	Domkal SSH	62	TRUENAT	6-Sept	
77	Udaynarayanpur SGH Howrah	13	TRUENAT	7- Sept	
78	GD Hospital & Diabetes Institute, Howrah	230	CBNAAT	8-Sept	
79	Nightingale Diagnostic & Medicare Centre	284	TRUENAT	12-Sept	
80	Bhagirathi Neotia Woman * Child Care Centre	28	CBNAAT	16-Sept	
81	Krishnanagar DTC	3	TRUENAT	29-Sept	
82	Mission Hospital, Durgapur	206	TRUENAT	29-Sept	
83	Medinova, Kolkata	206	TRUENAT	1-Oct	
84	Specialist Clinic & Diagnostic, Barasat	365	TRUENAT	1-Oct	
85	MSS Bansal Medical, Kolkata	102	TRUENAT	2-Oct	
86	TLJ, SGH, Howrah	5	TRUENAT	2-Oct	
87	Narayan Memorial Hospital, Kolkata	19	TRUENAT	2-Oct	
88	Kalimpong DH	12	TRUENAT	6-Oct	
89	Antigen Test done within the State	12,88,884	-	-	
90	Samples Tested in Labs Outside the State	65,363	RT-PCR	-	
	TOTAL	35,23,161			

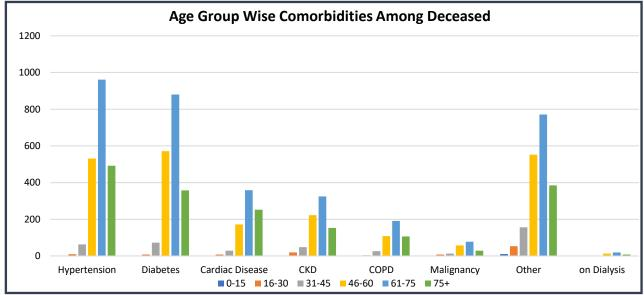
Note: Average tests per CBNAAT and TRUENAT machines are 32 per day and 16 per day respectively

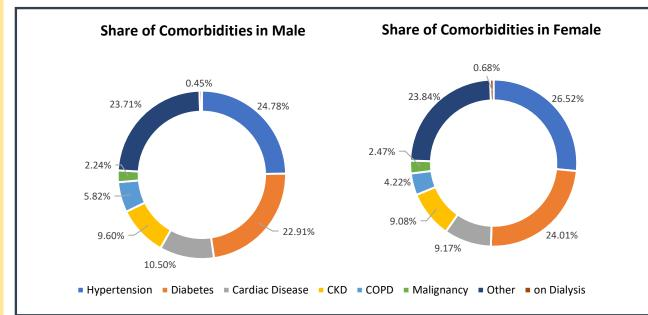


WEST BENGAL COVID-19 HEALTH BULLETIN - 7th OCTOBER 2020











WEST BENGAL COVID-19 HEALTH BULLETIN – 7th OCTOBER 2020

ΛI
>
7
SUPPLY
\vdash
E
IPME
=

S. No	Equipment	Ordered by State Govt.	Received Yesterday	Total Received by State Govt.	Order Pending
1	PPEs	29.10 L	5,000	23.54 L	5.56 L
2	N95/FFP2 Masks	36.20 L	12,000	23.21 L	12.99 L
3	Regular Masks	69.50 L	40,000	62.40 L	7.10 L
4	Hand Sanitizers (In Ltrs.)	3.01 L	1,000	2,89,000	12,000
5	Gloves	64.50 L	40,000	52.20 L	12.30 L
6	Thermal Guns	20,000	NIL	20,000	NIL

XII

1. Dedicated COVID-19 Helpline: 1800 313 444 222

2. Direct Telemedicine Line: 033 23576001

033 40902929 3. Ambulance Service:

4. COVID Telemedicine App "Covid Telemedicine WB" on Google Play Store

These services include allocation of beds in Govt. hospitals and Safe Homes

Telemedicine for citizens at large and those in home isolation

Ambulance service includes guidance and provision of Govt. ambulance

5. Tele-Psychological counselling services have started since August 1st, 2020.

	General Queries				
1 A		Total Queries addressed in last 24 hours	3,307		
1	В	Total Queries addressed till 6 th October	12,77,978		
	Telemedicine				
_	Α	Total consultations given in last 24 hours	3,948		
2	В	Total consultations given till 6 th October	2,99,451		
	Ambulance Services				
3	Α	Ambulances assigned in last 24 hours	502		
3	В	Total calls received in last 24 hours	519		
Tele-Psychological Counselling					
4	Α	Counselling given in last 24 hours	1,158		
4	В	Counselling given till 6 th October	88,376		

State Government Interventions:

- Status of availability of beds for COVID positive patients in government and private hospitals is available at Health & FW Department's website: www.wbhealth.gov.in
- Safe Homes: An initiative by the Government of West Bengal for care and treatment of asymptomatic/mild symptomatic COVID patients for whom home isolation is not possible /advisable
- As per State Government advisory Satellite Health Facilities are being developed by private hospitals in close vicinity of their hospitals as separate health facility for treatment of asymptomatic/mild symptomatic COVID patients. This intervention is expected to free beds in the hospitals for serious patients.

All the guidelines and orders relating to Covid-19 are posted on www.wbhealth.gov.in

You can follow us on:

Facebook at: https://www.facebook.com/wbdhfw/

Twitter at: https://twitter.com/wbdhfw