

### WEST BENGAL COVID-19 HEALTH BULLETIN – 10th OCTOBER 2020

#### Active COVID-19 Cases as on 10th October: 29,793

| U               |  |
|-----------------|--|
| COVID 19 STATUS |  |

| S. No | Subject  | Number            |
|-------|--|-------------------|
| 1     | Total COVID-19 Cases till 9th October          | 2,87,603          |
| 2     | New COVID-19 Cases on 10 <sup>th</sup> October | 3,591             |
| 3     | Total COVID-19 Cases till 10th October (1+2)   | 2,91,194          |
| 4     | Total Discharged                               | 2,55,838 (+3,032) |
| 5     | Total Deaths as on 10th October*               | 5,563 (+62)       |
| 6     | Active COVID-19 Cases as on 10th October       | 29,793 (+497)     |
| 7     | Discharge Rate (4/3)                           | 87.86%            |

**Note:** All figures updated till 9AM, 10<sup>th</sup> October

#Daily increase/decrease with respect to previous day is shown as (+/-)

\*Complete analysis can be referred from **Section X**, (Page no. **5**)

| ٠ | ٠ |  |
|---|---|--|
|   | П |  |
| П | ı |  |

| _             |
|---------------|
| _             |
| _             |
| $\overline{}$ |
| <u>o</u>      |
| _             |
| т.            |
|               |
| 10            |
| υ,            |
| ^             |
| IAPS          |
|               |
| < □           |
| _             |
| S             |
|               |
| <br>_         |
| (A            |
| •,            |
|               |
| / P           |
| <br>·         |
| ש             |
| _             |
| Z             |
|               |
| _             |
| _             |
|               |
| L/A           |
| -,            |
| ш             |
| _             |
| _             |
|               |
|               |
|               |

| S. No | Subject  | Number    |
|-------|--|-----------|
| 1     | Samples Tested till 9th October                        | 36,08,134 |
| 2     | Samples Tested on 10 <sup>th</sup> October             | 42,855    |
| 3     | Total Number of Samples Tested till 10th October (1+2) | 36,50,989 |
| 4     | Tests per Million population                           | 40,567    |
| 5     | % of Positive Cases out of Samples Tested              | 7.98%     |
| 6     | Total Testing Laboratories*                            | 89        |
| 7     | Testing Laboratories added this week                   | 2         |
| 8     | Testing Laboratories pending approval                  | 1         |

<sup>\*</sup>Detailed breakup of these laboratories is given on **Page 4 and Page 5** 

| П | Г | П | п |
|---|---|---|---|
| П | ı | П | П |
| U | L | П | u |

| $\sim$    |   |
|-----------|---|
| $\supset$ |   |
| _         |   |
| Ü         | S |
| $\supset$ |   |
| ~         | Z |
| $\vdash$  | _ |
| S         | = |
| Ø         |   |
| $\sim$    |   |
| ш         |   |

| S. No | Subject  | Number |
|-------|--|--------|
| 1     | Total Number of Hospitals dedicated for treating COVID-19          | 92     |
| 2     | Total Number of Govt. Hospitals dedicated for treating COVID-19    | 37     |
| 3     | Total Number of Pvt. Hospitals requisitioned for treating COVID-19 | 55     |
| 4     | Total Number of earmarked COVID-19 Beds                            | 12,715 |
| 5     | % Occupancy in COVID Beds  | 36.85% |
| 6     | Total ICU Beds in the COVID Hospitals                              | 1,243  |
| 7     | Total Number of Ventilators in the COVID Hospitals                 | 790    |

| ı | W |  |
|---|---|--|
|   | V |  |

| S  |
|----|
| =  |
| ₹  |
| Η. |
| ш  |
|    |
| ш  |
| Z  |
| =  |
| ь. |
| Z  |
| _  |
| ≲. |
| _  |
| ₹  |
| _  |
| _  |

| Institutional Quarantine |   |          |  |  |  |
|--------------------------|---|----------|--|--|--|
| 1                        | Total Govt. Quarantine Centres                                | 582      |  |  |  |
| 2                        | Total number of people in Govt. Quarantine Centres            | 2,417    |  |  |  |
| 3                        | Total number of people released from Govt. Quarantine Centres | 1,07,803 |  |  |  |
|                          | Home Quarantine   |          |  |  |  |
| 1                        | Total Home Quarantined People                                 | 7,64,337 |  |  |  |
| 2                        | Total number of people currently in Home Quarantine           | 84,817   |  |  |  |
| 3                        | Total number of people released from Home Quarantine          | 6,79,520 |  |  |  |
|                          | Safe Homes  |          |  |  |  |
| 1                        | Total Number of Safe Homes                                    | 200      |  |  |  |
| 2                        | Total Number of Beds in Safe Homes                            | 11,507   |  |  |  |
| 3                        | Total Number of Patients in Safe Homes currently              | 1,353    |  |  |  |



### WEST BENGAL COVID-19 HEALTH BULLETIN - 10th OCTOBER 2020

V

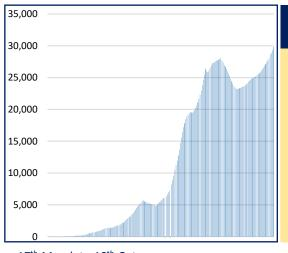
DISTRICT SNAPSHOT#

| 1     | 2                 | 3                          | 4                      | 5                    | 6 = 3-4-5              | 7                     |
|-------|-------------------|----------------------------|------------------------|----------------------|------------------------|-----------------------|
| S. No | District          | Total Cases                | Total<br>Discharged    | Total Deaths         | Total Active<br>Cases  | Last Reported<br>Case |
| 1     | Alipurduar        | 5,339 <sup>+63</sup>       | 4,704 <sup>+65</sup>   | 66                   | 569 <sup>-2</sup>      | 9- Oct                |
| 2     | Coochbehar        | 6,683 <sup>+85</sup>       | 5,857 <sup>+94</sup>   | 44 <del>+1</del>     | 782 <sup>-10</sup>     | 9- Oct                |
| 3     | Darjeeling        | 8,834 <sup>+87</sup>       | 7,899 <sup>+90</sup>   | 118 <sup>+1</sup>    | 817 <sup>-4</sup>      | 9- Oct                |
| 4     | Kalimpong         | 1,143 <sup>+23</sup>       | 979 <sup>+15</sup>     | 8                    | 156 <sup>+8</sup>      | 9- Oct                |
| 5     | Jalpaiguri        | 6,853 <sup>+72</sup>       | 6,070 <sup>+69</sup>   | 65                   | 718 <sup>+3</sup>      | 9- Oct                |
| 6     | Uttar Dinajpur    | 4,052 <sup>+41</sup>       | 3,621+48               | 43 <sup>+1</sup>     | 388-8                  | 9- Oct                |
| 7     | Dakshin Dinajpur  | 5,871 <sup>+47</sup>       | 5,390 <sup>+37</sup>   | 41                   | 440 <sup>+10</sup>     | 9- Oct                |
| 8     | Malda             | 7,698 <sup>+113</sup>      | 6,849+80               | 58 <sup>+1</sup>     | 791 <sup>+32</sup>     | 9- Oct                |
| 9     | Murshidabad       | 6,788 <sup>+76</sup>       | 5,945 <sup>+93</sup>   | 77                   | 766 <sup>-17</sup>     | 9- Oct                |
| 10    | Nadia             | 8,621 <sup>+145</sup>      | 7,417 <sup>+125</sup>  | 104 <sup>+1</sup>    | 1,100 <sup>+19</sup>   | 9- Oct                |
| 11    | Birbhum           | 4,590 <sup>+89</sup>       | 3,984+83               | 35 <sup>+1</sup>     | 571 <sup>+5</sup>      | 9- Oct                |
| 12    | Purulia           | 4,032 <sup>+57</sup>       | 3,538+31               | 24                   | 470+ <sup>26</sup>     | 9- Oct                |
| 13    | Bankura           | 6,181 <sup>+82</sup>       | 5,571 <sup>+59</sup>   | 66 <sup>+1</sup>     | 544 <sup>+22</sup>     | 9- Oct                |
| 14    | Jhargram          | 1,063 <sup>+37</sup>       | 831 <sup>+27</sup>     | 10                   | 222 <sup>+10</sup>     | 9- Oct                |
| 15    | Paschim Medinipur | 10,904+112                 | 9,784+100              | 167 <del>+1</del>    | 953+ <del>11</del>     | 9- Oct                |
| 16    | Purba Medinipur   | 12,155 <sup>+181</sup>     | 10,748 <sup>+91</sup>  | 148 <del>+3</del>    | 1,259 <sup>+87</sup>   | 9- Oct                |
| 17    | Purba Bardhaman   | 5,759 <sup>+95</sup>       | 4,951 <sup>+72</sup>   | 57 <del>+1</del>     | 751 <sup>+22</sup>     | 9- Oct                |
| 18    | Paschim Bardhaman | 8,031 <sup>+98</sup>       | 7,116 <sup>+56</sup>   | 80 <del>+2</del>     | 835 <sup>+40</sup>     | 9- Oct                |
| 19    | Howrah            | 20,320 <sup>+197</sup>     | 18,268 <sup>+206</sup> | 621 <sup>+9</sup>    | 1,431 <sup>-18</sup>   | 9- Oct                |
| 20    | Hooghly           | 14,414 <sup>+131</sup>     | 12,754 <sup>+137</sup> | 254                  | 1,406 <sup>-6</sup>    | 9- Oct                |
| 21    | North 24 Parganas | 58,588 <sup>+756</sup>     | 50,959 <sup>+662</sup> | 1,247 <sup>+12</sup> | 6,382 <sup>+82</sup>   | 9- Oct                |
| 22    | South 24 Parganas | 19,523+ <sup>221</sup>     | 17,228 <sup>+171</sup> | 366 <sup>+7</sup>    | 1,929+43               | 9- Oct                |
| 23    | Kolkata           | 63,686 <sup>+783</sup>     | 55,312 <sup>+621</sup> | 1,861 <sup>+20</sup> | 6,513 <sup>+142</sup>  | 9- Oct                |
| 24    | Other State       | 66                         | 63                     | 3                    | 0                      | 6-June                |
|       | TOTAL             | 2,91,194+ <sup>3,591</sup> | 2,55,838+3,032         | 5,563 <sup>+62</sup> | 29,793 <sup>+497</sup> |                       |

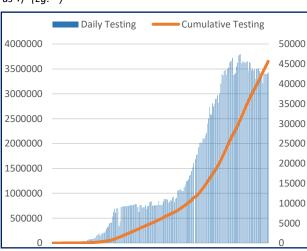
#District Wise data is subject to verification and may change #Daily increase/decrease with respect to previous day is in superscript as +/- (Eg: +4)

VI

DAILY CUMULATIVE ACTIVE COVID-19 CASES



SAMPLES TESTED
(Daily and Cumulative)



17th March to 10th Oct



### WEST BENGAL COVID-19 HEALTH BULLETIN – 10th OCTOBER 2020

VIII

|        |                              |                  |                  | Regular Masks    |            |                      |                    |
|--------|------------------------------|------------------|------------------|------------------|------------|----------------------|--------------------|
| S. No. | Unit Name                    | PPE              | N95/FFP2         |                  | Disposable | Gloves               | Sanitizer          |
|        |                              |                  |                  | Mask             | Mask       |                      | (In ltr.)          |
| 1      | Alipurduar                   | 16,300           | 22,250           | 13,400           | 92,400     | 62,700               | 4,242.0            |
| 2      | Bankura                      | 35,750           | 35,700           | 25,800           | 1,29,550   | 85,200               | 6,348.0            |
| 3      | Birbhum                      | 29,950           | 22,300           | 32,400           | 73,550     | 16,700               | 5,321.0            |
| 4      | Bishnupur HD                 | 10,850           | 24,400           | 52,100           | 1,02,250   | 90,700               | 5,311.0            |
| 5      | Coochbehar                   | 28,600           | 21,950           | 26,700           | 37,100     | 5,700                | 4,104.0            |
| 6      | Dakshin Dinajpur             | 15,900           | 16,650           | 21,500           | 98,100     | 66,200               | 4,821.0            |
| 7      | Darjeeling                   | 36,750           | 33,650           | 22,900           | 30,200     | 8,700                | 4,298.0            |
| 8      | Diamond Harbour HD           | 37,750           | 27,300           | 28,000           | 95,550     | 72,500               | 3,434.0            |
| 9      | Hooghly                      | 47,370           | 37,750           | 45,000           | 1,31,700   | 99,100               | 8,641.0            |
| 10     | Howrah                       | 91,450           | 56,000           | 61,280           | 1,57,050   | 1,80,200             | 5,931.0            |
| 11     | Jalpaiguri                   | 28,300           | 27,100           | 45,300           | 92,000     | 27,700               | 5,013.0            |
| 12     | Jhargram                     | 10,250           | 10,100           | 24,890           | 48,050     | 43,700               | 3,693.0            |
| 13     | Kalimpong                    | 15,650           | 17,900           | 19,000           | 57,550     | 12,200               | 3,670.5            |
| 14     | Malda                        | 22,100           | 19,700           | 26,000           | 69,100     | 78,700               | 6,551.0            |
| 15     | Murshidabad                  | 26,333           | 40,880           | 47,200           | 1,21,100   | 89,200               | 10,080.0           |
| 16     | Nadia                        | 50,070           | 27,240           | 36,800           | 1,18,550   | 1,10,700             | 4,731.0            |
| 17     | North 24 Parganas            | 69,800           | 46,740           | 31,440           | 1,40,000   | 63,700               | 6,733.5            |
| 18     | Basirhat HD                  | 38,820           | 35,730           | 32,280           | 1,29,550   | 1,40,500             | 4,297.0            |
| 19     | Paschim Bardhaman            | 31,650           | 28,600           | 17,580           | 89,000     | 94,900               | 1,707.0            |
| 20     | Paschim Medinipur            | 30,950           | 36,300           | 40,590           | 1,33,050   | 1,19,700             | 6,935.0            |
| 21     | Purba Bardhaman              | 47,150           | 40,700           | 26,800           | 1,11,550   | 1,10,200             | 8,243.0            |
| 22     | Purba Medinipur              | 41,550           | 27,200           | 32,220           | 42,550     | 54,600               | 1,731.0            |
| 23     | Nandigram HD                 | 13,250           | 24,400           | 30,140           | 1,03,550   | 65,700               | 6,329.0            |
| 24     | Purulia                      | 40,950           | 25,600           | 52,700           | 1,22,550   | 98,700               | 6,521.0            |
| 25     | Rampurhat HD                 | 20,150           | 22,300           | 29,300           | 49,550     | 56,500               | 4,337.0            |
| 26     | South 24 Parganas            | 40,950           | 28,100           | 32,900           | 74,750     | 65,900               | 2,141.0            |
| 27     | Uttar Dinajpur               | 34,750           | 35,550           | 43,600           | 93,050     | 93,700               | 5,103.0            |
| 28     | Bankura S MC&H               | 14,000           | 35,150           | 10,200           | 1,47,500   | 1,51,400             | 2,660.0            |
| 29     | Coochbehar MC&H              | 12,300           | 11,900           | 14,600           | 49,000     | 62,000               | 2,692.0            |
| 30     | NB MC&H                      | 34,350           | 73,000           | 20,000           | 1,82,700   |                      | 6,290.0            |
| 31     | Diamond Harbour MC&H         |                  |                  |                  | 1,82,700   | 1,72,000             |                    |
| 32     | Malda MC&H                   | 12,300<br>15,300 | 15,200<br>51,100 | 10,100<br>13,100 | 1,60,500   | 1,19,500<br>1,68,500 | 2,898.0<br>4,568.0 |
|        | Murshidabad MC&H             |                  | -                |                  |            |                      |                    |
| 33     | Bardhaman MC&H               | 26,630           | 51,950           | 14,600           | 1,02,500   | 1,41,000             | 1,940.0<br>2,798.0 |
| 35     |                              | 20,900           | 28,600           | 17,500           | 1,45,000   | 1,57,500             |                    |
|        | Medinipur MC&H               | 39,800           | 53,200           | 31,100           | 2,03,500   | 1,36,000             | 8,498.0            |
| 36     | Purulia MC&H                 | 11,300           | 16,700           | 51,600           | 89,500     | 92,000               | 4,098.0            |
| 37     | Rampurhat MC&H               | 17,400           | 17,400           | 17,600           | 29,000     | 47,500               | 8,148.0            |
| 38     | Raiganj MC&H                 | 12,600           | 11,400           | 13,100           | 38,500     | 57,000               | 1,790.0            |
| 39     | JNM MC&H                     | 17,400           | 20,000           | 24,000           | 45,000     | 38,000               | 2,172.0            |
| 40     | Sagar Dutta MC&H             | 45,020           | 62,330           | 17,600           | 1,27,550   | 1,49,000             | 6,578.0            |
| 41     | ID & BG Hospital             | 41,050           | 46,800           | 20,600           | 81,100     | 63,500               | 2,671.0            |
| 42     | RG Kar MCH                   | 36,850           | 54,000           | 15,800           | 2,40,550   | 2,51,700             | 5,807.0            |
| 43     | NRS MCH                      | 52,250           | 65,500           | 30,300           | 1,57,550   | 1,49,200             | 3,640.0            |
| 44     | IPGMER & SSKMH               | 89,900           | 88,590           | 61,600           | 3,56,550   | 3,45,500             | 11,267.0           |
| 45     | Medical College, Kolkata     | 1,15,450         | 1,09,000         | 20,800           | 2,38,050   | 3,07,500             | 6,812.0            |
| 46     | CNMCH                        | 47,350           | 45,800           | 23,150           | 1,29,500   | 81,000               | 3,472.0            |
| 47     | Other Govt Dept/Institutions | 3,57,401         | 3,22,565         | 1,96,588         | 8,46,851   | 8,10,502             | 45,613.3           |
| 48     | Stock in hand-In Transit     | 5,07,368         | 4,75,765         | 8,25,601         | 2,357      | 1,28,908             | 35,110.9           |
|        | TOTAL                        | 24,40,262        | 24,48,040        | 23,47,359        | 60,40,208  | 56,43,210            | 3,09,790.2         |

<sup>\*</sup>In addition to State supply, local procurement is also done.

37

38

39 40

41

42

43 44

45



### Department of Health & Family Welfare Govt. of West Bengal

#### WEST BENGAL COVID-19 HEALTH BULLETIN - 10th OCTOBER 2020

**Functional WEF** 

Since Beginning 17-Mar 24-Mar 29-Mar 01-Apr 06-Apr 06-Apr 08-Apr 17-Apr 17-Apr 22-Apr 24-Apr 24-Apr 26-Apr 30-Apr 06-May 08-May 12-May 12-May

> 15-May 22-May 22-May 06-Jun 10-Jun 17-Jun 24-Jun 26-Jun 06-Jul 16-Jul 21-Jul 19-May 19-May 20-May 20-May 27-May 03-Jun

18-Jun

14-Aug

12-Sept

20-Sept

24-Sept

24-Sept

01-May

13-May

19-May

RT-PCR

RT-PCR

RT-PCR

RT-PCR

RT-PCR

RT-PCR

**CBNAAT** 

**CBNAAT** 

**TRUENAT** 

18,790

2,818

3,922

1,949

1,780

279

6,852

5,853

1,521

IX

| S. No. | Name of Testing Lab  | Samples<br>Tested | Method of<br>Testing |
|--------|--|-------------------|----------------------|
| 1      | NICED  | 1,26,941          | RT-PCR               |
| 2      | SSKM   | 1,54,001          | RT-PCR               |
| 3      | Medinipur MCH  | 1,21,906          | RT-PCR               |
| 4      | North Bengal MCH   | 1,71,149          | RT-PCR               |
| 5      | School of Tropical Medicine                                | 1,11,859          | RT-PCR               |
| 6      | Apollo Hospital  | 20,541            | RT-PCR               |
| 7      | Tata Medical Centre  | 12,772            | RT-PCR               |
| 8      | Malda MCH  | 1,14,164          | RT-PCR               |
| 9      | Dr. Lal Pathlab  | 1,17,729          | RT-PCR               |
| 10     | Command Hospital   | 15,995            | RT-PCR               |
| 11     | CNCI   | 11,558            | RT-PCR               |
| 12     | RG Kar MCH   | 1,24,586          | RT-PCR               |
| 13     | SURAKSHA   | 73,493            | RT-PCR               |
| 14     | Murshidabad MCH  | 89,368            | RT-PCR               |
| 15     | Peerless   | 26,207            | RT-PCR               |
| 16     | Burdwan MCH  | 91,642            | RT-PCR               |
| 17     | MCH Kolkata  | 54,836            | RT-PCR               |
| 18     | NRS MCH  | 57,449            | RT-PCR               |
| 19     | Sanaka Hospitals   | 67,665            | RT-PCR               |
| 20     | Medica Hospital  | 64,630            | RT-PCR               |
| 21     | Bankura MCH  | 73,927            | RT-PCR               |
| 22     | Suri DH  | 57,623            | RT-PCR               |
| 23     | Coochbehar GMCH  | 49,211            | RT-PCR               |
| 24     | COMJNM Kalyani   | 71,572            | RT-PCR               |
| 25     | Desun Hospital   | 2,540             | RT-PCR               |
| 26     | RN Tagore Hospital   | 10,541            | RT-PCR               |
| 27     | Raigunj MCH  | 39,234            | RT-PCR               |
| 28     | Jagannath Gupta Institute of Medical Sciences              | 1,860             | RT-PCR               |
| 29     | ESI-Postgraduate Institute of Medical Science and Research | 3,672             | RT-PCR               |
| 30     | Remedy Lifecare, Kolkata                                   | 3,684             | RT-PCR               |
| 31     | AMRI Dhakuria  | 17,471            | RT-PCR               |
| 32     | Rampurhat MCH  | 32,711            | RT-PCR               |
| 33     | CNMCH  | 24,192            | RT-PCR               |
| 34     | DH GMCH  | 37,216            | RT-PCR               |
| 35     | COMSDH   | 21,424            | RT-PCR               |
| 36     | Purulia Govt. MCH  | 35,026            | RT-PCR               |

Note: Average tests per CBNAAT and TRUENAT machines are 32 per day and 16 per day respectively

SRL Lab

Probe diagnostics

**Pulse Diagnostics** 

RB Diagnostic Kolkata

Purba Medinipur DH

Repromed Diagnostic Ltd

**AMRI Salt Lake** 

**CMRI** 

Asansol DH



### WEST BENGAL COVID-19 HEALTH BULLETIN – 10<sup>th</sup> OCTOBER 2020

IX

| v      | VEST BENGAL COVID-19 HEALTH BOLL            | LIIIV 10          | OCTOBER              | 2020              |
|--------|---|-------------------|----------------------|-------------------|
| S. No. | Name of Testing Lab                         | Samples<br>Tested | Method of<br>Testing | Functional<br>WEF |
| 46     | Jhargram DH                                 | 1,722             | TRUENAT              | 19-May            |
| 47     | Falakata SSH                                | 3,166             | TRUENAT              | 20-May            |
| 48     | Balurghat DH                                | 1,819             | TRUENAT              | 22-May            |
| 49     | Serampore DH                                | 1,078             | TRUENAT              | 25-May            |
| 50     | Uluberia SSH                                | 1,312             | TRUENAT              | 27-May            |
| 51     | Jangipur SDH                                | 1,104             | TRUENAT              | 27-May            |
| 52     | Egra SDH                                    | 336               | TRUENAT              | 27-May            |
| 53     | MR Bangur Hospital                          | 385               | TRUENAT              | 28-May            |
| 54     | Chanchal SDH                                | 365               | TRUENAT              | 28-May            |
| 55     | Biswa Bangla Krirangan COVID Hospital       | 47,993            | TRUENAT              | 31-May            |
| 56     | Woodlands                                   | 2,728             | CBNAAT               | 11-Jun            |
| 57     | Alipurduar DH                               | 1,541             | TRUENAT              | 16-Jun            |
| 58     | Basirhat DH                                 | 280               | TRUENAT              | 19-Jun            |
| 59     | Anandaloke Sonoscan, Siliguri               | 1,526             | TRUENAT              | 27-Jun            |
| 60     | Gangarampur SDH                             | 756               | CBNAAT               | 16-Jul            |
| 61     | Contai SDH                                  | 286               | TRUENAT              | 20-Jul            |
| 62     | ILS hospital                                | 946               | TRUENAT              | 25-Jul            |
| 63     | Uttar Latabari DH                           | 78                | TRUENAT              | 04-Aug            |
| 64     | Nandigram SSH/DH                            | 499               | TRUENAT              | 04-Aug            |
| 65     | Panskura Hospital                           | 173               | TRUENAT              | 06-Aug            |
| 66     | Chittaranjan Seva Sadan Hospital            | 1,166             | TRUENAT              | 10-Aug            |
| 67     | Dr. PK Saha Hospital, Coochbihar            | 1,209             | TRUENAT              | 11-Aug            |
| 68     | Salt Lake SDH                               | 298               | TRUENAT              | 13-Aug            |
| 69     | Charnock Hospital                           | 893               | TRUENAT              | 14-Aug            |
| 70     | Gabberia SGH                                | 59                | TRUENAT              | 15-Aug            |
| 71     | Spandan Disgnostic Center                   | 2,223             | TRUENAT              | 16-Aug            |
| 72     | Kakdwip SSH                                 | 79                | TRUENAT              | 17-Aug            |
| 73     | Mal SSH                                     | 48                | TRUENAT              | 18-Aug            |
| 74     | Howrah DH                                   | 81                | TRUENAT              | 21-Aug            |
| 75     | Sagardighi SSH                              | 2                 | TRUENAT              | 2-Sept            |
| 76     | Domkal SSH                                  | 70                | TRUENAT              | 6-Sept            |
| 77     | Udaynarayanpur SGH Howrah                   | 13                | TRUENAT              | 7- Sept           |
| 78     | GD Hospital & Diabetes Institute, Howrah    | 265               | CBNAAT               | 8-Sept            |
| 79     | Nightingale Diagnostic & Medicare Centre    | 337               | TRUENAT              | 12-Sept           |
| 80     | Bhagirathi Neotia Woman * Child Care Centre | 39                | CBNAAT               | 16-Sept           |
| 81     | Krishnanagar DTC                            | 3                 | TRUENAT              | 29-Sept           |
| 82     | Mission Hospital, Durgapur                  | 328               | TRUENAT              | 29-Sept           |
| 83     | Medinova, Kolkata                           | 240               | TRUENAT              | 1-Oct             |
| 84     | Specialist Clinic & Diagnostic, Barasat     | 365               | TRUENAT              | 1-Oct             |
| 85     | MSS Bansal Medical, Kolkata                 | 153               | TRUENAT              | 2-Oct             |
| 86     | TLJ, SGH, Howrah                            | 5                 | TRUENAT              | 2-Oct             |
| 87     | Narayan Memorial Hospital, Kolkata          | 30                | TRUENAT              | 2-Oct             |
| 88     | Kalimpong DH                                | 82                | TRUENAT              | 6-Oct             |
| 89     | Mirik BPHC, Darjeeling                      | 17                | TRUENAT              | 9-Oct             |
| 90     | Antigen Test done within the State          | 13,51,104         | -                    | -                 |
| 91     | Samples Tested in Labs Outside the State    | 69,628            | RT-PCR               | -                 |
|        |   |                   |                      |                   |

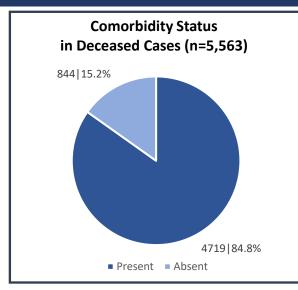
36,50,989

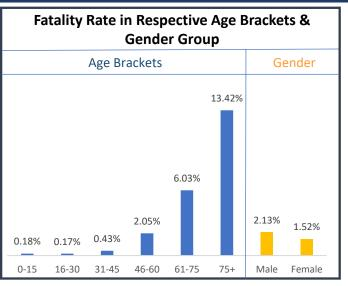
Note: Average tests per CBNAAT and TRUENAT machines are 32 per day and 16 per day respectively

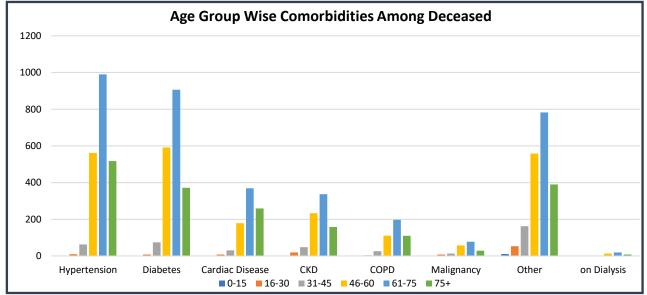
**TOTAL** 

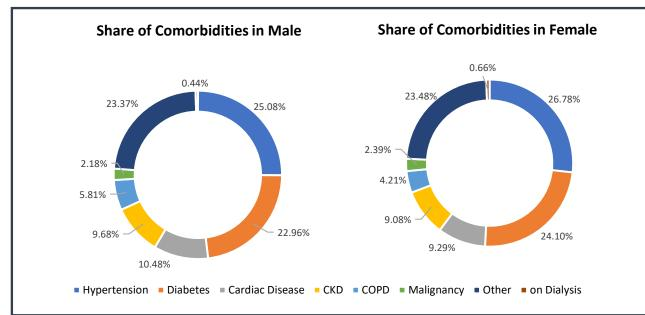


#### WEST BENGAL COVID-19 HEALTH BULLETIN - 10th OCTOBER 2020











#### WEST BENGAL COVID-19 HEALTH BULLETIN – 10th OCTOBER 2020

| >      |
|--------|
| SUPPLY |
|        |
| Z      |
| PME    |
| Δ.     |

| S. No | Equipment                  | Ordered by<br>State Govt. | Received<br>Yesterday | Total Received by State Govt. | Order<br>Pending |
|-------|----------------------------|---------------------------|-----------------------|-------------------------------|------------------|
| 1     | PPEs                       | 29.10 L                   | 5,000                 | 23.69 L                       | 5.41 L           |
| 2     | N95/FFP2 Masks             | 36.20 L                   | 10,000                | 23.52 L                       | 12.68 L          |
| 3     | Regular Masks              | 69.50 L                   | 30,000                | 63.60 L                       | 5.90 L           |
| 4     | Hand Sanitizers (In Ltrs.) | 3.01 L                    | 1,000                 | 2,92,000                      | 9,000            |
| 5     | Gloves                     | 64.50 L                   | 20,000                | 53.30 L                       | 11.20 L          |
| 6     | Thermal Guns               | 20,000                    | NIL                   | 20,000                        | NIL              |

XII

1. Dedicated COVID-19 Helpline: 1800 313 444 222

2. Direct Telemedicine Line: 033 23576001

033 40902929 3. Ambulance Service:

4. COVID Telemedicine App "Covid Telemedicine WB" on Google Play Store

These services include allocation of beds in Govt. hospitals and Safe Homes

Telemedicine for citizens at large and those in home isolation

Ambulance service includes guidance and provision of Govt. ambulance

5. Tele-Psychological counselling services have started since August 1st, 2020.

| General Queries                |              |  |           |  |  |
|--------------------------------|--------------|--|-----------|--|--|
|                                | Α            | Total Queries addressed in last 24 hours               | 3,429     |  |  |
| T                              | В            | Total Queries addressed till 9 <sup>th</sup> October   | 12,87,992 |  |  |
|                                | Telemedicine |  |           |  |  |
| 2                              | Α            | Total consultations given in last 24 hours             | 3,973     |  |  |
| 2                              | В            | Total consultations given till 9 <sup>th</sup> October | 3,11,278  |  |  |
| Ambulance Services             |              |  |           |  |  |
| 3                              | Α            | Ambulances assigned in last 24 hours                   | 501       |  |  |
| 3                              | В            | Total calls received in last 24 hours                  | 513       |  |  |
| Tele-Psychological Counselling |              |  |           |  |  |
|                                | Α            | Counselling given in last 24 hours                     | 1,207     |  |  |
| 4                              | В            | Counselling given till 9 <sup>th</sup> October         | 91,868    |  |  |

#### **State Government Interventions:**

- Status of availability of beds for COVID positive patients in government and private hospitals is available at Health & FW Department's website: www.wbhealth.gov.in
- Safe Homes: An initiative by the Government of West Bengal for care and treatment of asymptomatic/mild symptomatic COVID patients for whom home isolation is not possible /advisable
- As per State Government advisory Satellite Health Facilities are being developed by private hospitals in close vicinity of their hospitals as separate health facility for treatment of asymptomatic/mild symptomatic COVID patients. This intervention is expected to free beds in the hospitals for serious patients.

All the guidelines and orders relating to Covid-19 are posted on www.wbhealth.gov.in

You can follow us on:

Facebook at: https://www.facebook.com/wbdhfw/

Twitter at: <a href="https://twitter.com/wbdhfw">https://twitter.com/wbdhfw</a>