

Active COVID-19 Cases as on 9th October: 29,296

| S. No | Subject | Number |
|-------|---|-------------------|
| 1 | Total COVID-19 Cases till 8 th October | 2,84,030 |
| 2 | New COVID-19 Cases on 9 th October | 3,573 |
| 3 | Total COVID-19 Cases till 9 th October (1+2) | 2,87,603 |
| 4 | Total Discharged | 2,52,806 (+3,069) |
| 5 | Total Deaths as on 9 th October* | 5,501 (+62) |
| 6 | Active COVID-19 Cases as on 9th October | 29,296 (+442) |
| 7 | Discharge Rate (4/3) | 87.90% |

Note: All figures updated till 9AM, 9th October

#Daily increase/decrease with respect to previous day is shown as (+/-)

*Complete analysis can be referred from Section X, (Page no. 5)

| S. No | Subject | Number |
|-------|---|-----------|
| 1 | Samples Tested till 8 th October | 35,65,602 |
| 2 | Samples Tested on 9th October | 42,532 |
| 3 | Total Number of Samples Tested till 9 th October (1+2) | 36,08,134 |
| 4 | Tests per Million population | 40,090 |
| 5 | % of Positive Cases out of Samples Tested | 7.97% |
| 6 | Total Testing Laboratories* | 88 |
| 7 | Testing Laboratories added this week | 4 |
| 8 | Testing Laboratories pending approval | 1 |

*Detailed breakup of these laboratories is given on Page 4 and Page 5

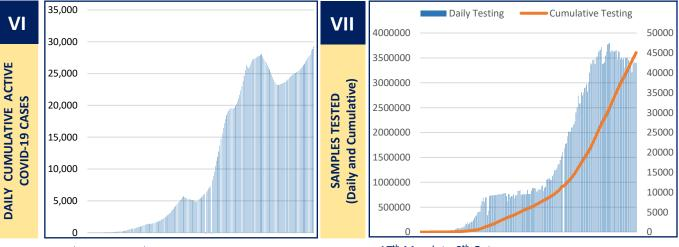
| S. No | Subject | Number |
|-------|--|--------|
| 1 | Total Number of Hospitals dedicated for treating COVID-19 | 92 |
| 2 | Total Number of Govt. Hospitals dedicated for treating COVID-19 | 37 |
| 3 | Total Number of Pvt. Hospitals requisitioned for treating COVID-19 | 55 |
| 4 | Total Number of earmarked COVID-19 Beds | 12,715 |
| 5 | % Occupancy in COVID Beds | 37.59% |
| 6 | Total ICU Beds in the COVID Hospitals | 1,243 |
| 7 | Total Number of Ventilators in the COVID Hospitals | 790 |

| | Institutional Quarantine | | | | |
|---|---|----------|--|--|--|
| 1 | Total Govt. Quarantine Centres | 582 | | | |
| 2 | Total number of people in Govt. Quarantine Centres | 2,421 | | | |
| 3 | Total number of people released from Govt. Quarantine Centres | 1,07,798 | | | |
| | Home Quarantine | | | | |
| 1 | Total Home Quarantined People | 7,55,680 | | | |
| 2 | Total number of people currently in Home Quarantine | 82,401 | | | |
| 3 | Total number of people released from Home Quarantine | 6,73,279 | | | |
| | Safe Homes | | | | |
| 1 | Total Number of Safe Homes | 200 | | | |
| 2 | Total Number of Beds in Safe Homes | 11,507 | | | |
| 3 | Total Number of Patients in Safe Homes currently | 1,376 | | | |



| | 1 | 2 | 3 | 4 | 5 | 6 = 3-4-5 | 7 |
|--------------------|-------|-------------------|----------------------------|----------------------------|----------------------|-------------------------|-----------------------|
| V | S. No | District | Total Cases | Total Discharged | Total Deaths | Total Active Cases | Last Reported Case |
| | 1 | Alipurduar | 5,276 ⁺⁸³ | 4,639+74 | 66 <mark>+1</mark> | 571 ⁺⁸ | 8- Oct |
| | 2 | Coochbehar | 6,598 ⁺⁹⁸ | 5,763 ⁺⁸⁶ | 43 | 792 ⁺¹² | 8- Oct |
| | 3 | Darjeeling | 8,747 ⁺¹¹³ | 7,809 ⁺⁹³ | 117 <mark>+2</mark> | 821 ⁺¹⁸ | 8- Oct |
| | 4 | Kalimpong | 1,120 ⁺²⁹ | 964 ⁺¹⁵ | 8 ⁺¹ | 148 ⁺¹³ | 8- Oct |
| | 5 | Jalpaiguri | 6,781 ⁺⁶⁷ | 6,001 ⁺⁷³ | 65 | 715 ⁻⁶ | 8- Oct |
| | 6 | Uttar Dinajpur | 4,011 ⁺³⁹ | 3,573+ ⁵ | 42 +1 | 396+ ³³ | 8- Oct |
| | 7 | Dakshin Dinajpur | 5,824 ⁺⁶⁵ | 5,353 ⁺⁴⁵ | 41 ⁺¹ | 430 ⁺¹⁹ | 8- Oct |
| | 8 | Malda | 7,585 ⁺¹²⁰ | 6,769 ⁺⁸⁸ | 57 +1 | 759 <mark>+31</mark> | 8- Oct |
| #L | 9 | Murshidabad | 6,712 ⁺⁶⁶ | 5,852 ⁺⁹¹ | 77+4 | 783 ⁻²⁹ | 8- Oct |
| PH | 10 | Nadia | 8,476 ⁺¹⁴⁰ | 7,292 ⁺¹¹³ | 103 | 1,081 ⁺²⁷ | 8- Oct |
| DISTRICT SNAPSHOT# | 11 | Birbhum | 4,501 ⁺⁷¹ | 3,901 ⁺⁸⁸ | 34 <mark>+1</mark> | 566 ⁻¹⁸ | 8- Oct |
| SNJ | 12 | Purulia | 3,975 ⁺²⁸ | 3,507 ⁺⁵⁸ | 24 | 444 -30 | 8- Oct |
| 5 | 13 | Bankura | 6,099 ⁺⁷⁶ | 5,512 ⁺⁶⁰ | 65 <mark>+2</mark> | 522 ⁺¹⁴ | 8- Oct |
| TRI | 14 | Jhargram | 1,026 ⁺²⁴ | 804 ⁺¹⁸ | 10 | 212 <mark>+6</mark> | 8- Oct |
| .SIC | 15 | Paschim Medinipur | 10,792 <mark>+101</mark> | 9,684 ⁺¹³⁵ | 166 <mark>+6</mark> | 942-40 | 8- Oct |
| | 16 | Purba Medinipur | 11,974 ⁺¹⁰³ | 10,657 ⁺¹⁴¹ | 145 <mark>+1</mark> | 1,172 ⁻³⁹ | 8- Oct |
| | 17 | Purba Bardhaman | 5,664 ⁺⁸² | 4,879 ⁺⁸⁹ | 56 | 729 ⁻⁷ | 8- Oct |
| | 18 | Paschim Bardhaman | 7,933 <mark>+111</mark> | 7,060+77 | 78 +1 | 795 <mark>+33</mark> | 8- Oct |
| | 19 | Howrah | 20,123 ⁺²⁴² | 18,062+154 | 612 ⁺⁶ | 1,449 <mark>+82</mark> | 8- Oct |
| | 20 | Hooghly | 14,283 ⁺¹⁷³ | 12,617 ⁺¹⁴⁴ | 254 ⁺⁵ | 1,412 ⁺²⁴ | 8- Oct |
| | 21 | North 24 Parganas | 57,832 ⁺⁷⁵¹ | 50,297 ⁺⁶⁷³ | 1,235 ⁺¹³ | 6,300 ⁺⁶⁵ | 8- Oct |
| | 22 | South 24 Parganas | 19,302 ⁺²¹⁹ | 17,057+103 | 359 *3 | 1,886 <mark>+113</mark> | 8- Oct |
| | 23 | Kolkata | 62,903 ⁺⁷⁷² | 54,691 ⁺⁶⁴⁶ | 1,841 ⁺¹³ | 6,371 <mark>+113</mark> | 8- Oct |
| | 24 | Other State | 66 | 63 | 3 | 0 | 6-June |
| | | TOTAL | 2,87,603 ^{+3,573} | 2,52,806 ^{+3,069} | 5,501 ⁺⁶² | 29,296 ⁺⁴⁴² | |

#District Wise data is subject to verification and may change #Daily increase/decrease with respect to previous day is in superscript as +/- (Eg: +4)



17th March to 9th Oct

17th March to 9th Oct



Department of Health & Family Welfare Govt. of West Bengal

WEST BENGAL COVID-19 HEALTH BULLETIN – 9th OCTOBER 2020

| | | | | | Regula | r Masks | | |
|---|--------|--|-----------|-----------|-----------|------------|-----------|------------|
| VIII | S. No. | Unit Name | PPE | N95/FFP2 | - | Disposable | Gloves | Sanitizer |
| | | | | | Mask | Mask | | (In ltr.) |
| | 1 | Alipurduar | 16,300 | 22,250 | 13,400 | 92,400 | 62,700 | 4,242.0 |
| | 2 | Bankura | 35,750 | 35,700 | 25,800 | 1,29,550 | 85,200 | 6,348.0 |
| | 3 | Birbhum | 29,950 | 22,300 | 32,400 | 73,550 | 16,700 | 5,321.0 |
| | 4 | Bishnupur HD | 10,850 | 24,400 | 52,100 | 1,02,250 | 90,700 | 5,311.0 |
| | 5 | Coochbehar | 28,600 | 21,950 | 26,700 | 37,100 | 5,700 | 4,104.0 |
| | 6 | Dakshin Dinajpur | 15,900 | 16,650 | 21,500 | 98,100 | 66,200 | 4,821.0 |
| | 7 | Darjeeling | 36,750 | 33,650 | 22,900 | 30,200 | 8,700 | 4,298.0 |
| | 8 | Diamond Harbour HD | 37,750 | 27,300 | 28,000 | 95,550 | 72,500 | 3,434.0 |
| | 9 | Hooghly | 47,370 | 37,750 | 45,000 | 1,31,700 | 99,100 | 8,641.0 |
| | 10 | Howrah | 91,450 | 56,000 | 61,280 | 1,57,050 | 1,80,200 | 5,931.0 |
| | 11 | Jalpaiguri | 28,300 | 27,100 | 45,300 | 92,000 | 27,700 | 5,013.0 |
| | 12 | Jhargram | 10,250 | 10,100 | 24,890 | 48,050 | 43,700 | 3,693.0 |
| | 13 | Kalimpong | 15,650 | 17,900 | 19,000 | 57,550 | 12,200 | 3,670.5 |
| | 14 | Malda | 22,100 | 19,700 | 26,000 | 69,100 | 78,700 | 6,551.0 |
| | 15 | Murshidabad | 26,333 | 40,880 | 47,200 | 1,21,100 | 89,200 | 10,080.0 |
| | 16 | Nadia | 50,070 | 27,240 | 36,800 | 1,18,550 | 1,10,700 | 4,731.0 |
| Ξ | 17 | North 24 Parganas | 65,800 | 46,740 | 31,440 | 1,40,000 | 59,700 | 6,433.5 |
| Ξ | 18 | Basirhat HD | 38,820 | 35,730 | 32,280 | 1,29,550 | 1,40,500 | 4,297.0 |
| LA I | 19 | Paschim Bardhaman | 31,650 | 28,600 | 17,580 | 89,000 | 94,900 | 1,707.0 |
| N | 20 | Paschim Medinipur | 30,950 | 36,300 | 40,590 | 1,33,050 | 1,19,700 | 6,935.0 |
| C. | 21 | Purba Bardhaman | 47,150 | 40,700 | 26,800 | 1,11,550 | 1,10,200 | 8,243.0 |
| کر | 22 | Purba Medinipur | 41,550 | 27,200 | 32,220 | 42,550 | 54,600 | 1,731.0 |
| PPL | 23 | Nandigram HD | 13,250 | 24,400 | 30,140 | 1,03,550 | 65,700 | 6,329.0 |
| SUI | 24 | Purulia | 40,950 | 25,600 | 52,700 | 1,22,550 | 98,700 | 6,521.0 |
| Ł | 25 | Rampurhat HD | 20,150 | 22,300 | 29,300 | 49,550 | 56,500 | 4,337.0 |
| ME | 26 | South 24 Parganas | 40,950 | 28,100 | 32,900 | 74,750 | 65,900 | 2,141.0 |
| Idi | 27 | Uttar Dinajpur | 34,750 | 35,550 | 43,600 | 93,050 | 93,700 | 5,103.0 |
| g | 28 | Bankura S MC&H | 14,000 | 35,150 | 10,200 | 1,47,500 | 1,51,400 | 2,660.0 |
| JNIT WISE EQUIPMENT SUPPLY (CUMULATIVE) | 29 | Coochbehar MC&H | 12,300 | 11,900 | 14,600 | 49,000 | 62,000 | 2,692.0 |
| Ň | 30 | NB MC&H | 34,350 | 73,000 | 20,000 | 1,82,700 | 1,72,000 | 6,290.0 |
| E . | 31 | Diamond Harbour MC&H | 12,300 | 15,200 | 10,100 | 1,24,500 | 1,19,500 | 2,898.0 |
| 5 | 32 | Malda MC&H | 15,300 | 51,100 | 13,100 | 1,60,500 | 1,68,500 | 4,568.0 |
| | 33 | Murshidabad MC&H | 26,630 | 51,950 | 14,600 | 1,02,500 | 1,41,000 | 1,940.0 |
| | 34 | Bardhaman MC&H | 20,900 | 28,600 | 17,500 | 1,45,000 | 1,57,500 | 2,798.0 |
| | 35 | Medinipur MC&H | 39,800 | 53,200 | 31,100 | 2,03,500 | 1,36,000 | 8,498.0 |
| | 36 | Purulia MC&H | 11,300 | 16,700 | 51,600 | 89,500 | 92,000 | 4,098.0 |
| | 37 | Rampurhat MC&H | 17,400 | 17,400 | 17,600 | 29,000 | 47,500 | 8,148.0 |
| | 38 | Raiganj MC&H | 12,600 | 11,400 | 13,100 | 38,500 | 57,000 | 1,790.0 |
| | 39 | JNM MC&H | 17,400 | 20,000 | 24,000 | 45,000 | 38,000 | 2,172.0 |
| | 40 | Sagar Dutta MC&H | 45,020 | 62,330 | 17,600 | 1,27,550 | 1,49,000 | 6,578.0 |
| | 41 | ID & BG Hospital | 41,050 | 46,800 | 20,600 | 81,100 | 63,500 | 2,671.0 |
| | 42 | RG Kar MCH | 36,850 | 54,000 | 15,800 | 2,40,550 | 2,51,700 | 5,807.0 |
| | 43 | NRS MCH | 52,250 | 65,500 | 30,300 | 1,57,550 | 1,49,200 | 3,640.0 |
| | 44 | IPGMER & SSKMH | 89,900 | 88,590 | 61,600 | 3,50,550 | 3,45,500 | 11,267.0 |
| | 45 | Medical College, Kolkata | 1,15,450 | 1,09,000 | 20,800 | 2,28,050 | 3,07,500 | 6,812.0 |
| | 46 | CNMCH | 47,350 | 45,800 | 23,150 | 1,29,500 | 81,000 | 3,472.0 |
| | 47 | Other Govt Dept/Institutions | 3,57,401 | 3,19,565 | 1,96,588 | 8,34,101 | 8,08,502 | 45,413.3 |
| | 48 | Stock in hand-In Transit | 5,06,368 | 4,68,765 | 8,25,601 | 1,107 | 1,14,908 | 34,610.9 |
| | | TOTAL ddition to State supply, local procur | 24,35,262 | 24,38,040 | 23,47,359 | 60,10,208 | 56,23,210 | 3,08,790.2 |

*In addition to State supply, local procurement is also done.



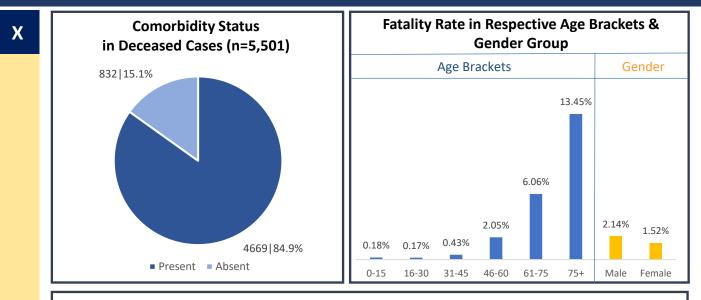
| IX | S. No. | Name of Testing Lab | Samples Tested | Method of Testing | Functional WEF |
|-------------------------|--------|--|-------------------|----------------------|-----------------|
| | 1 | NICED | 1,26,695 | RT-PCR | Since Beginning |
| | 2 | SSKM | 1,52,906 | RT-PCR | 17-Mar |
| | 3 | Medinipur MCH | 1,21,008 | RT-PCR | 24-Mar |
| | 4 | North Bengal MCH | 1,69,514 | RT-PCR | 29-Mar |
| | 5 | School of Tropical Medicine | 1,10,870 | RT-PCR | 01-Apr |
| | 6 | Apollo Hospital | 20,360 | RT-PCR | 06-Apr |
| | 7 | Tata Medical Centre | 12,719 | RT-PCR | 06-Apr |
| | 8 | Malda MCH | 1,13,112 | RT-PCR | 08-Apr |
| | 9 | Dr. Lal Pathlab | 1,16,912 | RT-PCR | 17-Apr |
| | 10 | Command Hospital | 15,851 | RT-PCR | 17-Apr |
| | 11 | CNCI | 11,423 | RT-PCR | 22-Apr |
| | 12 | RG Kar MCH | 1,23,575 | RT-PCR | 24-Apr |
| | 13 | SURAKSHA | 73,071 | RT-PCR | 24-Apr |
| | 14 | Murshidabad MCH | 88,744 | RT-PCR | 26-Apr |
| | 15 | Peerless | 26,009 | RT-PCR | 30-Apr |
| | 16 | Burdwan MCH | 91,183 | RT-PCR | 06-May |
| | 17 | MCH Kolkata | 54,355 | RT-PCR | 08-May |
| | 18 | NRS MCH | 56,833 | RT-PCR | 12-May |
| | 19 | Sanaka Hospitals | 67,403 | RT-PCR | 12-May |
| ABS | 20 | Medica Hospital | 64,049 | RT-PCR | 15-May |
| D D | 21 | Bankura MCH | 73,272 | RT-PCR | 22-May |
| NIT | 22 | Suri DH | 56,946 | RT-PCR | 22-May |
| DETAILS OF TESTING LABS | 23 | Coochbehar GMCH | 48,275 | RT-PCR | 06-Jun |
| Ъ | 24 | COMJNM Kalyani | 70,700 | RT-PCR | 10-Jun |
| ILS | 25 | Desun Hospital | 2,516 | RT-PCR | 17-Jun |
| ETA | 26 | RN Tagore Hospital | 10,465 | RT-PCR | 24-Jun |
| ō | 27 | Raigunj MCH | 38,921 | RT-PCR | 26-Jun |
| | 28 | Jagannath Gupta Institute of Medical Sciences | 1,828 | RT-PCR | 06-Jul |
| | 29 | ESI-Postgraduate Institute of Medical Science and Research | 3,622 | RT-PCR | 16-Jul |
| | 30 | Remedy Lifecare, Kolkata | 3,663 | RT-PCR | 21-Jul |
| | 31 | AMRI Dhakuria | 17,279 | RT-PCR | 19-May |
| | 32 | Rampurhat MCH | 32,363 | RT-PCR | 19-May |
| | 33 | СММСН | 23,897 | RT-PCR | 20-May |
| | 34 | DH GMCH | 36,630 | RT-PCR | 20-May |
| | 35 | COMSDH | 21,190 | RT-PCR | 27-May |
| | 36 | Purulia Govt. MCH | 34,699 | RT-PCR | 03-Jun |
| | 37 | SRL Lab | 18,368 | RT-PCR | 18-Jun |
| | 38 | Probe diagnostics | 2,721 | RT-PCR | 14-Aug |
| | 39 | Pulse Diagnostics | 3,655 | RT-PCR | 12-Sept |
| | 40 | RB Diagnostic Kolkata | 1,692 | RT-PCR | 20-Sept |
| | 41 | Purba Medinipur DH | 1,631 | RT-PCR | 24-Sept |
| | 42 | Repromed Diagnostic Ltd | 279 | RT-PCR | 24-Sept |
| | 43 | AMRI Salt Lake | 6,769 | CBNAAT | 01-May |
| | 44 | CMRI | 5,782 | CBNAAT | 13-May |
| | 45 | Asansol DH | 1,507 | TRUENAT | 19-May |

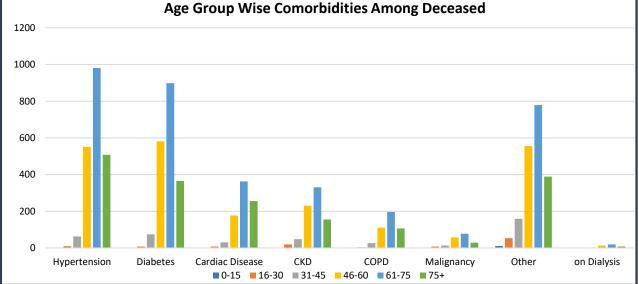
Note: Average tests per CBNAAT and TRUENAT machines are 32 per day and 16 per day respectively



| IX | S. No. | Name of Testing Lab | Samples Tested | Method of Testing | Functional WEF |
|-------------------------|--------|---|-------------------|----------------------|-------------------|
| | 46 | Jhargram DH | 1,706 | TRUENAT | 19-May |
| | 47 | Falakata SSH | 3,149 | TRUENAT | 20-May |
| | 48 | Balurghat DH | 1,816 | TRUENAT | 22-May |
| | 49 | Serampore DH | 1,078 | TRUENAT | 25-May |
| | 50 | Uluberia SSH | 1,307 | TRUENAT | 27-May |
| | 51 | Jangipur SDH | 1,098 | TRUENAT | 27-May |
| | 52 | Egra SDH | 336 | TRUENAT | 27-May |
| | 53 | MR Bangur Hospital | 385 | TRUENAT | 28-May |
| | 54 | Chanchal SDH | 365 | TRUENAT | 28-May |
| | 55 | Biswa Bangla Krirangan COVID Hospital | 47,464 | TRUENAT | 31-May |
| | 56 | Woodlands | 2,728 | CBNAAT | 11-Jun |
| | 57 | Alipurduar DH | 1,541 | TRUENAT | 16-Jun |
| | 58 | Basirhat DH | 275 | TRUENAT | 19-Jun |
| | 59 | Anandaloke Sonoscan, Siliguri | 1,477 | TRUENAT | 27-Jun |
| | 60 | Gangarampur SDH | 747 | CBNAAT | 16-Jul |
| | 61 | Contai SDH | 286 | TRUENAT | 20-Jul |
| | 62 | ILS hospital | 940 | TRUENAT | 25-Jul |
| | 63 | Uttar Latabari DH | 78 | TRUENAT | 04-Aug |
| | 64 | Nandigram SSH/DH | 486 | TRUENAT | 04-Aug |
| S | 65 | Panskura Hospital | 172 | TRUENAT | 06-Aug |
| ۲ | 66 | Chittaranjan Seva Sadan Hospital | 294 | TRUENAT | 10-Aug |
| 5 N | 67 | Dr. PK Saha Hospital, Coochbihar | 1,189 | TRUENAT | 11-Aug |
| STI | 68 | Salt Lake SDH | 294 | TRUENAT | 13-Aug |
| Ë | 69 | Charnock Hospital | 880 | TRUENAT | 14-Aug |
| DETAILS OF TESTING LABS | 70 | Gabberia SGH | 53 | TRUENAT | 15-Aug |
| AIL | 71 | Spandan Disgnostic Center | 2,169 | TRUENAT | 16-Aug |
| E | 72 | Kakdwip SSH | 79 | TRUENAT | 17-Aug |
| - | 73 | Mal SSH | 48 | TRUENAT | 18-Aug |
| | 74 | Howrah DH | 80 | TRUENAT | 21-Aug |
| | 75 | Sagardighi SSH | 2 | TRUENAT | 2-Sept |
| | 76 | Domkal SSH | 66 | TRUENAT | 6-Sept |
| | 77 | Udaynarayanpur SGH Howrah | 13 | TRUENAT | 7- Sept |
| | 78 | GD Hospital & Diabetes Institute, Howrah | 250 | CBNAAT | 8-Sept |
| | 79 | Nightingale Diagnostic & Medicare Centre | 319 | TRUENAT | 12-Sept |
| | 80 | Bhagirathi Neotia Woman * Child Care Centre | 36 | CBNAAT | 16-Sept |
| | 81 | Krishnanagar DTC | 3 | TRUENAT | 29-Sept |
| | 82 | Mission Hospital, Durgapur | 231 | TRUENAT | 29-Sept |
| | 83 | Medinova, Kolkata | 209 | TRUENAT | 1-Oct |
| | 84 | Specialist Clinic & Diagnostic, Barasat | 365 | TRUENAT | 1-Oct |
| | 85 | MSS Bansal Medical, Kolkata | 153 | TRUENAT | 2-Oct |
| | 86 | TLJ, SGH, Howrah | 5 | TRUENAT | 2-Oct |
| | 87 | Narayan Memorial Hospital, Kolkata | 26 | TRUENAT | 2-Oct |
| | 88 | Kalimpong DH | 57 | TRUENAT | 6-Oct |
| | 89 | Antigen Test done within the State | 13,30,169 | - | - |
| | 90 | Samples Tested in Labs Outside the State | 68,448 | RT-PCR | - |
| | | TOTAL | 36,08,134 | | |

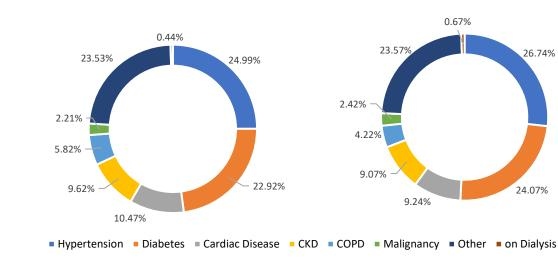






Share of Comorbidities in Male

Share of Comorbidities in Female





XI

EQUIPMENT SUPPLY

XII

DEDICATED COVID-19 HELPLINE (24 X 7)

WEST BENGAL COVID-19 HEALTH BULLETIN – 9th OCTOBER 2020

| I | S. No | Equipment | Ordered by State Govt. | Received Yesterday | Total Received by State Govt. | Order Pending |
|----|-------|----------------------------|---------------------------|-----------------------|----------------------------------|------------------|
| | 1 | PPEs | 29.10 L | 5,000 | 23.64 L | 5.46 L |
| | 2 | N95/FFP2 Masks | 36.20 L | 10,000 | 23.42 L | 12.78 L |
| - | 3 | Regular Masks | 69.50 L | 40,000 | 63.30 L | 6.20 L |
| | 4 | Hand Sanitizers (In Ltrs.) | 3.01 L | 1,000 | 2,91,000 | 10,000 |
| | 5 | Gloves | 64.50 L | 40,000 | 53.10 L | 11.40 L |
| Į. | 6 | Thermal Guns | 20,000 | NIL | 20,000 | NIL |

1. Dedicated COVID-19 Helpline : 1800 313 444 222

- 2. Direct Telemedicine Line : 033 23576001
- 3. Ambulance Service : 033 40902929
- 4. COVID Telemedicine App "Covid Telemedicine WB" on Google Play Store
- · These services include allocation of beds in Govt. hospitals and Safe Homes
- Telemedicine for citizens at large and those in home isolation
- Ambulance service includes guidance and provision of Govt. ambulance
- 5. Tele-Psychological counselling services have started since August 1st, 2020.

| | General Queries | | | | | |
|---|--------------------------------|--|-----------|--|--|--|
| 1 | Α | Total Queries addressed in last 24 hours | 3,365 | | | |
| Ţ | В | Total Queries addressed till 8 th October | 12,84,627 | | | |
| | | Telemedicine | | | | |
| 2 | А | Total consultations given in last 24 hours | 3,894 | | | |
| 2 | В | Total consultations given till 8 th October | 3,07,384 | | | |
| | | Ambulance Services | | | | |
| 3 | Α | Ambulances assigned in last 24 hours | 502 | | | |
| 3 | В | Total calls received in last 24 hours | 515 | | | |
| | Tele-Psychological Counselling | | | | | |
| 4 | А | Counselling given in last 24 hours | 1,163 | | | |
| 4 | В | Counselling given till 8 th October | 90,705 | | | |

State Government Interventions :

- Status of availability of beds for COVID positive patients in government and private hospitals is available at Health & FW Department's website: <u>www.wbhealth.gov.in</u>
- Safe Homes : An initiative by the Government of West Bengal for care and treatment of asymptomatic/mild symptomatic COVID patients for whom home isolation is not possible /advisable
- As per State Government advisory Satellite Health Facilities are being developed by private hospitals in close vicinity of their hospitals as separate health facility for treatment of asymptomatic/mild symptomatic COVID patients. This intervention is expected to free beds in the hospitals for serious patients.

All the guidelines and orders relating to Covid-19 are posted on <u>www.wbhealth.gov.in</u> You can follow us on :

Facebook at: <u>https://www.facebook.com/wbdhfw/</u> Twitter at: <u>https://twitter.com/wbdhfw</u>