

Active COVID-19 Cases as on 5th February: 4,992

S. No	Subject	Number
1	Total COVID-19 Cases till 4 th February	5,70,787
2	New COVID-19 Cases on 5 th February	194
3	Total COVID-19 Cases till 5 th February (1+2)	5,70,981
4	Total Discharged	5,55,788 (+297)
5	Total Deaths as on 5 th February*	10,201 (+2)
6	Active COVID-19 Cases as on 5 th February	4,992 (-105)
7	Discharge Rate (4/3)	97.34%

Note: All figures updated till 9AM, 5th February

#Daily increase/decrease with respect to previous day is shown as (+/-)

*Complete analysis can be referred from Section X, (Page no. 5)

S. No	Subject	Number
1	Samples Tested till 4 th February	80,81,172
2	Samples Tested on 5 th February	23,167
3	Total Number of Samples Tested till 5 th February (1+2)	81,04,339
4	Tests per Million population	90,048
5	% of Positive Cases out of Samples Tested	7.05%
6	Total Testing Laboratories*	103
7	Testing Laboratories added this week	0
8	Testing Laboratories pending approval	1

*Detailed breakup of these laboratories is given on **Page 4 and Page 5**

S. No	Subject	Number
1	Total Number of Hospitals dedicated for treating COVID-19	69
2	Total Number of Govt. Hospitals dedicated for treating COVID-19	44
3	Total Number of Pvt. Hospitals requisitioned for treating COVID-19	25
4	Total Number of earmarked COVID-19 Beds	8,727
5	% Occupancy in COVID Beds	4.18%
6	Total ICU/HDU Beds in the COVID Hospitals	2,319
7	Total Number of Ventilators in the COVID Hospitals	1,279

IV QUARANTINE DETAILS

Home Quarantine					
1	Total Home Quarantined People	14,24,340			
2	Total number of people currently in Home Quarantine	57,825			
3	Total number of people released from Home Quarantine	13,66,515			
1	Total Number of Safe Homes	200			
2	Total Number of Beds in Safe Homes	11,507			
3	Total Number of Patients in Safe Homes currently	9			

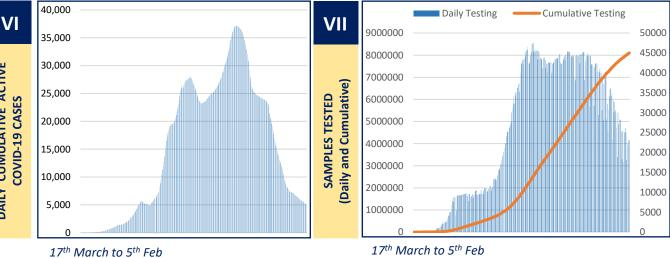
Π

INFRASTRUCTURE DETAILS



	1	2	3	4	5	6 = 3-4-5	7
V	S. No	District	Total Cases	Total Discharged	Total Deaths	Total Active Cases	Last Reported Case
	1	Alipurduar	7,701 ⁺¹	7,586 ⁺²	86	29 ⁻¹	4- Feb
	2	Coochbehar	11,821 ⁺¹	11,689 ⁺³	72	60 ⁻²	4- Feb
	3	Darjeeling	18,343 ⁺¹¹	17,980 ⁺¹¹	203	160	4- Feb
	4	Kalimpong	2,227 ⁺¹	2,168 ⁺¹	26	33	4- Feb
	5	Jalpaiguri	14,645 ⁺⁴	14,378 ⁺³	162	105 ⁺¹	4- Feb
	6	Uttar Dinajpur	6,631 ⁺⁵	6,461 ⁺⁴	74	96 ⁺¹	4- Feb
	7	Dakshin Dinajpur	8,161 ⁺¹	8,047 ⁺²	74	40 ⁻¹	4- Feb
	8	Malda	12,660 ⁺³	12,458 ⁺³	114	88	4- Feb
#	9	Murshidabad	12,268 ⁺²	11,999 ⁺⁸	149	120 ⁻⁶	4- Feb
DISTRICT SNAPSHOT#	10	Nadia	22,543 ⁺¹⁶	22,058 ⁺¹⁰	317	168 ⁺⁶	4- Feb
APS	11	Birbhum	9,984 ⁺⁵	9,759 ⁺⁷	89	136 ⁻²	4- Feb
SN	12	Purulia	7,194 ⁺³	7,021 ⁺³	48	125	4- Feb
5	13	Bankura	11,873 ⁺³	11,630 ⁺¹⁵	92	151 ⁻¹²	4- Feb
TRI	14	Jhargram	3,041	2,984 ⁺¹	22	35 ⁻¹	3- Feb
.SIC	15	Paschim Medinipur	20,177 ⁺²	19,753 ⁺⁶	309	115⁻⁴	4- Feb
-	16	Purba Medinipur	20,613 ⁺²	20,134 ⁺⁷	279	200 ⁻⁵	4- Feb
	17	Purba Bardhaman	12,624 ⁺²	12,443 ⁺⁷	100	81 ⁻⁵	4- Feb
	18	Paschim Bardhaman	16,236 ⁺¹¹	15,764 ⁺¹⁵	167	305 ⁻⁴	4- Feb
	19	Howrah	35,573 ⁺⁵	34,352 ⁺²⁰	1,043	178 ⁻¹⁵	4- Feb
	20	Hooghly	29,472 ⁺¹²	28,803 ⁺¹⁴	494	175 ⁻²	4- Feb
	21	North 24 Parganas	1,22,030 ⁺⁴⁸	1,18,375 ⁺⁸⁴	2,486 ⁺¹	1,169 ⁻³⁷	4- Feb
	22	South 24 Parganas	37,009 ⁺⁷	36,036 ⁺¹⁴	712	261 ⁻⁷	4- Feb
	23	Kolkata	1,28,089 ⁺⁴⁹	1,23,847 ⁺⁵⁷	3,080 ⁺¹	1,162 ⁻⁹	4- Feb
	24	Other State	66	63	3	0	6-June
		TOTAL	5,70,981 ⁺¹⁹⁴	5,55,788 ⁺²⁹⁷	10,201 ⁺²	4,992 ⁻¹⁰⁵	

#District Wise data is subject to verification and may change #Daily increase/decrease with respect to previous day is in superscript as +/- (Eg: +4)



DAILY CUMULATIVE ACTIVE

17th March to 5th Feb



					Regular Masks			
VIII	S. No.	o. Unit Name PPE	PPE	N95/FFP2	-	Disposable	Gloves	Sanitizer
					Mask	Mask		(In ltr.)
	1	Alipurduar	17,800	26,250	13,400	1,00,900	74,200	5,092.0
	2	Bankura	44,950	46,700	27,300	1,61,550	1,04,200	7,448.0
	3	Birbhum	36,150	28,300	32,400	96,050	49,700	6,171.0
	4	Bishnupur HD	15,350	31,600	54,600	1,25,750	1,17,200	6,061.0
	5	Coochbehar	33,600	29,450	26,950	41,100	7,200	4,354.0
	6	Dakshin Dinajpur	20,400	19,650	21,500	1,21,600	83,700	4,921.0
	7	Darjeeling	52,250	50,650	22,900	32,200	10,700	4,498.0
	8	Diamond Harbour HD	51,250	32,300	28,000	1,07,550	1,11,500	4,284.0
	9	Hooghly	64,870	51,250	47,000	1,74,200	1,59,100	11,041.0
	10	Howrah	1,13,450	78,000	63,780	2,02,550	2,33,200	6,531.0
	11	Jalpaiguri	34,800	38,100	45,550	1,11,000	61,200	6,063.0
	12	Jhargram	16,750	16,100	24,890	57,050	56,200	4,443.0
	13	Kalimpong	21,150	20,900	19,000	68,050	35,200	4,370.5
	14	Malda	26,100	23,200	26,000	87,100	97,700	7,151.0
	15	Murshidabad	35,333	51,380	48,700	1,43,100	1,40,200	10,080.0
	16	Nadia	62,070	39,740	37,100	1,49,050	1,39,700	5,831.0
Ξ	17	North 24 Parganas	1,01,000	77,740	31,440	1,90,000	1,23,700	7,383.5
2	18	Basirhat HD	44,320	45,230	32,280	1,44,050	1,65,000	5,647.0
LA I	19	Paschim Bardhaman	37,850	35,100	17,780	1,21,000	1,21,900	2,257.0
NN N	20	Paschim Medinipur	32,450	45,300	41,090	1,56,050	1,42,700	7,435.0
S	21	Purba Bardhaman	58,650	51,700	27,100	1,36,550	1,53,700	9,943.0
) ,	22	Purba Medinipur	54,550	41,200	33,220	87,050	1,00,100	1,731.0
ЪРГ	23	Nandigram HD	18,750	33,100	30,640	1,21,050	83,200	7,279.0
SU	24	Purulia	50,450	34,600	52,700	1,48,550	1,21,700	7,421.0
Ł	25	Rampurhat HD	24,150	29,000	30,300	62,050	74,500	5,637.0
ME	26	South 24 Parganas	57,450	33,600	33,400	1,07,250	1,10,400	2,141.0
el l	27	Uttar Dinajpur	35,750	43,550	43,850	1,13,050	1,31,700	5,853.0
l G	28	Bankura S MC&H	21,000	46,650	10,200	1,82,500	2,16,400	2,660.0
SEI	29	Coochbehar MC&H	13,800	14,900	14,600	53,500	83,500	3,442.0
UNIT WISE EQUIPMENT SUPPLY (CUMULATIVE)	30	NB MC&H	40,350	96,000	20,000	2,24,200	2,40,500	7,890.0
Ę	31	Diamond Harbour MC&H	13,300	24,200	10,100	1,47,500	1,50,000	3,898.0
5	32	Malda MC&H	18,800	71,100	13,100	1,88,500	2,27,500	5,968.0
	33	Murshidabad MC&H	31,630	73,950	14,600	1,29,000	2,12,000	2,340.0
	34	Bardhaman MC&H	23,900	34,100	17,500	1,89,500	2,27,500	3,448.0
	35	Medinipur MC&H	56,300	72,700	34,100	2,53,000	2,00,000	11,598.0
	36	Purulia MC&H	13,300	19,900	51,600	99,500	1,21,000	4,098.0
	37	Rampurhat MC&H	21,400	25,900	17,600	40,000	77,500	10,048.0
	38	Raiganj MC&H	14,100	11,900	13,100	56,500	87,000	2,190.0
	39	JNM MC&H	17,400	21,000	24,000	45,000	59,500	2,972.0
	40	Sagar Dutta MC&H	67,520	93,830	17,600	1,76,550	2,08,000	7,978.0
	41	ID & BG Hospital	45,050	59,800	20,600	1,01,100	77,500	2,671.0
	42	RG Kar MCH	40,850	66,500	15,800	3,01,050	3,40,200	7,207.0
	43	NRS MCH	63,250	95,500	30,800	2,15,550	2,19,200	5,090.0
	44	IPGMER & SSKMH	98,900	1,11,090	66,600	4,29,050	4,29,500	15,317.0
	45	Medical College, Kolkata	1,66,450	1,50,000	20,800	3,26,050	4,27,500	9,262.0
	46	CNMCH	52,350	48,300	23,150	1,33,500	1,01,500	3,672.0
	47	Other Govt Dept/Institutions	4,31,051	3,90,795	2,26,188	10,69,271	10,74,202	59,055.0
	48	Stock in hand-In Transit	4,29,918	18,43,235	8,72,451	13,43,937	10,83,708	89,918.0
		TOTAL	28,42,262	44,25,040	24,47,359	88,70,208	86,73,210	4,21,789.0

*In addition to State supply, local procurement is also done.



IX	S. No.	Name of Testing Lab	Samples Tested	Method of Testing	Functional WEF
	1	NICED	1,74,300	RT-PCR	Since Beginning
	2	SSKM	2,61,556	RT-PCR	17-Mar
	3	Medinipur MCH	1,50,645	RT-PCR	24-Mar
	4	North Bengal MCH	2,97,822	RT-PCR	29-Mar
	5	School of Tropical Medicine	2,06,494	RT-PCR	01-Apr
	6	Apollo Hospital	44,491	RT-PCR	06-Apr
	7	Tata Medical Centre	18,679	RT-PCR	06-Apr
	8	Malda MCH	2,14,176	RT-PCR	08-Apr
	9	Dr. Lal Pathlab	1,94,954	RT-PCR	17-Apr
	10	Command Hospital	31,161	RT-PCR	17-Apr
	11	CNCI	19,831	RT-PCR	22-Apr
	12	RG Kar MCH	2,27,732	RT-PCR	24-Apr
	13	SURAKSHA	1,14,099	RT-PCR	24-Apr
	14	Murshidabad MCH	1,64,271	RT-PCR	26-Apr
	15	Peerless	52,459	RT-PCR	30-Apr
	16	Burdwan MCH	1,63,830	RT-PCR	06-May
	17	MCH Kolkata	97,613	RT-PCR	08-May
	18	NRS MCH	1,08,634	RT-PCR	12-May
	10	Sanaka Hospitals	96,330	RT-PCR	12-May
	20	Medica Hospital	1,05,800	RT-PCR	15-May
	20	Bankura MCH	1,41,019	RT-PCR	22-May
	21	Suri DH	1,22,362	RT-PCR	22-May 22-May
SS	22	Coochbehar GMCH	1,39,330	RT-PCR	06-Jun
Ϊ	23	COMJNM Kalyani	1,54,018	RT-PCR	10-Jun
<u>u</u>	24	Desun Hospital	5,173	RT-PCR	17-Jun
Ē		•		RT-PCR	24-Jun
DETAILS OF TESTING LABS	26	RN Tagore Hospital	28,071		
F	27	Raigunj MCH	76,098	RT-PCR	26-Jun
S.	28	Jagannath Gupta Institute of Medical Sciences	3,887	RT-PCR	06-Jul
AIL	29	ESI-Postgraduate Institute of Medical Science and Research	8,725	RT-PCR	16-Jul
E	30	Remedy Lifecare, Kolkata	10,010	RT-PCR	21-Jul
-	31	AMRI Dhakuria	38,632	RT-PCR	19-May
	32	Rampurhat MCH	70,974	RT-PCR	19-May
	33	CNMCH	57,480	RT-PCR	20-May
	34	DH GMCH	1,22,972	RT-PCR	20-May
	35	COMSDH	43,310	RT-PCR	27-May
	36	Purulia Govt. MCH	79,407	RT-PCR	03-Jun
	37	SRL Lab	92,983	RT-PCR	18-Jun
	38	Probe diagnostics	25,884	RT-PCR	14-Aug
	39	Pulse Diagnostics	41,094	RT-PCR	12-Sept
	40	RB Diagnostic Kolkata	32,747	RT-PCR	20-Sept
	41	Purba Medinipur DH	19,999	RT-PCR	24-Sept
	42	B.P. Poddar Hospital & Medical Research Ltd	1,330	RT-PCR	27-Oct
	43	Swastik Clinic & Seva Sadan Pvt. Ltd., Birbhum	183	RT-PCR	27-Oct
	44	Repromed Diagnostic Ltd	9,093	RT-PCR	24-Sept
	45	Gouri Devi Institute of Medical Sciences and Hospital	1,000	RT-PCR	7-Nov
	46	IQ City Medical College Durgapur	1,817	RT-PCR	4-Dec
	47	Imambara DH, Hooghly	3,826	RT-PCR	15-Dec
	48	Saroj Gupta Cancer Center & Research Institute	697	RT-PCR	23-Dec
	49	Lasco Medicare Pvt. Ltd. Howrah	156	RT-PCR	5-Jan
	50	Icare Institute of Medical Sciences and Research	127	RT-PCR	25-Jan
	51	AMRI Salt Lake	13,602	CBNAAT	01-May
	52	CMRI	12,917	CBNAAT	13-May

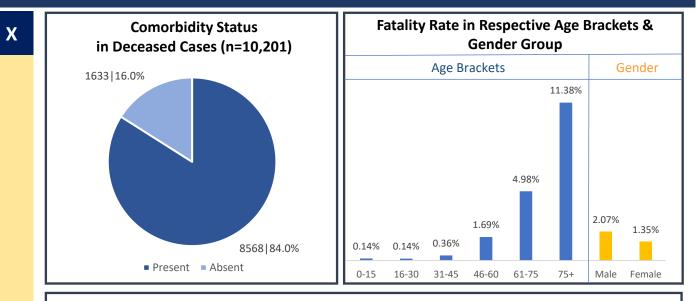
Note: Average tests per CBNAAT and TRUENAT machines are 32 per day and 16 per day respectively

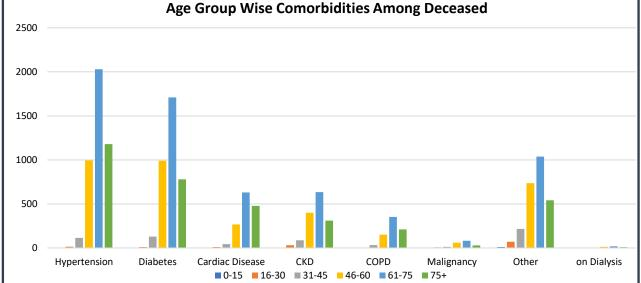


X	S. No.	Name of Testing Lab	Samples Tested	Method of Testing	Functional WEF
	53	Asansol DH	2,281	TRUENAT	19-May
	54	Jhargram DH	2,360	TRUENAT	19-May
	55	Falakata SSH	3,804	TRUENAT	20-May
	56	Balurghat DH	2,211	TRUENAT	22-May
	57	Serampore DH	1,167	TRUENAT	25-May
	58	Uluberia SSH	1,756	TRUENAT	27-May
	59	Jangipur SDH	1,685	TRUENAT	27-May
	60	Egra SDH	526	TRUENAT	27-May
	61	MR Bangur Hospital	415	TRUENAT	28-May
	62	Chanchal SDH	557	TRUENAT	, 28-May
	63	Biswa Bangla Krirangan COVID Hospital	82,344	TRUENAT	, 31-May
	64	Woodlands	6,886	CBNAAT	11-Jun
	65	Alipurduar DH	1,542	TRUENAT	16-Jun
	66	Basirhat DH	331	TRUENAT	19-Jun
	67	Anandaloke Sonoscan, Siliguri	5,087	TRUENAT	27-Jun
	68	Gangarampur SDH	1,174	CBNAAT	16-Jul
	69	Contai SDH	1,891	TRUENAT	20-Jul
	70	ILS hospital	1,584	TRUENAT	25-Jul
	71	Uttar Latabari DH	91	TRUENAT	04-Aug
	72	Nandigram SSH/DH	790	TRUENAT	04-Aug
	73	Panskura Hospital	424	TRUENAT	06-Aug
	74	Chittaranjan Seva Sadan Hospital	1,687	TRUENAT	10-Aug
	74	Dr. PK Saha Hospital, Coochbihar		TRUENAT	10-Aug 11-Aug
2	75	Salt Lake SDH	3,290		
E	76	Charnock Hospital	845		13-Aug
2		•	4,312	TRUENAT	14-Aug
UETAILS UF TESTING LABS	78	Gabberia SGH	157	TRUENAT	15-Aug
3	79	Spandan Disgnostic Center	6,737	TRUENAT	16-Aug
т Т	80	Kakdwip SSH	241	TRUENAT	17-Aug
2 0	81	Mal SSH	151	TRUENAT	18-Aug
	82	Howrah DH	161	TRUENAT	21-Aug
	83	Sagardighi SSH	332	TRUENAT	2-Sept
ב	84	Domkal SSH	164	TRUENAT	6-Sept
	85	Udaynarayanpur SGH Howrah	50	TRUENAT	7- Sept
	86	GD Hospital & Diabetes Institute, Howrah	993	CBNAAT	8-Sept
	87	Nightingale Diagnostic & Medicare Centre	2,007	TRUENAT	12-Sept
	88	Bhagirathi Neotia Woman * Child Care Centre	376	CBNAAT	16-Sept
	89	Krishnanagar DTC	169	TRUENAT	29-Sept
	90	Mission Hospital, Durgapur	6,583	TRUENAT	29-Sept
	91	Medinova, Kolkata	2,377	TRUENAT	1-Oct
	92	MSS Bansal Medical, Kolkata	4,602	TRUENAT	2-Oct
	93	TLJ, SGH, Howrah	33	TRUENAT	2-Oct
	94	Narayan Memorial Hospital, Kolkata	424	TRUENAT	2-Oct
	95	Kalimpong DH	334	TRUENAT	6-Oct
	96	Mirik BPHC, Darjeeling	136	TRUENAT	9-Oct
	97	Barjore SSH, Bankura	206	TRUENAT	11-Oct
	98	Darjeeling DH	209	TRUENAT	11-Oct
	99	Metropolis Kolkata	14,308	TRUENAT	14-Oct
	100	Laboratory Services, Healthworld Hospitals, Durgapur	1,392	TRUENAT	4-Dec
	101	Neotia Getwel Healthcare Centre, Siliguri	97	CBNAAT	9-Jan
	102	Arogya Niketan Nursing Home	60	TRUENAT	16-Jan
	103	Ruby General Hospital	47	CBNAAT	20-Jan
	104	Antigen Test done within the State	36,54,918	-	-
	105	Samples Tested in Labs Outside the State	1,74,235	RT-PCR	-
		,	81,04,339		

Note: Average tests per CBNAAT and TRUENAT machines are 32 per day and 16 per day respectively



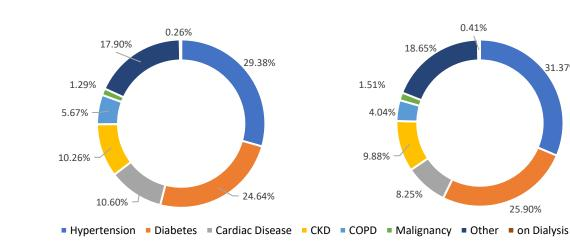




Share of Comorbidities in Male

Share of Comorbidities in Female

31.37%





X

EOUIPMENT SUPPLY

XII

DEDICATED COVID-19 HELPLINE (24 X 7)

WEST BENGAL COVID-19 HEALTH BULLETIN – 5th FEBRUARY 2021

(1	S. No	Equipment	Ordered by State Govt.	Received Yesterday	Total Received by State Govt.	Order Pending
-	1	PPEs	32.10 L	2,000	27.71 L	4.39 L
201111	2	N95/FFP2 Masks	44.20 L	10,000	43.29 L	0.91 L
	3	Regular Masks	123.84 L	20,000	92.90 L	30.94 L
	4	Hand Sanitizers (In Ltrs.)	4.31 L	1,000	4.04 L	0.27 L
QUIPINIEINI	5	Gloves	85.00 L	20,000	83.60 L	1.40 L
Ľ,	6	Thermal Guns	20,000	NIL	20,000	NIL

1. Dedicated COVID-19 Helpline : 1800 313 444 222

- 2. Direct Telemedicine Line : 033 23576001
- 3. Ambulance Service : 033 40902929
- 4. COVID Telemedicine App "Covid Telemedicine WB" on Google Play Store
- · These services include allocation of beds in Govt. hospitals and Safe Homes
- Telemedicine for citizens at large and those in home isolation
- Ambulance service includes guidance and provision of Govt. ambulance
- 5. Tele-Psychological counselling services have started since August 1st, 2020.

	General Queries					
1	А	Total Queries addressed in last 24 hours	819			
1	В	Total Queries addressed till 4 th February	15,51,238			
		Telemedicine				
2	Α	Total consultations given in last 24 hours	363			
2	В	Total consultations given till 4 th February	5,74,820			
		Ambulance Services				
3	Α	Ambulances assigned in last 24 hours	67			
3	В	Total calls received in last 24 hours	67			
	Tele-Psychological Counselling					
4	А	Counselling given in last 24 hours	456			
4	В	Counselling given till 4 th February	2,83,062			

State Government Interventions :

- Weekly death rate is 2.19%. Both death rate and Infection rate are showing a downward trend.
- Status of availability of beds for COVID positive patients in government and private hospitals is available at Health & FW Department's website: <u>www.wbhealth.gov.in</u>
- Safe Homes : An initiative by the Government of West Bengal for care and treatment of asymptomatic/mild symptomatic COVID patients for whom home isolation is not possible /advisable
- As per State Government advisory Satellite Health Facilities are being developed by private hospitals in close vicinity of their hospitals as separate health facility for treatment of asymptomatic/mild symptomatic COVID patients. This intervention is expected to free beds in the hospitals for serious patients.

All the guidelines and orders relating to Covid-19 are posted on <u>www.wbhealth.gov.in</u> You can follow us on :

Facebook at: <u>https://www.facebook.com/wbdhfw/</u> Twitter at: <u>https://twitter.com/wbdhfw</u>