

### WEST BENGAL COVID-19 HEALTH BULLETIN – 6th FEBRUARY 2021

### Active COVID-19 Cases as on 6th February: 4,895

**COVID 19 STATUS** 

S. No	Subject	Number
1	Total COVID-19 Cases till 5th February	5,70,981
2	New COVID-19 Cases on 6th February	197
3	Total COVID-19 Cases till 6th February (1+2)	5,71,178
4	Total Discharged	5,56,081 (+293)
5	Total Deaths as on 6th February*	10,202 (+1)
6	Active COVID-19 Cases as on 6th February	4,895 (-97)
7	Discharge Rate (4/3)	97.36%

**Note:** All figures updated till 9AM, 6<sup>th</sup> February

#Daily increase/decrease with respect to previous day is shown as (+/-)

\*Complete analysis can be referred from **Section X**, (Page no. **5**)

Ш

**TESTING SNAPSHOT** 

S. No	Subject	Number
1	Samples Tested till 5 <sup>th</sup> February	81,04,339
2	Samples Tested on 6th February	24,011
3	Total Number of Samples Tested till 6th February (1+2)	81,28,350
4	Tests per Million population	90,315
5	% of Positive Cases out of Samples Tested	7.03%
6	Total Testing Laboratories*	103
7	Testing Laboratories added this week	0
8	Testing Laboratories pending approval	1

<sup>\*</sup>Detailed breakup of these laboratories is given on Page 4 and Page 5

Ш

INFRASTRUCTURE **DETAILS** 

S. No	Subject	Number
1	Total Number of Hospitals dedicated for treating COVID-19	65
2	Total Number of Govt. Hospitals dedicated for treating COVID-19	44
3	Total Number of Pvt. Hospitals requisitioned for treating COVID-19	21
4	Total Number of earmarked COVID-19 Beds	8,727
5	% Occupancy in COVID Beds	4.07%
6	Total ICU/HDU Beds in the COVID Hospitals	2,319
7	Total Number of Ventilators in the COVID Hospitals	1,279

IV

QUARANTINE **DETAILS** 

	Home Quarantine				
1	1 Total Home Quarantined People				
2	2 Total number of people currently in Home Quarantine				
3	13,75,227				
1	Total Number of Safe Homes	200			
2	Total Number of Beds in Safe Homes	11,507			
3	Total Number of Patients in Safe Homes currently	7			



### WEST BENGAL COVID-19 HEALTH BULLETIN – 6th FEBRUARY 2021

٦	7	
N	/	

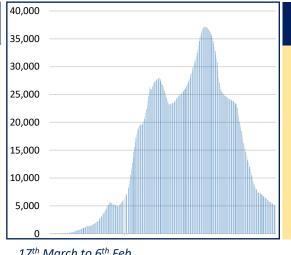
# **DISTRICT SNAPSHOT#**

1	2	3	4	5	6 = 3-4-5	7
S. No	District	Total Cases	Total Discharged	Total Deaths	Total Active Cases	Last Reported Case
1	Alipurduar	7,701	7,588 <sup>+2</sup>	86	27 <sup>-2</sup>	4- Feb
2	Coochbehar	11,822 <sup>+1</sup>	11,693 <sup>+4</sup>	72	57 <sup>-3</sup>	5- Feb
3	Darjeeling	18,350 <sup>+7</sup>	17,993 <sup>+13</sup>	203	154 <sup>-6</sup>	5- Feb
4	Kalimpong	2,228 <sup>+1</sup>	2,170 <sup>+2</sup>	26	32 <sup>-1</sup>	5- Feb
5	Jalpaiguri	14,649 <sup>+4</sup>	14,382 <sup>+4</sup>	162	105	5- Feb
6	Uttar Dinajpur	6,637 <sup>+6</sup>	6,463 <sup>+2</sup>	74	100 <sup>+4</sup>	5- Feb
7	Dakshin Dinajpur	8,162 <sup>+1</sup>	8,049 <sup>+2</sup>	74	39 <sup>-1</sup>	5- Feb
8	Malda	12,661 <sup>+1</sup>	12,467 <sup>+9</sup>	114	80 <sup>-8</sup>	5- Feb
9	Murshidabad	12,271 <sup>+3</sup>	12,011 <sup>+12</sup>	149	111 <sup>-9</sup>	5- Feb
10	Nadia	22,551 <sup>+8</sup>	22,072 <sup>+14</sup>	317	162 <sup>-6</sup>	5- Feb
11	Birbhum	9,989 <sup>+5</sup>	9,764 <sup>+5</sup>	89	136	5- Feb
12	Purulia	7,195 <sup>+1</sup>	7,026 <sup>+5</sup>	48	121 <sup>-4</sup>	5- Feb
13	Bankura	11,874 <sup>+1</sup>	11,643 <sup>+13</sup>	92	139 <sup>-12</sup>	5- Feb
14	Jhargram	3,041	2,985 <sup>+1</sup>	22	34 <sup>-1</sup>	3- Feb
15	Paschim Medinipur	20,178 <sup>+1</sup>	19,760 <sup>+7</sup>	309	109 <sup>-6</sup>	5- Feb
16	Purba Medinipur	20,620 <sup>+7</sup>	20,141 <sup>+7</sup>	279	200	5- Feb
17	Purba Bardhaman	12,627 <sup>+3</sup>	12,448 <sup>+5</sup>	100	79 <sup>-2</sup>	5- Feb
18	Paschim Bardhaman	16,251 <sup>+15</sup>	15,776 <sup>+12</sup>	167	308 <sup>+3</sup>	5- Feb
19	Howrah	35,581 <sup>+8</sup>	34,371 <sup>+19</sup>	1,043	167 <sup>-11</sup>	5- Feb
20	Hooghly	29,479 <sup>+7</sup>	28,818 <sup>+15</sup>	494	167 <sup>-8</sup>	5- Feb
21	North 24 Parganas	1,22,085 <sup>+55</sup>	1,18,449 <sup>+74</sup>	2,486	1,150 <sup>-19</sup>	5- Feb
22	South 24 Parganas	37,028 <sup>+19</sup>	36,048 <sup>+12</sup>	713 <sup>+1</sup>	267 <sup>+6</sup>	5- Feb
23	Kolkata	1,28,132 <sup>+43</sup>	1,23,901 <sup>+54</sup>	3,080	1,151 <sup>-11</sup>	5- Feb
24	Other State	66	63	3	0	6-June
	TOTAL	5,71,178 <sup>+197</sup>	5,56,081 <sup>+293</sup>	10,202 <sup>+1</sup>	4,895 <sup>-97</sup>	

#District Wise data is subject to verification and may change #Daily increase/decrease with respect to previous day is in superscript as +/- (Eg: +4)

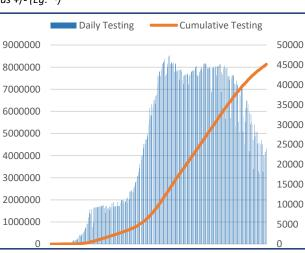


DAILY CUMULATIVE ACTIVE COVID-19 CASES



# (Daily and Cumulative) SAMPLES TESTED

VII



17th March to 6th Feb

17th March to 6th Feb



# WEST BENGAL COVID-19 HEALTH BULLETIN – 6th FEBRUARY 2021

VIII

				Regula	ır Masks			
S. No.	Unit Name	PPE	N95/FFP2		Disposable	Gloves	Sanitizer	
			•	Mask	Mask		(In ltr.)	
1	Alipurduar	17,800	26,250	13,400	1,00,900	74,200	5,092.0	
2	Bankura	44,950	46,700	27,300	1,61,550	1,04,200	7,448.0	
3	Birbhum	36,150	28,300	32,400	96,050	49,700	6,171.0	
4	Bishnupur HD	15,350	31,600	54,600	1,25,750	1,17,200	6,061.0	
5	Coochbehar	33,600	29,450	26,950	41,100	7,200	4,354.0	
6	Dakshin Dinajpur	20,400	19,650	21,500	1,21,600	83,700	4,921.0	
7	Darjeeling	52,250	50,650	22,900	32,200	10,700	4,498.0	
8	Diamond Harbour HD	51,250	32,300	28,000	1,07,550	1,11,500	4,284.0	
9	Hooghly	64,870	51,250	47,000	1,74,200	1,59,100	11,041.0	
10	Howrah	1,13,450	78,000	63,780	2,02,550	2,33,200	6,531.0	
11	Jalpaiguri	34,800	38,100	45,550	1,11,000	61,200	6,063.0	
12	Jhargram	16,750	16,100	24,890	57,050	56,200	4,443.0	
13	Kalimpong	21,150	20,900	19,000	68,050	35,200	4,370.5	
14	Malda	26,100	23,200	26,000	87,100	97,700	7,151.0	
15	Murshidabad	35,333	51,380	48,700	1,43,100	1,40,200	10,080.0	
16	Nadia	62,070	39,740	37,100	1,49,050	1,39,700	5,831.0	
17	North 24 Parganas	1,01,000	77,740	31,440	1,90,000	1,23,700	7,383.5	
18	Basirhat HD	44,320	45,230	32,280	1,44,050	1,65,000	5,647.0	
19	Paschim Bardhaman	37,850	35,100	17,780	1,21,000	1,21,900	2,257.0	
20	Paschim Medinipur	32,450	45,300	41,090	1,56,050	1,42,700	7,435.0	
21	Purba Bardhaman	58,650	51,700	27,100	1,36,550	1,53,700	9,943.0	
22	Purba Medinipur	54,550	41,200	33,220	87,050	1,00,100	1,731.0	
23	Nandigram HD	18,750	33,100	30,640	1,21,050	83,200	7,279.0	
24	Purulia	50,450	34,600	52,700	1,48,550	1,21,700	7,421.0	
25	Rampurhat HD	24,150	29,000	30,300	62,050	74,500	5,637.0	
26	South 24 Parganas	57,450	33,600	33,400	1,07,250	1,10,400	2,141.0	
27	Uttar Dinajpur	35,750	43,550	43,850	1,13,050	1,31,700	5,853.0	
28	Bankura S MC&H	21,000	46,650	10,200	1,82,500	2,16,400	2,660.0	
29	Coochbehar MC&H	13,800	14,900	14,600	53,500	83,500	3,442.0	
30	NB MC&H	40,350	96,000	20,000	2,24,200	2,40,500	7,890.0	
31	Diamond Harbour MC&H	13,300	24,200	10,100	1,47,500	1,50,000	3,898.0	
32	Malda MC&H	18,800	71,100	13,100	1,88,500	2,27,500	5,968.0	
33	Murshidabad MC&H	· · · · · · · · · · · · · · · · · · ·	73,950					
34	Bardhaman MC&H	31,630 23,900	34,100	14,600 17,500	1,29,000 1,89,500	2,12,000 2,27,500	2,340.0 3,448.0	
35								
	Medinipur MC&H	56,300	72,700	34,100	2,53,000	2,00,000	11,598.0	
36	Purulia MC&H	13,300	19,900	51,600	99,500	1,21,000	4,098.0	
37	Rampurhat MC&H	21,400	25,900	17,600	40,000	77,500	10,048.0	
38	Raiganj MC&H	14,100	11,900	13,100	56,500	87,000	2,190.0	
39	JNM MC&H	17,400	21,000	24,000	45,000	59,500	2,972.0	
40	Sagar Dutta MC&H	67,520	93,830	17,600	1,76,550	2,08,000	7,978.0	
41	ID & BG Hospital	45,050	59,800	20,600	1,01,100	77,500	2,671.0	
42	RG Kar MCH	40,850	66,500	15,800	3,01,050	3,40,200	7,207.0	
43	NRS MCH	63,250	95,500	30,800	2,15,550	2,19,200	5,090.0	
44	IPGMER & SSKMH	98,900	1,11,090	66,600	4,29,050	4,29,500	15,317.0	
45	Medical College, Kolkata	1,66,450	1,50,000	20,800	3,26,050	4,27,500	9,262.0	
46	CNMCH	52,350	48,300	23,150	1,33,500	1,01,500	3,672.0	
47	Other Govt Dept/Institutions	4,31,051	3,90,795	2,26,188	10,69,271	10,74,202	59,055.0	
48	Stock in hand-In Transit	4,31,918	18,53,235	8,72,451	13,63,937	11,03,708	90,918.0	
	TOTAL	28,44,262	44,35,040	24,47,359	88,90,208	86,93,210	4,22,789.0	

<sup>\*</sup>In addition to State supply, local procurement is also done.



# WEST BENGAL COVID-19 HEALTH BULLETIN – 6<sup>th</sup> FEBRUARY 2021

IX

	VEST DENGAL COVID-13 HEALIH DOLL		LDITOAIT	
S. No.	Name of Testing Lab	Samples Tested	Method of Testing	Functional WEF
1	NICED	1,75,115	RT-PCR	Since Beginning
2	SSKM	2,62,341	RT-PCR	17-Mar
3	Medinipur MCH	1,50,868	RT-PCR	24-Mar
4	North Bengal MCH	2,98,759	RT-PCR	29-Mar
5	School of Tropical Medicine	2,06,953	RT-PCR	01-Apr
6	Apollo Hospital	44,689	RT-PCR	06-Apr
7	Tata Medical Centre	18,730	RT-PCR	06-Apr
8	Malda MCH	2,14,894	RT-PCR	08-Apr
9	Dr. Lal Pathlab	1,95,392	RT-PCR	17-Apr
10	Command Hospital	31,255	RT-PCR	17-Apr
11	CNCI	19,905	RT-PCR	22-Apr
12	RG Kar MCH	2,28,514	RT-PCR	24-Apr
13	SURAKSHA	1,14,275	RT-PCR	24-Apr
14	Murshidabad MCH	1,64,931	RT-PCR	26-Apr
15	Peerless	52,680	RT-PCR	30-Apr
16	Burdwan MCH	1,64,294	RT-PCR	06-May
17	MCH Kolkata	97,827	RT-PCR	08-May
18	NRS MCH	1,09,149	RT-PCR	12-May
19	Sanaka Hospitals	96,426	RT-PCR	12-May
20	Medica Hospital	1,05,956	RT-PCR	15-May
21	Bankura MCH	1,41,339	RT-PCR	22-May
22	Suri DH	1,22,577	RT-PCR	22-May
23	Coochbehar GMCH	1,40,114	RT-PCR	06-Jun
24	COMJNM Kalyani	1,54,299	RT-PCR	10-Jun
25	Desun Hospital	5,173	RT-PCR	17-Jun
26	RN Tagore Hospital	28,071	RT-PCR	24-Jun
27	Raiguni MCH	76,303	RT-PCR	26-Jun
28	Jagannath Gupta Institute of Medical Sciences	3,913	RT-PCR	06-Jul
29	ESI-Postgraduate Institute of Medical Science and Research	8,774	RT-PCR	16-Jul
30	Remedy Lifecare, Kolkata	10,052	RT-PCR	21-Jul
31	AMRI Dhakuria	38,638	RT-PCR	19-May
32	Rampurhat MCH	71,230	RT-PCR	19-May
33	CNMCH	57,833	RT-PCR	20-May
34	DH GMCH	1,23,686	RT-PCR	20-May
35	COMSDH	43,454	RT-PCR	27-May
36	Purulia Govt. MCH	79,664	RT-PCR	03-Jun
37	SRL Lab	93,484	RT-PCR	18-Jun
38	Probe diagnostics	26,156	RT-PCR	14-Aug
39	Pulse Diagnostics	41,335	RT-PCR	12-Sept
40	RB Diagnostic Kolkata	32,951	RT-PCR	20-Sept
41	Purba Medinipur DH	20,156	RT-PCR	24-Sept
42	B.P. Poddar Hospital & Medical Research Ltd	1,341	RT-PCR	27-Oct
43	Swastik Clinic & Seva Sadan Pvt. Ltd., Birbhum	190	RT-PCR	27-Oct
44	Repromed Diagnostic Ltd	9,257	RT-PCR	24-Sept
45	Gouri Devi Institute of Medical Sciences and Hospital	1,054	RT-PCR	7-Nov
46	IQ City Medical College Durgapur	1,850	RT-PCR	4-Dec
47	Imambara DH, Hooghly	3,902	RT-PCR	15-Dec
48	Saroj Gupta Cancer Center & Research Institute	697	RT-PCR	23-Dec
49	Lasco Medicare Pvt. Ltd. Howrah	171	RT-PCR	5-Jan
50	Icare Institute of Medical Sciences and Research	131	RT-PCR	25-Jan
51	AMRI Salt Lake	13,662	CBNAAT	01-May
52	CMRI	12,993	CBNAAT	13-May
JZ	CIVINI	12,333	CDINAAI	±3-iviay

**Note:** Average tests per **CBNAAT** and **TRUENAT** machines are **32 per day** and **16 per day** respectively



# WEST BENGAL COVID-19 HEALTH BULLETIN – 6th FEBRUARY 2021

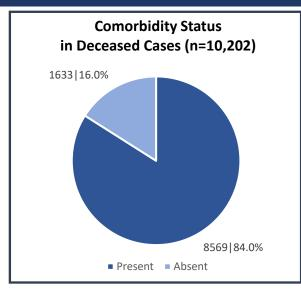
IX

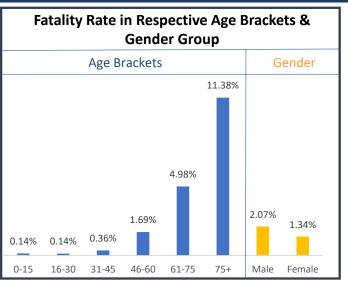
•	VEST BENGAL COVID-19 HEALTH BOLL		125116/1111	
S. No.	Name of Testing Lab	Samples Tested	Method of Testing	Functional WEF
53	Asansol DH	2,282	TRUENAT	19-May
54	Jhargram DH	2,360	TRUENAT	19-May
55	Falakata SSH	3,804	TRUENAT	20-May
56	Balurghat DH	2,211	TRUENAT	22-May
57	Serampore DH	1,167	TRUENAT	25-May
58	Uluberia SSH	1,756	TRUENAT	27-May
59	Jangipur SDH	1,685	TRUENAT	27-May
60	Egra SDH	526	TRUENAT	27-May
61	MR Bangur Hospital	415	TRUENAT	28-May
62	Chanchal SDH	557	TRUENAT	28-May
63	Biswa Bangla Krirangan COVID Hospital	82,412	TRUENAT	31-May
64	Woodlands	6,915	CBNAAT	11-Jun
65	Alipurduar DH	1,542	TRUENAT	16-Jun
66	Basirhat DH	331	TRUENAT	19-Jun
67	Anandaloke Sonoscan, Siliguri	5,108	TRUENAT	27-Jun
68	Gangarampur SDH	1,174	CBNAAT	16-Jul
69	Contai SDH	1,891	TRUENAT	20-Jul
70	ILS hospital	1,603	TRUENAT	25-Jul
71	Uttar Latabari DH	91	TRUENAT	04-Aug
72	Nandigram SSH/DH	790	TRUENAT	04-Aug
73	Panskura Hospital	424	TRUENAT	06-Aug
74	Chittaranjan Seva Sadan Hospital	1,687	TRUENAT	10-Aug
75	Dr. PK Saha Hospital, Coochbihar	3,306	TRUENAT	11-Aug
76	Salt Lake SDH	845	TRUENAT	13-Aug
77	Charnock Hospital	4,345	TRUENAT	14-Aug
78	Gabberia SGH	157	TRUENAT	15-Aug
79	Spandan Disgnostic Center	6,761	TRUENAT	16-Aug
80	Kakdwip SSH	241	TRUENAT	17-Aug
81	Mal SSH	151	TRUENAT	18-Aug
82	Howrah DH	161	TRUENAT	21-Aug
83	Sagardighi SSH	347	TRUENAT	2-Sept
84	Domkal SSH	164	TRUENAT	6-Sept
85	Udaynarayanpur SGH Howrah	50	TRUENAT	7- Sept
86	GD Hospital & Diabetes Institute, Howrah	996	CBNAAT	8-Sept
87	Nightingale Diagnostic & Medicare Centre	2,030	TRUENAT	12-Sept
88	Bhagirathi Neotia Woman * Child Care Centre	379	CBNAAT	16-Sept
89	Krishnanagar DTC	169	TRUENAT	29-Sept
90	Mission Hospital, Durgapur	6,632	TRUENAT	29-Sept
91	Medinova, Kolkata	2,391	TRUENAT	1-Oct
92	MSS Bansal Medical, Kolkata	4,645	TRUENAT	2-Oct
93	TLJ, SGH, Howrah	33	TRUENAT	2-Oct
94	Narayan Memorial Hospital, Kolkata	426	TRUENAT	2-Oct
95	Kalimpong DH	334	TRUENAT	6-Oct
96	Mirik BPHC, Darjeeling	136	TRUENAT	9-Oct
97	Barjore SSH, Bankura	211	TRUENAT	11-Oct
98	Darjeeling DH	209	TRUENAT	11-Oct
99	Metropolis Kolkata	14,404	TRUENAT	14-Oct
100	Laboratory Services, Healthworld Hospitals, Durgapur	1,413	TRUENAT	4-Dec
101	Neotia Getwel Healthcare Centre, Siliguri	99	CBNAAT	9-Jan
102	Arogya Niketan Nursing Home	62	TRUENAT	16-Jan
103	Ruby General Hospital	47	CBNAAT	20-Jan
104	Antigen Test done within the State	36,64,068	-	-
105	Samples Tested in Labs Outside the State	1,75,004	RT-PCR	-
	TOTAL	81,28,350		
		, -,		

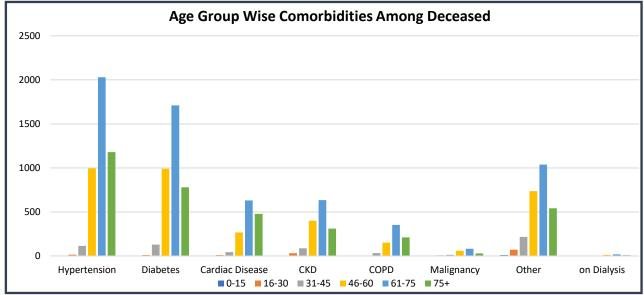
**Note:** Average tests per **CBNAAT** and **TRUENAT** machines are **32 per day** and **16 per day** respectively

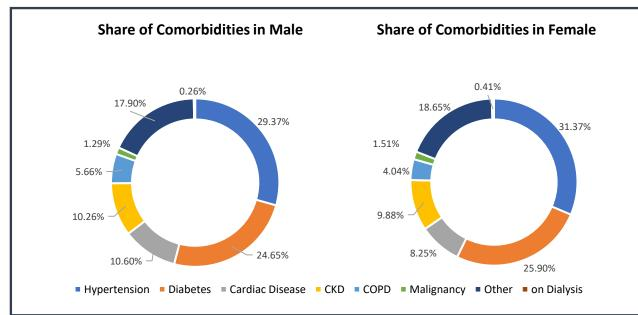


### WEST BENGAL COVID-19 HEALTH BULLETIN – 6th FEBRUARY 2021











# WEST BENGAL COVID-19 HEALTH BULLETIN – 6th FEBRUARY 2021

Л
Ž
SUPPLY
<b>JENT</b>
ЛE
~

S. No	Equipment	Ordered by State Govt.	Received Yesterday	Total Received by State Govt.	Order Pending
1	PPEs	32.10 L	2,000	27.73 L	4.37 L
2	N95/FFP2 Masks	44.20 L	10,000	43.39 L	0.81 L
3	Regular Masks	123.84 L	20,000	93.10 L	30.74 L
4	Hand Sanitizers (In Ltrs.)	4.31 L	1,000	4.05 L	0.26 L
5	Gloves	85.00 L	20,000	83.80 L	1.20 L
6	Thermal Guns	20,000	NIL	20,000	NIL

XII

1. Dedicated COVID-19 Helpline: 1800 313 444 222

Direct Telemedicine Line : 033 23576001

3. Ambulance Service : **033 40902929** 

4. COVID Telemedicine App "Covid Telemedicine WB" on Google Play Store

These services include allocation of beds in Govt. hospitals and Safe Homes

Telemedicine for citizens at large and those in home isolation

Ambulance service includes guidance and provision of Govt. ambulance

5. Tele-Psychological counselling services have started since August 1st, 2020.

	General Queries				
1	A Total Queries addressed in last 24 hours		815		
1	В	Total Queries addressed till 5 <sup>th</sup> February	15,52,057		
		Telemedicine			
_	Α	Total consultations given in last 24 hours	359		
2 B		Total consultations given till 5 <sup>th</sup> February	5,75,183		
		Ambulance Services			
2	Α	Ambulances assigned in last 24 hours	58		
3	В	Total calls received in last 24 hours	58		
	Tele-Psychological Counselling				
4	Α	Counselling given in last 24 hours	381		
4	В	Counselling given till 5 <sup>th</sup> February	2,83,518		

### **State Government Interventions:**

- Weekly death rate is 2.19%. Both death rate and Infection rate are showing a downward trend.
- Status of availability of beds for COVID positive patients in government and private hospitals is available at Health & FW Department's website: <a href="www.wbhealth.gov.in">www.wbhealth.gov.in</a>
- Safe Homes: An initiative by the Government of West Bengal for care and treatment of asymptomatic/mild symptomatic COVID patients for whom home isolation is not possible /advisable
- As per State Government advisory Satellite Health Facilities are being developed by private hospitals in close vicinity of their hospitals as separate health facility for treatment of asymptomatic/mild symptomatic COVID patients. This intervention is expected to free beds in the hospitals for serious patients.

All the guidelines and orders relating to Covid-19 are posted on <u>www.wbhealth.gov.in</u>

You can follow us on:

Facebook at: https://www.facebook.com/wbdhfw/

Twitter at: <a href="https://twitter.com/wbdhfw">https://twitter.com/wbdhfw</a>