

WEST BENGAL COVID-19 HEALTH BULLETIN – 8th FEBRUARY 2021

Active COVID-19 Cases as on 8th February: 4,632

COVID 19 STATUS

S. No	Subject	Number
1	Total COVID-19 Cases till 7th February	5,71,371
2	New COVID-19 Cases on 8th February	119
3	Total COVID-19 Cases till 8th February (1+2)	5,71,490
4	Total Discharged	5,56,649 (+279)
5	Total Deaths as on 8th February*	10,209 (+2)
6	Active COVID-19 Cases as on 8th February	4,632 (-162)
7	Discharge Rate (4/3)	97.40%

Note: All figures updated till 9AM, 8th February

#Daily increase/decrease with respect to previous day is shown as (+/-)

*Complete analysis can be referred from **Section X**, (Page no. **5**)

П

TESTING SNAPSHOT

S. No	Subject	Number
1	Samples Tested till 7 th February	81,50,715
2	Samples Tested on 8 th February	17,113
3	Total Number of Samples Tested till 8th February (1+2)	81,67,828
4	Tests per Million population	90,754
5	% of Positive Cases out of Samples Tested	7.00%
6	Total Testing Laboratories*	103
7	Testing Laboratories added this week	0
8	Testing Laboratories pending approval	1

^{*}Detailed breakup of these laboratories is given on Page 4 and Page 5

Ш

INFRASTRUCTURE DETAILS

S. No	Subject	Number
1	Total Number of Hospitals dedicated for treating COVID-19	65
2	Total Number of Govt. Hospitals dedicated for treating COVID-19	44
3	Total Number of Pvt. Hospitals requisitioned for treating COVID-19	21
4	Total Number of earmarked COVID-19 Beds	8,727
5	% Occupancy in COVID Beds	3.56%
6	Total ICU/HDU Beds in the COVID Hospitals	2,319
7	Total Number of Ventilators in the COVID Hospitals	1,279

IV

QUARANTINE DETAILS

	Home Quarantine				
1	1 Total Home Quarantined People				
2	2 Total number of people currently in Home Quarantine				
3	3 Total number of people released from Home Quarantine				
1	Total Number of Safe Homes	200			
2	2 Total Number of Beds in Safe Homes				
3	Total Number of Patients in Safe Homes currently	5			



WEST BENGAL COVID-19 HEALTH BULLETIN – 8th FEBRUARY 2021

•	7	
N	/	

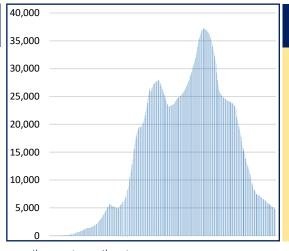
DISTRICT SNAPSHOT#

	1	2	3	4	5	6 = 3-4-5	7
S	. No	District	Total Cases	Total Discharged	Total Deaths	Total Active Cases	Last Reported Case
	1	Alipurduar	7,701	7,594 ⁺²	86	21 ⁻²	4- Feb
	2	Coochbehar	11,824 ⁺¹	11,698 ⁺²	72	54 ⁻¹	7- Feb
	3	Darjeeling	18,356 ⁺²	18,016 ⁺¹²	203	137 ⁻¹⁰	7- Feb
	4	Kalimpong	2,229 ⁺¹	2,172 ⁺¹	26	31	7- Feb
	5	Jalpaiguri	14,658 ⁺¹	14,390 ⁺³	162	106 ⁻²	7- Feb
	6	Uttar Dinajpur	6,641 ⁺²	6,469 ⁺³	75	97 ⁻¹	7- Feb
	7	Dakshin Dinajpur	8,167 ⁺⁴	8,052 ⁺¹	74	41 ⁺³	7- Feb
	8	Malda	12,664 ⁺²	12,478 ⁺⁵	114	72 ⁻³	7- Feb
	9	Murshidabad	12,273 ⁺¹	12,027 ⁺⁷	149	97 ⁻⁶	7- Feb
	10	Nadia	22,564 ⁺⁴	22,094 ⁺¹⁰	317	153 ⁻⁶	7- Feb
	11	Birbhum	9,995 ⁺¹	9,775 ⁺⁶	89	131 ⁻⁵	7- Feb
	12	Purulia	7,197 ⁺¹	7,035 ⁺⁵	48	114 ⁻⁴	7- Feb
	13	Bankura	11,881 ⁺²	11,663 ⁺¹⁰	92	126 ⁻⁸	7- Feb
	14	Jhargram	3,041	2,989 ⁺¹	22	30 ⁻¹	3- Feb
	15	Paschim Medinipur	20,187 ⁺⁶	19,773 ⁺⁶	309	105	7- Feb
	16	Purba Medinipur	20,632 ⁺⁴	20,160 ⁺¹¹	279	193 ⁻⁷	7- Feb
	17	Purba Bardhaman	12,635 ⁺⁵	12,460 ⁺⁷	100	75 ⁻²	7- Feb
	18	Paschim Bardhaman	16,260 ⁺¹	15,794 ⁺¹²	168 ⁺¹	298 ⁻¹²	7- Feb
	19	Howrah	35,596 ⁺³	34,410 ⁺¹⁶	1,043	143 ⁻¹³	7- Feb
	20	Hooghly	29,496 ⁺⁴	28,852 ⁺¹⁶	495	149 ⁻¹²	7- Feb
	21	North 24 Parganas	1,22,170 ⁺³⁹	1,18,610 ⁺⁸²	2,489 ⁺¹	1,071 ⁻⁴⁴	7- Feb
	22	South 24 Parganas	37,044 ⁺²	36,073 ⁺¹¹	713	258 ⁻⁹	7- Feb
	23	Kolkata	1,28,213 ⁺³³	1,24,002 ⁺⁵⁰	3,081	1,130 ⁻¹⁷	7- Feb
	24	Other State	66	63	3	0	6-June
		TOTAL	5,71,490 ⁺¹¹⁹	5,56,649 ⁺²⁷⁹	10,209 ⁺²	4,632 ⁻¹⁶²	

#District Wise data is subject to verification and may change #Daily increase/decrease with respect to previous day is in superscript as +/- (Eg: +4)

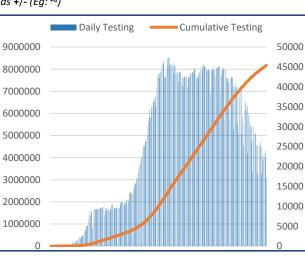


DAILY CUMULATIVE ACTIVE COVID-19 CASES





VII



17th March to 8th Feb



WEST BENGAL COVID-19 HEALTH BULLETIN – 8th FEBRUARY 2021

VIII

				Regular Masks			
S. No.	Unit Name	PPE	N95/FFP2		Disposable	Gloves	Sanitizer
				Mask	Mask		(In ltr.)
1	Alipurduar	17,800	26,250	13,400	1,00,900	74,200	5,092.0
2	Bankura	44,950	46,700	27,300	1,61,550	1,04,200	7,448.0
3	Birbhum	36,150	28,300	32,400	96,050	49,700	6,171.0
4	Bishnupur HD	15,350	31,600	54,600	1,25,750	1,17,200	6,061.0
5	Coochbehar	33,600	29,450	26,950	41,100	7,200	4,354.0
6	Dakshin Dinajpur	20,400	19,650	21,500	1,21,600	83,700	4,921.0
7	Darjeeling	52,250	50,650	22,900	32,200	10,700	4,498.0
8	Diamond Harbour HD	51,250	32,300	28,000	1,07,550	1,11,500	4,284.0
9	Hooghly	64,870	51,250	47,000	1,74,200	1,59,100	11,041.0
10	Howrah	1,13,450	78,000	63,780	2,02,550	2,33,200	6,531.0
11	Jalpaiguri	34,800	38,100	45,550	1,11,000	61,200	6,063.0
12	Jhargram	16,750	16,100	24,890	57,050	56,200	4,443.0
13	Kalimpong	21,150	20,900	19,000	68,050	35,200	4,370.5
14	Malda	26,100	23,200	26,000	87,100	97,700	7,151.0
15	Murshidabad	35,333	51,380	48,700	1,43,100	1,40,200	10,080.0
16	Nadia	62,070	39,740	37,100	1,49,050	1,39,700	5,831.0
17	North 24 Parganas	1,01,000	77,740	31,440	1,90,000	1,23,700	7,383.5
18	Basirhat HD	44,320	45,230	32,280	1,44,050	1,65,000	5,647.0
19	Paschim Bardhaman	37,850	35,100	17,780	1,21,000	1,21,900	2,257.0
20	Paschim Medinipur	32,450	45,300	41,090	1,56,050	1,42,700	7,435.0
21	Purba Bardhaman	58,650	51,700	27,100	1,36,550	1,53,700	9,943.0
22	Purba Medinipur	54,550	41,200	33,220	87,050	1,00,100	1,731.0
23	Nandigram HD	18,750	33,100	30,640	1,21,050	83,200	7,279.0
24	Purulia	50,450	34,600	52,700	1,48,550	1,21,700	7,421.0
25	Rampurhat HD	24,150	29,000	30,300	62,050	74,500	5,637.0
26	South 24 Parganas	57,450	33,600	33,400	1,07,250	1,10,400	2,141.0
27	Uttar Dinajpur	35,750	43,550	43,850	1,13,050	1,31,700	5,853.0
28	Bankura S MC&H	21,000	46,650	10,200	1,82,500	2,16,400	2,660.0
29	Coochbehar MC&H	13,800	14,900	14,600	53,500	83,500	3,442.0
30	NB MC&H	40,350	96,000	20,000	2,24,200	2,40,500	7,890.0
31	Diamond Harbour MC&H	13,300	24,200	10,100	1,47,500	1,50,000	3,898.0
32	Malda MC&H	18,800	71,100	13,100	1,88,500	2,27,500	5,968.0
33	Murshidabad MC&H	31,630	73,950	14,600	1,29,000	2,12,000	2,340.0
34	Bardhaman MC&H	23,900	34,100	17,500	1,89,500	2,27,500	3,448.0
35	Medinipur MC&H	56,300	72,700	34,100	2,53,000	2,00,000	11,598.0
36	Purulia MC&H	13,300	19,900	51,600	99,500	1,21,000	4,098.0
37	Rampurhat MC&H	21,400	25,900	17,600	40,000	77,500	10,048.0
38	Raiganj MC&H	14,100	11,900	13,100	56,500	87,000	2,190.0
39	JNM MC&H	17,400	21,000	24,000	45,000	59,500	2,972.0
40	Sagar Dutta MC&H	67,520	93,830	17,600	1,76,550	2,08,000	7,978.0
41	ID & BG Hospital	45,050	59,800	20,600	1,01,100	77,500	2,671.0
42	RG Kar MCH	40,850	66,500	15,800	3,01,050	3,40,200	7,207.0
43	NRS MCH	63,250	95,500	30,800	2,15,550	2,19,200	5,090.0
44	IPGMER & SSKMH	98,900	1,11,090	66,600	4,29,050	4,29,500	15,317.0
45	Medical College, Kolkata	1,66,450	1,50,000	20,800	3,26,050	4,29,500	9,262.0
46	CNMCH	52,350	48,300	23,150	1,33,500	1,01,500	3,672.0
47	Other Govt Dept/Institutions						
47	-	4,31,051	3,90,795	2,26,188	10,69,271	10,74,202	59,055.0
48	Stock in hand-In Transit	4,35,918	18,73,235	8,72,451	14,03,937	11,43,708	92,918.0

44,55,040 24,47,359

89,30,208

87,33,210 4,24,789.0

28,48,262

TOTAL

^{*}In addition to State supply, local procurement is also done.



WEST BENGAL COVID-19 HEALTH BULLETIN – 8th FEBRUARY 2021

IX

	VEST DENGAL COVID-13 HEALIH DOLL		LDITOAIT	
S. No.	Name of Testing Lab	Samples Tested	Method of Testing	Functional WEF
1	NICED	1,76,334	RT-PCR	Since Beginning
2	SSKM	2,63,780	RT-PCR	17-Mar
3	Medinipur MCH	1,51,318	RT-PCR	24-Mar
4	North Bengal MCH	3,00,234	RT-PCR	29-Mar
5	School of Tropical Medicine	2,07,476	RT-PCR	01-Apr
6	Apollo Hospital	44,919	RT-PCR	06-Apr
7	Tata Medical Centre	18,761	RT-PCR	06-Apr
8	Malda MCH	2,15,985	RT-PCR	08-Apr
9	Dr. Lal Pathlab	1,96,269	RT-PCR	17-Apr
10	Command Hospital	31,390	RT-PCR	17-Apr
11	CNCI	19,994	RT-PCR	22-Apr
12	RG Kar MCH	2,29,763	RT-PCR	24-Apr
13	SURAKSHA	1,14,752	RT-PCR	24-Apr
14	Murshidabad MCH	1,66,039	RT-PCR	26-Apr
15	Peerless	52,969	RT-PCR	30-Apr
16	Burdwan MCH	1,65,188	RT-PCR	06-May
17	MCH Kolkata	98,222	RT-PCR	08-May
18	NRS MCH	1,10,159	RT-PCR	12-May
19	Sanaka Hospitals	96,530	RT-PCR	12-May
20	Medica Hospital	1,06,234	RT-PCR	15-May
21	Bankura MCH	1,41,516	RT-PCR	22-May
22	Suri DH	1,23,161	RT-PCR	22-May
23	Coochbehar GMCH	1,41,673	RT-PCR	06-Jun
24	COMJNM Kalyani	1,54,932	RT-PCR	10-Jun
25	Desun Hospital	5,221	RT-PCR	17-Jun
26	RN Tagore Hospital	28,346	RT-PCR	24-Jun
27	Raigunj MCH	76,590	RT-PCR	26-Jun
28	Jagannath Gupta Institute of Medical Sciences	3,923	RT-PCR	06-Jul
29	ESI-Postgraduate Institute of Medical Science and Research	8,819	RT-PCR	16-Jul
30	Remedy Lifecare, Kolkata	10,100	RT-PCR	21-Jul
31	AMRI Dhakuria	38,937	RT-PCR	19-May
32	Rampurhat MCH	71,708	RT-PCR	19-May
33	CNMCH	58,542	RT-PCR	20-May
34	DH GMCH	1,25,390	RT-PCR	20-May
35	COMSDH	43,707	RT-PCR	27-May
36	Purulia Govt. MCH	80,261	RT-PCR	03-Jun
37	SRL Lab	94,330	RT-PCR	18-Jun
38	Probe diagnostics	26,639	RT-PCR	14-Aug
39	Pulse Diagnostics	41,891	RT-PCR	12-Sept
40	RB Diagnostic Kolkata	33,382	RT-PCR	20-Sept
41	Purba Medinipur DH	20,624	RT-PCR	24-Sept
42	B.P. Poddar Hospital & Medical Research Ltd	1,363	RT-PCR	27-Oct
43	Swastik Clinic & Seva Sadan Pvt. Ltd., Birbhum	190	RT-PCR	27-Oct
44	Repromed Diagnostic Ltd	9,342	RT-PCR	24-Sept
45	Gouri Devi Institute of Medical Sciences and Hospital	1,136	RT-PCR	7-Nov
46	IQ City Medical College Durgapur	1,895	RT-PCR	4-Dec
47	Imambara DH, Hooghly	4,157	RT-PCR	15-Dec
48	Saroj Gupta Cancer Center & Research Institute	723	RT-PCR	23-Dec
49	Lasco Medicare Pvt. Ltd. Howrah	191	RT-PCR	5-Jan
50	Icare Institute of Medical Sciences and Research	134	RT-PCR	25-Jan
51	AMRI Salt Lake	13,773	CBNAAT	01-May
52	CMRI	13,056	CBNAAT	13-May

Note: Average tests per **CBNAAT** and **TRUENAT** machines are **32 per day** and **16 per day** respectively



WEST BENGAL COVID-19 HEALTH BULLETIN – 8th FEBRUARY 2021

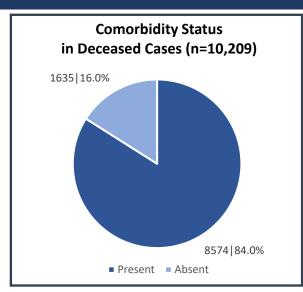
IX

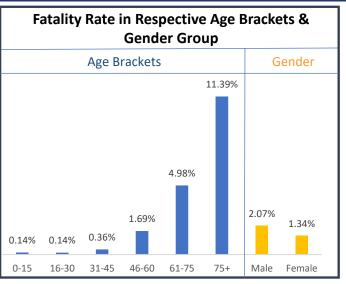
	VEST BENGAL COVID-13 HEALIH BOLL		TEDITOAIT	
S. No.	Name of Testing Lab	Samples Tested	Method of Testing	Functional WEF
53	Asansol DH	2,283	TRUENAT	19-May
54	Jhargram DH	2,360	TRUENAT	19-May
55	Falakata SSH	3,804	TRUENAT	20-May
56	Balurghat DH	2,528	TRUENAT	22-May
57	Serampore DH	1,167	TRUENAT	25-May
58	Uluberia SSH	1,756	TRUENAT	27-May
59	Jangipur SDH	1,685	TRUENAT	27-May
60	Egra SDH	526	TRUENAT	27-May
61	MR Bangur Hospital	415	TRUENAT	28-May
62	Chanchal SDH	557	TRUENAT	28-May
63	Biswa Bangla Krirangan COVID Hospital	82,487	TRUENAT	31-May
64	Woodlands	6,947	CBNAAT	11-Jun
65	Alipurduar DH	1,542	TRUENAT	16-Jun
66	Basirhat DH	331	TRUENAT	19-Jun
67	Anandaloke Sonoscan, Siliguri	5,129	TRUENAT	27-Jun
68	Gangarampur SDH	1,174	CBNAAT	16-Jul
69	Contai SDH	1,891	TRUENAT	20-Jul
70	ILS hospital	1,611	TRUENAT	25-Jul
71	Uttar Latabari DH	91	TRUENAT	04-Aug
72	Nandigram SSH/DH	790	TRUENAT	04-Aug
73 74	Panskura Hospital	426	TRUENAT	06-Aug
-	Chittaranjan Seva Sadan Hospital	1,691	TRUENAT	10-Aug
75	Dr. PK Saha Hospital, Coochbihar	3,327	TRUENAT	11-Aug
76 77	Salt Lake SDH Charnock Hospital	845	TRUENAT TRUENAT	13-Aug
78	Gabberia SGH	4,385 157	TRUENAT	14-Aug 15-Aug
79	Spandan Disgnostic Center	6,804	TRUENAT	16-Aug
80	Kakdwip SSH	249	TRUENAT	17-Aug
81	Mal SSH	151	TRUENAT	18-Aug
82	Howrah DH	161	TRUENAT	21-Aug
83	Sagardighi SSH	368	TRUENAT	2-Sept
84	Domkal SSH	164	TRUENAT	6-Sept
85	Udaynarayanpur SGH Howrah	50	TRUENAT	7- Sept
86	GD Hospital & Diabetes Institute, Howrah	998	CBNAAT	8-Sept
87	Nightingale Diagnostic & Medicare Centre	2,526	TRUENAT	12-Sept
88	Bhagirathi Neotia Woman * Child Care Centre	379	CBNAAT	16-Sept
89	Krishnanagar DTC	170	TRUENAT	29-Sept
90	Mission Hospital, Durgapur	6,632	TRUENAT	29-Sept
91	Medinova, Kolkata	2,430	TRUENAT	1-Oct
92	MSS Bansal Medical, Kolkata	4,673	TRUENAT	2-Oct
93	TLJ, SGH, Howrah	80	TRUENAT	2-Oct
94	Narayan Memorial Hospital, Kolkata	433	TRUENAT	2-Oct
95	Kalimpong DH	334	TRUENAT	6-Oct
96	Mirik BPHC, Darjeeling	136	TRUENAT	9-Oct
97	Barjore SSH, Bankura	214	TRUENAT	11-Oct
98	Darjeeling DH	210	TRUENAT	11-Oct
99	Metropolis Kolkata	14,738	TRUENAT	14-Oct
100	Laboratory Services, Healthworld Hospitals, Durgapur	1,424	TRUENAT	4-Dec
101	Neotia Getwel Healthcare Centre, Siliguri	100	CBNAAT	9-Jan
102	Arogya Niketan Nursing Home	71	TRUENAT	16-Jan
103	Ruby General Hospital	48	CBNAAT	20-Jan
104	Antigen Test done within the State	36,76,211	-	-
105	Samples Tested in Labs Outside the State	1,76,201	RT-PCR	-
	TOTAL	81,67,828		

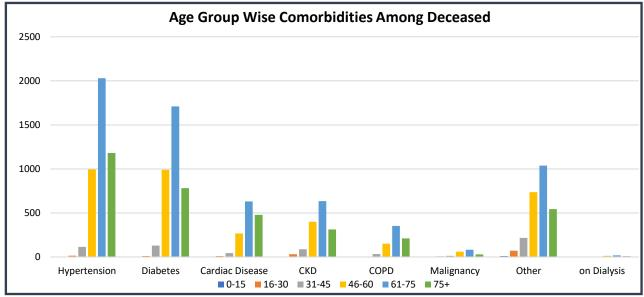
Note: Average tests per **CBNAAT** and **TRUENAT** machines are **32 per day** and **16 per day** respectively

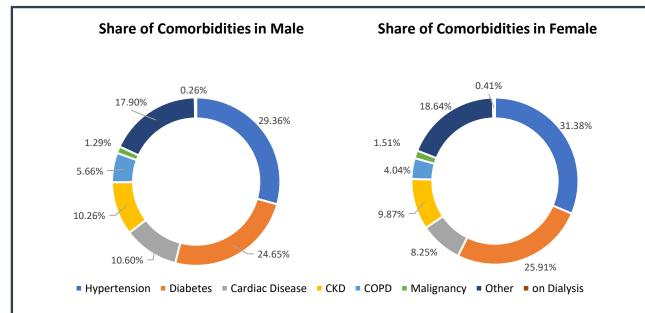


WEST BENGAL COVID-19 HEALTH BULLETIN – 8th FEBRUARY 2021











WEST BENGAL COVID-19 HEALTH BULLETIN – 8th FEBRUARY 2021

EQUIPMENT SUPPLY X

S. No	Equipment	Ordered by State Govt.	Received Yesterday	Total Received by State Govt.	Order Pending
1	PPEs	32.10 L	2,000	27.77 L	4.33 L
2	N95/FFP2 Masks	44.20 L	10,000	43.59 L	0.61 L
3	Regular Masks	123.84 L	20,000	93.50 L	30.34 L
4	Hand Sanitizers (In Ltrs.)	4.31 L	1,000	4.07 L	0.24 L
5	Gloves	85.00 L	20,000	84.20 L	0.80 L
6	Thermal Guns	20,000	NIL	20,000	NIL

XII

1. Dedicated COVID-19 Helpline: 1800 313 444 222

Direct Telemedicine Line : 033 23576001

3. Ambulance Service : **033 40902929**

4. COVID Telemedicine App "Covid Telemedicine WB" on Google Play Store

These services include allocation of beds in Govt. hospitals and Safe Homes

• Telemedicine for citizens at large and those in home isolation

Ambulance service includes guidance and provision of Govt. ambulance

5. Tele-Psychological counselling services have started since August 1st, 2020.

	General Queries				
1	A Total Queries addressed in last 24 hours		807		
1	В	Total Queries addressed till 7 th February	15,53,683		
		Telemedicine			
2	Α	Total consultations given in last 24 hours	301		
2 B Total consul		Total consultations given till 7 th February	5,75,852		
		Ambulance Services			
2	A Ambulances assigned in last 24 hours		47		
3	B Total calls received in last 24 hours		47		
	Tele-Psychological Counselling				
4	A Counselling given in last 24 hours		310		
4	В	Counselling given till 7 th February	2,84,208		

State Government Interventions:

- Weekly death rate is 2.19%. Both death rate and Infection rate are showing a downward trend.
- Status of availability of beds for COVID positive patients in government and private hospitals is available at Health & FW Department's website: www.wbhealth.gov.in
- Safe Homes: An initiative by the Government of West Bengal for care and treatment of asymptomatic/mild symptomatic COVID patients for whom home isolation is not possible /advisable
- As per State Government advisory Satellite Health Facilities are being developed by private hospitals in close vicinity of their hospitals as separate health facility for treatment of asymptomatic/mild symptomatic COVID patients. This intervention is expected to free beds in the hospitals for serious patients.

All the guidelines and orders relating to Covid-19 are posted on <u>www.wbhealth.gov.in</u>

You can follow us on :

Facebook at: https://www.facebook.com/wbdhfw/

Twitter at: https://twitter.com/wbdhfw