

Active COVID-19 Cases as on 7th January: 8,476

S. No	Subject	Number
1	Total COVID-19 Cases till 6th January	5,57,252
2	New COVID-19 Cases on 7 th January	921
3	Total COVID-19 Cases till 7 th January (1+2)	5,58,173
4	Total Discharged	5,39,816 (+1,295)
5	Total Deaths as on 7 th January*	9,881 (+18)
6	Active COVID-19 Cases as on 7 th January	8,476 (-392)
7	Discharge Rate (4/3)	96.71%

Note: All figures updated till 9AM, 7th January

#Daily increase/decrease with respect to previous day is shown as (+/-)

*Complete analysis can be referred from Section X, (Page no. 5)

S. No	Subject	Number
1	Samples Tested till 6 th January	73,00,154
2	Samples Tested on 7 th January	35,867
3	Total Number of Samples Tested till 7 th January (1+2)	73,36,021
4	Tests per Million population	81,511
5	% of Positive Cases out of Samples Tested	7.61%
6	Total Testing Laboratories*	99
7	Testing Laboratories added this week	1
8	Testing Laboratories pending approval	1

*Detailed breakup of these laboratories is given on **Page 4 and Page 5**

S. No	Subject	Number
1	Total Number of Hospitals dedicated for treating COVID-19	102
2	Total Number of Govt. Hospitals dedicated for treating COVID-19	45
3	Total Number of Pvt. Hospitals requisitioned for treating COVID-19	57
4	Total Number of earmarked COVID-19 Beds	13,588
5	% Occupancy in COVID Beds	9.08%
6	Total ICU/HDU Beds in the COVID Hospitals	2,523
7	Total Number of Ventilators in the COVID Hospitals	1,279

IV QUARANTINE DETAILS

	Home Quarantine						
	1	Total Home Quarantined People	12,47,103				
	2	Total number of people currently in Home Quarantine	75,092				
	3 Total number of people released from Home Quarantine 11,72						
	1	Total Number of Safe Homes	200				
Γ	2	Total Number of Beds in Safe Homes	11,507				
	3	Total Number of Patients in Safe Homes currently	74				

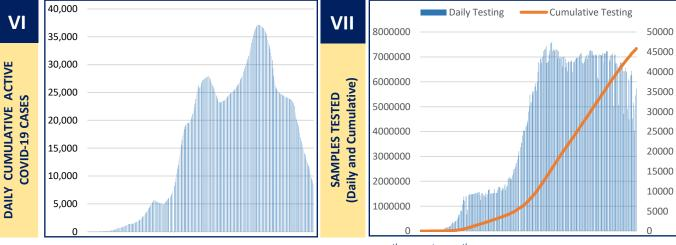
Π

INFRASTRUCTURE DETAILS



	1	2	3	4	5	6 = 3-4-5	7
V	S. No	District	Total Cases	Total Discharged	Total Deaths	Total Active Cases	Last Reported Case
	1	Alipurduar	7,657 ⁺²	7,533 ⁺²	85	39	6- Jan
	2	Coochbehar	11,728 ⁺⁹	11,500 ⁺¹⁵	72	156 ⁻⁶	6- Jan
	3	Darjeeling	17,983 ⁺²⁰	17,412 ⁺³⁴	200	371 ⁻¹⁴	6- Jan
	4	Kalimpong	2,181 ⁺⁴	2,122 ⁺³	24	35 ⁺¹	6- Jan
	5	Jalpaiguri	14,459 ⁺⁸	14,032 ⁺²²	156	271 ⁻¹⁴	6- Jan
	6	Uttar Dinajpur	6,488 ⁺³	6,297 ⁺¹⁰	72	119 ⁻⁷	6- Jan
DISTRICT SNAPSHOT#	7	Dakshin Dinajpur	8,108 ⁺¹	7,988 ⁺²	73	47 ⁻¹	6- Jan
	8	Malda	12,539 ⁺⁹	12,229 ⁺¹¹	113	197 ⁻²	6- Jan
	9	Murshidabad	12,054 ⁺²⁵	11,654 ⁺²⁴	147	253 ⁺¹	6- Jan
	10	Nadia	22,009 ⁺⁵³	21,197 ⁺⁴⁸	298	514 ⁺⁵	6- Jan
	11	Birbhum	9,749 ⁺²⁹	9,450 ⁺¹⁹	87	212 ⁺¹⁰	6- Jan
	12	Purulia	7,034 ⁺¹⁷	6,827 ⁺²⁸	47	160⁻¹¹	6- Jan
	13	Bankura	11,494 ⁺¹⁵	11,133 ⁺²³	91 ⁺¹	270 ⁻⁹	6- Jan
TRI	14	Jhargram	2,983 ⁺¹	2,939 ⁺²	22	22 ⁻¹	6- Jan
SIC	15	Paschim Medinipur	19,982 ⁺²⁷	19,369 ⁺³⁷	305	308 ⁻¹⁰	6- Jan
-	16	Purba Medinipur	20,291 ⁺²³	19,686 ⁺⁴⁹	275	330 ⁻²⁶	6- Jan
	17	Purba Bardhaman	12,400 ⁺¹⁵	12,134 ⁺¹⁵	97	169	6- Jan
	18	Paschim Bardhaman	15,714 ⁺³³	15,214 ⁺⁶⁰	158 ⁺¹	342 ⁻²⁸	6- Jan
	19	Howrah	34,906 ⁺⁴¹	33,438 ⁺⁹⁸	1,017 ⁺³	451 ⁻⁶⁰	6- Jan
	20	Hooghly	28,822 ⁺⁵¹	27,824 ⁺¹⁰⁵	470 ⁺³	528 ⁻⁵⁷	6- Jan
	21	North 24 Parganas	1,18,310 ⁺²²³	1,14,251 ⁺³¹¹	2,383 ⁺⁴	1,676 ⁻⁹²	6- Jan
	22	South 24 Parganas	36,350 ⁺⁷²	35,467 ⁺¹²	690	193 ⁺⁶⁰	6- Jan
	23	Kolkata	1,24,866 ⁺²⁴⁰	1,20,057 ⁺³⁶⁵	2,996 ⁺⁶	1,813 ⁻¹³¹	6- Jan
	24	Other State	66	63	3	0	6-June
		TOTAL	5,58,173 ⁺⁹²¹	5,39,816 ^{+1,295}	9,881 ⁺¹⁸	8,476 ⁻³⁹²	

#District Wise data is subject to verification and may change #Daily increase/decrease with respect to previous day is in superscript as +/- (Eg: +4)



17th March to 7th Jan

17th March to 7th Jan



Department of Health & Family Welfare Govt. of West Bengal

WEST BENGAL COVID-19 HEALTH BULLETIN – 7th JANUARY 2021

VIII S. N 1 2 3 4 5 6 7 8 9 10 11 12 13 14 15 16 17 13 14 15 16 17 18 19 20 21 20 21 22 23 24 25 26 27 28 29 30 31 32 24 25 26 27 28 29 30 31 32 31 32 32 33 34 34 34 35 36 37 37 38 37 38 39 30 31 32 31 32 33 31 32 33 34 34 35 36 37 37 38 39 30 31 32 30 31 32 31 32 32 33 34 35 36 37 37 38 39 30 31 32 30 31 32 30 31 32 31 31 32 32 30 31 31 32 33 31 32 32 33 31 32 32 33 31 32 32 33 31 32 33 31 32 33 31 32 32 33 31 32 33 31 32 34 35 35 36 37 37 37 37 37 37 37 37 37 37	Alipurduar Alipurduar Bankura Birbhum Bishnupur HD Coochbehar Coochbehar Dakshin Dinajpur Darjeeling Diamond Harbour HD Do Hooghly O Howrah	PPE 17,800 44,950 36,150 15,350 33,600 20,400 52,250 51,250 (1,970)	N95/FFP2 26,250 46,700 28,300 31,600 29,450 19,650 50,650	Reusable Mask 13,400 27,300 32,400 54,600 26,950	r Masks Disposable Mask 1,00,900 1,61,550 96,050 1,25,750 41,100	Gloves 74,200 1,04,200 49,700 1,17,200	Sanitizer (In Itr.) 5,092.0 7,448.0 6,171.0 6,061.0
1 2 3 4 5 6 7 8 9 10 11 12 13 14 15 16	Alipurduar Alipurduar Bankura Birbhum Bishnupur HD Coochbehar Coochbehar Dakshin Dinajpur Darjeeling Diamond Harbour HD Hooghly Howrah	17,800 44,950 36,150 15,350 33,600 20,400 52,250 51,250	26,250 46,700 28,300 31,600 29,450 19,650	Mask 13,400 27,300 32,400 54,600 26,950	Mask 1,00,900 1,61,550 96,050 1,25,750	74,200 1,04,200 49,700 1,17,200	5,092.0 7,448.0 6,171.0
2 3 4 5 6 7 8 9 10 11 12 13 14 15 16	2 Bankura Birbhum Bishnupur HD 5 Coochbehar 5 Dakshin Dinajpur 7 Darjeeling 8 Diamond Harbour HD 9 Hooghly 0 Howrah	44,950 36,150 15,350 33,600 20,400 52,250 51,250	46,700 28,300 31,600 29,450 19,650	27,300 32,400 54,600 26,950	1,61,550 96,050 1,25,750	1,04,200 49,700 1,17,200	7,448.0 6,171.0
3 4 5 6 7 8 9 10 11 12 13 14 15 16	Birbhum Bishnupur HD Coochbehar Dakshin Dinajpur Darjeeling Diamond Harbour HD Hooghly Howrah	36,150 15,350 33,600 20,400 52,250 51,250	28,300 31,600 29,450 19,650	32,400 54,600 26,950	96,050 1,25,750	49,700 1,17,200	6,171.0
4 5 6 7 8 9 10 11 12 13 14 15 16	 Bishnupur HD Coochbehar Dakshin Dinajpur Darjeeling Diamond Harbour HD Hooghly Howrah 	15,350 33,600 20,400 52,250 51,250	31,600 29,450 19,650	54,600 26,950	96,050 1,25,750	1,17,200	
5 6 7 8 9 10 11 12 13 14 15 16	 Coochbehar Dakshin Dinajpur Darjeeling Diamond Harbour HD Hooghly Howrah 	33,600 20,400 52,250 51,250	29,450 19,650	26,950			6,061.0
6 7 8 9 10 11 12 13 14 15 16	 Dakshin Dinajpur Darjeeling Diamond Harbour HD Hooghly Howrah 	20,400 52,250 51,250	19,650		41.100		
7 8 9 10 11 12 13 14 15 16	7 Darjeeling 3 Diamond Harbour HD 9 Hooghly 0 Howrah	52,250 51,250		21 500	,	7,200	4,354.0
8 9 10 11 12 13 14 15 16	B Diamond Harbour HD Hooghly O Howrah	51,250	50.650	21,500	1,21,600	83,700	4,921.0
9 10 11 12 13 14 15 16	Hooghly O Howrah		50,050	22,900	32,200	10,700	4,498.0
10 11 12 13 14 15 16	0 Howrah	C 4 0 7 0	32,300	28,000	1,07,550	1,11,500	4,284.0
11 12 13 14 15 16		64,870	51,250	47,000	1,74,200	1,59,100	11,041.0
12 13 14 15 16	1 Jalpaiguri	1,13,450	78,000	63,780	2,02,550	2,33,200	6,531.0
13 14 15 16		34,800	38,100	45,550	1,11,000	61,200	6,063.0
14 15 16	2 Jhargram	16,750	16,100	24,890	57,050	56,200	4,443.0
15 16	3 Kalimpong	21,150	20,900	19,000	68,050	35,200	4,370.5
16	4 Malda	26,100	23,200	26,000	87,100	97,700	7,151.0
17	5 Murshidabad	35,333	51,380	48,700	1,43,100	1,40,200	10,080.0
17 18 19	6 Nadia	62,070	39,740	37,100	1,49,050	1,39,700	5,831.0
18 19	7 North 24 Parganas	1,01,000	77,740	31,440	1,90,000	1,23,700	7,383.5
1 9	8 Basirhat HD	44,320	45,230	32,280	1,44,050	1,65,000	5,647.0
	9 Paschim Bardhaman	37,850	35,100	17,780	1,21,000	1,21,900	2,257.0
20	0 Paschim Medinipur	32,450	45,300	41,090	1,56,050	1,42,700	7,435.0
21	1 Purba Bardhaman	58,650	51,700	27,100	1,36,550	1,53,700	9,943.0
22	2 Purba Medinipur	54,550	41,200	33,220	87,050	1,00,100	1,731.0
23	3 Nandigram HD	18,750	33,100	30,640	1,21,050	83,200	7,279.0
24	4 Purulia	50,450	34,600	52,700	1,48,550	1,21,700	7,421.0
25	5 Rampurhat HD	24,150	29,000	30,300	62,050	74,500	5,637.0
26	6 South 24 Parganas	57,450	33,600	33,400	1,07,250	1,10,400	2,141.0
27	7 Uttar Dinajpur	35,750	43,550	43,850	1,13,050	1,31,700	5,853.0
28	8 Bankura S MC&H	21,000	46,650	10,200	1,82,500	2,16,400	2,660.0
29	9 Coochbehar MC&H	13,800	14,900	14,600	53,500	83,500	3,442.0
30	0 NB MC&H	40,350	96,000	20,000	2,24,200	2,40,500	7,890.0
E 31	1 Diamond Harbour MC&H	13,300	24,200	10,100	1,47,500	1,50,000	3,898.0
S 32	2 Malda MC&H	18,800	71,100	13,100	1,88,500	2,27,500	5,968.0
33	3 Murshidabad MC&H	31,630	73,950	14,600	1,29,000	2,12,000	2,340.0
34	4 Bardhaman MC&H	23,900	34,100	17,500	1,89,500	2,27,500	3,448.0
35	5 Medinipur MC&H	56,300	72,700	34,100	2,53,000	2,00,000	11,598.0
36	6 Purulia MC&H	13,300	19,900	51,600	99,500	1,21,000	4,098.0
37	7 Rampurhat MC&H	21,400	25,900	17,600	40,000	77,500	10,048.0
38	Ŭ ,	14,100	11,900	13,100	56,500	87,000	2,190.0
39	9 JNM MC&H	17,400	21,000	24,000	45,000	59,500	2,972.0
40	0 Sagar Dutta MC&H	67,520	93,830	17,600	1,76,550	2,08,000	7,978.0
41	1 ID & BG Hospital	45,050	59,800	20,600	1,01,100	77,500	2,671.0
42	2 RG Kar MCH	40,850	66,500	15,800	3,01,050	3,40,200	7,207.0
43	3 NRS MCH	63,250	95,500	30,800	2,15,550	2,19,200	5,090.0
44	4 IPGMER & SSKMH	98,900	1,11,090	66,600	4,29,050	4,29,500	15,317.0
45	5 Medical College, Kolkata	1,66,450	1,50,000	20,800	3,26,050	4,27,500	9,262.0
46	6 CNMCH	52,350	48,300	23,150	1,33,500	1,01,500	3,672.0
47					· · · · ·		
48	7 Other Govt Dept/Institutions	4,31,051	3,90,795	2,26,188	10,69,271	10,74,202	59,055.0
		4,31,051 3,71,918	3,90,795 15,23,235	2,26,188 8,72,451			

*In addition to State supply, local procurement is also done.



IX	S. No.	Name of Testing Lab	Samples Tested	Method of Testing	Functional WEF
	1	NICED	1,53,994	RT-PCR	Since Beginning
	2	SSKM	2,40,804	RT-PCR	17-Mar
	3	Medinipur MCH	1,44,546	RT-PCR	24-Mar
	4	North Bengal MCH	2,75,430	RT-PCR	29-Mar
	5	School of Tropical Medicine	1,90,139	RT-PCR	01-Apr
	6	Apollo Hospital	38,977	RT-PCR	06-Apr
	7	Tata Medical Centre	17,578	RT-PCR	06-Apr
	8	Malda MCH	1,93,476	RT-PCR	08-Apr
	9	Dr. Lal Pathlab	1,80,769	RT-PCR	17-Apr
	10	Command Hospital	27,947	RT-PCR	17-Apr
	11	CNCI	18,088	RT-PCR	22-Apr
	12	RG Kar MCH	2,03,670	RT-PCR	24-Apr
	13	SURAKSHA	1,07,156	RT-PCR	24-Apr
	14	Murshidabad MCH	1,43,558	RT-PCR	26-Apr
	15	Peerless	46,534	RT-PCR	30-Apr
	16	Burdwan MCH	1,47,529	RT-PCR	06-May
	17	MCH Kolkata	90,572	RT-PCR	08-May
	18	NRS MCH	95,904	RT-PCR	12-May
	19	Sanaka Hospitals	93,949	RT-PCR	, 12-May
	20	Medica Hospital	98,992	RT-PCR	15-May
	21	Bankura MCH	1,26,320	RT-PCR	22-May
S	22	Suri DH	1,10,353	RT-PCR	22-May
AB	23	Coochbehar GMCH	1,14,488	RT-PCR	06-Jun
5	24	COMJNM Kalyani	1,41,239	RT-PCR	10-Jun
E I	25	Desun Hospital	4,435	RT-PCR	17-Jun
DETAILS OF TESTING LABS	26	RN Tagore Hospital	23,546	RT-PCR	24-Jun
.F	27	Raigunj MCH	72,065	RT-PCR	26-Jun
S C	28	Jagannath Gupta Institute of Medical Sciences	3,598	RT-PCR	06-Jul
IAII	29	ESI-Postgraduate Institute of Medical Science and Research	7,645	RT-PCR	16-Jul
E	30	Remedy Lifecare, Kolkata	8,909	RT-PCR	21-Jul
	31	AMRI Dhakuria	34,619	RT-PCR	19-May
	32	Rampurhat MCH	61,473	RT-PCR	19-May
	33	CNMCH	46,146	RT-PCR	20-May
	34	DH GMCH	98,429	RT-PCR	20-May
	35	COMSDH	38,266	RT-PCR	27-May
	36	Purulia Govt. MCH	65,427	RT-PCR	03-Jun
	37	SRL Lab	77,505	RT-PCR	18-Jun
	38	Probe diagnostics	19,640	RT-PCR	14-Aug
	39	Pulse Diagnostics	32,685	RT-PCR	12-Sept
	40	RB Diagnostic Kolkata	25,932	RT-PCR	20-Sept
	41	Purba Medinipur DH	15,726	RT-PCR	24-Sept
	42	B.P. Poddar Hospital & Medical Research Ltd	931	RT-PCR	27-Oct
	43	Swastik Clinic & Seva Sadan Pvt. Ltd., Birbhum	161	RT-PCR	27-Oct
	44	Repromed Diagnostic Ltd	6,662	RT-PCR	24-Sept
	45	Gouri Devi Institute of Medical Sciences and Hospital	647	RT-PCR	7-Nov
	46	IQ City Medical College Durgapur	985	RT-PCR	4-Dec
	47	Imambara DH, Hooghly	918	RT-PCR	15-Dec
	48	Saroj Gupta Cancer Center & Research Institute	187	RT-PCR	23-Dec
	49	Lasco Medicare Pvt. Ltd. Howrah	45	RT-PCR	5-Jan
	50	AMRI Salt Lake	12,167	CBNAAT	01-May
	51	CMRI vergge tests per CRNAAT and TRUENAT machines are 32 per day and 16 per d	10,964	CBNAAT	13-May

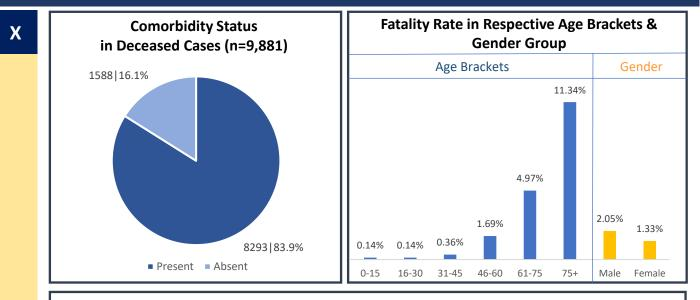
Note: Average tests per CBNAAT and TRUENAT machines are 32 per day and 16 per day respectively

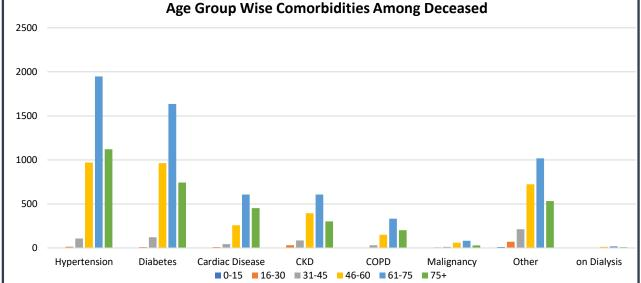


IX	S. No.	Name of Testing Lab	Samples Tested	Method of Testing	Functional WEF
	52	Asansol DH	2,220	TRUENAT	19-May
	53	Jhargram DH	2,341	TRUENAT	19-May
	54	Falakata SSH	3,800	TRUENAT	20-May
	55	Balurghat DH	2,189	TRUENAT	22-May
	56	Serampore DH	1,156	TRUENAT	25-May
	57	Uluberia SSH	1,705	TRUENAT	27-May
	58	Jangipur SDH	1,685	TRUENAT	27-May
	59	Egra SDH	524	TRUENAT	27-May
	60	MR Bangur Hospital	399	TRUENAT	28-May
	61	Chanchal SDH	557	TRUENAT	28-May
	62	Biswa Bangla Krirangan COVID Hospital	79,279	TRUENAT	31-May
	63	Woodlands	5,934	CBNAAT	, 11-Jun
	64	Alipurduar DH	1,542	TRUENAT	16-Jun
	65	Basirhat DH	330	TRUENAT	19-Jun
	66	Anandaloke Sonoscan, Siliguri	4,235	TRUENAT	27-Jun
	67	Gangarampur SDH	1,140	CBNAAT	16-Jul
	68	Contai SDH	1,891	TRUENAT	20-Jul
	69	ILS hospital	1,469	TRUENAT	25-Jul
	70	Uttar Latabari DH	89	TRUENAT	04-Aug
	71	Nandigram SSH/DH	790	TRUENAT	04-Aug
	72	Panskura Hospital	409	TRUENAT	06-Aug
10	73	Chittaranjan Seva Sadan Hospital	1,686	TRUENAT	10-Aug
ABS	74	Dr. PK Saha Hospital, Coochbihar	2,858	TRUENAT	11-Aug
- - -	75	Salt Lake SDH	773	TRUENAT	13-Aug
DETAILS OF TESTING LABS	76	Charnock Hospital	3,541	TRUENAT	14-Aug
EST	77	Gabberia SGH	150	TRUENAT	15-Aug
E -	78	Spandan Disgnostic Center	5,990	TRUENAT	16-Aug
0	79	Kakdwip SSH	218	TRUENAT	17-Aug
ALL:	80	Mal SSH	94	TRUENAT	18-Aug
E .	80	Howrah DH	149	TRUENAT	21-Aug
Δ	82		304	TRUENAT	21-Aug 2-Sept
	83	Sagardighi SSH Domkal SSH	164	TRUENAT	6-Sept
	83		45		
		Udaynarayanpur SGH Howrah			7- Sept
	85	GD Hospital & Diabetes Institute, Howrah	822	CBNAAT	8-Sept
	86	Nightingale Diagnostic & Medicare Centre	1,579		12-Sept
	87	Bhagirathi Neotia Woman * Child Care Centre	286	CBNAAT	16-Sept
	88	Krishnanagar DTC	148	TRUENAT	29-Sept
	89	Mission Hospital, Durgapur	5,177	TRUENAT	29-Sept
	90	Medinova, Kolkata	1,950	TRUENAT	1-Oct
	91	MSS Bansal Medical, Kolkata	3,511	TRUENAT	2-Oct
	92	TLJ, SGH, Howrah	30	TRUENAT	2-Oct
	93	Narayan Memorial Hospital, Kolkata	308	TRUENAT	2-Oct
	94	Kalimpong DH	325	TRUENAT	6-Oct
	95	Mirik BPHC, Darjeeling	136	TRUENAT	9-Oct
	96	Barjore SSH, Bankura	139	TRUENAT	11-Oct
	97	Darjeeling DH	141	TRUENAT	11-Oct
	98	Metropolis Kolkata	8,865	TRUENAT	14-Oct
	99	Laboratory Services, Healthworld Hospitals, Durgapur	778	TRUENAT	4-Dec
	100	Antigen Test done within the State	33,56,622	-	-
	101	Samples Tested in Labs Outside the State	1,53,823	RT-PCR	-
		TOTAL	73,36,021		

Note: Average tests per CBNAAT and TRUENAT machines are 32 per day and 16 per day respectively

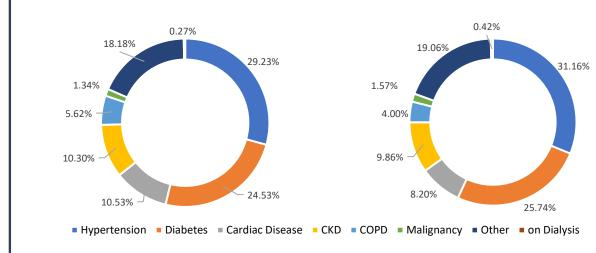






Share of Comorbidities in Male

Share of Comorbidities in Female





XI	S. No	Equipment	Ordered by State Govt.	Received Yesterday	Total Received by State Govt.	Order Pending
2	1	PPEs	32.10 L	2,000	27.13 L	4.97 L
SUPPL	2	N95/FFP2 Masks	41.20 L	20,000	40.09 L	1.11 L
	3	Regular Masks	123.84 L	30,000	86.60 L	37.24 L
PMENT	4	Hand Sanitizers (In Ltrs.)	3.81 L	1,000	3.75 L	0.06 L
	5	Gloves	85.00 L	20,000	77.00 L	8.00 L
EQU	6	Thermal Guns	20,000	NIL	20,000	NIL

XII

DEDICATED COVID-19 HELPLINE (24 X 7)

1. Dedicated COVID-19 Helpline : 1800 313 444 222

- 2. Direct Telemedicine Line : 033 23576001
- 3. Ambulance Service : 033 40902929
- 4. COVID Telemedicine App "Covid Telemedicine WB" on Google Play Store
- · These services include allocation of beds in Govt. hospitals and Safe Homes
- Telemedicine for citizens at large and those in home isolation
- Ambulance service includes guidance and provision of Govt. ambulance
- 5. Tele-Psychological counselling services have started since August 1st, 2020.

	General Queries					
1	Α	Total Queries addressed in last 24 hours	1,132			
1	В	Total Queries addressed till 6 th January	15,23,993			
	Telemedicine					
2	А	Total consultations given in last 24 hours	719			
2	В	Total consultations given till 6 th January	5,58,136			
		Ambulance Services				
3	Α	Ambulances assigned in last 24 hours	268			
5	В	Total calls received in last 24 hours	270			
	Tele-Psychological Counselling					
4	А	Counselling given in last 24 hours	1,045			
4	В	Counselling given till 6 th January	2,57,612			

State Government Interventions :

- Weekly death rate is 2.58% .Both death rate and Infection rate are showing a downward trend.
- Status of availability of beds for COVID positive patients in government and private hospitals is available at Health & FW Department's website: <u>www.wbhealth.gov.in</u>
- Safe Homes : An initiative by the Government of West Bengal for care and treatment of asymptomatic/mild symptomatic COVID patients for whom home isolation is not possible /advisable
- As per State Government advisory Satellite Health Facilities are being developed by private hospitals in close vicinity of their hospitals as separate health facility for treatment of asymptomatic/mild symptomatic COVID patients. This intervention is expected to free beds in the hospitals for serious patients.

All the guidelines and orders relating to Covid-19 are posted on <u>www.wbhealth.gov.in</u> You can follow us on :

Facebook at: <u>https://www.facebook.com/wbdhfw/</u> Twitter at: <u>https://twitter.com/wbdhfw</u>